THE SOUTH AUSTRALIAN FOTBALLER

THURSDAY, JUNE 22nd, 2023

Volume 11/11

REAL LOCAL FOOTY LIVES HERE THIS WEEK'S SOUTH AUSTRALIAN FOOTBALLER MAGAZINE IS PROUDLY BROUGHT TO YOU BY PRINT WRAP PACK

379 GAMES - DAMION YOUNG WILLUNGA GAMES RECORD HOLDER

GREAT SOUTHERN FOOTBALL LEAGUE

-PORTS

OPTUS

Business Centre

Adelaide South

NEW GAMES RECORD HOLDER AT WILLUNGA WITH THE FORMER CLUB RECORD HOLDER CHIRIS ROBERTS

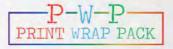
Soconexa



YOUR LOCAL TRUSTED BUSINESS ADVISORS

At **Optus Business Centre Adelaide South** we tailor the right solutions to support your business needs. As local business owners ourselves, we're committed to helping your business grow. We understand your business, offering professional advice, technology expertise and comprehensive whole of business solutions.





0

89 South Road Hindmarsh SA 5007 www.printwrappack.com

If it comes in a bottle or a can we can label it. Add a personal touch to celebrate a significant milestone or corporate event

VEN FOO

00

PREMIERS 202

CONTACT

0

Birthdays Weddings Anniversaries Career milestones Corporate events

0

1



D

F 🞯

@printwrappack

____ ⊲ _

Please call Print Wrap & Pack on 08 7078 6186 or email your artwork to sales@printwrappack.com

for more information



THE SOUTH AUSTRALIAN FOOTBALLER WORKS WITH THE FINEST JOURNALISTS AND WRITERS IN AUSTRALIA AND SOUTH AUSTRALIA EACH WEEK. WE ALSO HAVE THE BEST MEDIA TALENT, FILM MAKERS, VIDEOGRAPHERS AND PHOTOGRAPHERS IN THE STATE. IN 2023, WE HAVE SOME OF THE FINEST AND MOST KNOWLEDGEABLE PEOPLE IN AUSTRALIAN FOOTBALL BRINGING YOU OUR DIVERSE RANGE OF MEDIA PLATFORMS.



Aidan Oliver **Blake Flanagan** Carla Rooke **Chris Knapp Donald Andrews** Grace Smallacombe Jesse Miller Jordan McKenna Kate Vollebregt **Kristie McDonald Liam Sheedy Mike Teakle** Peter Woolford **Ross Brokensha** Samantha Field **Tyler Maund**

Annette Alvey Brad Bowman Catherine Salcedo Craig Smith Eliza Montgomery Jakob Matheson **Jo Franklin Juan Pablo** Kayla Hamilton **Lachy Evans Madison McCarthy Nick Cosmai Poppy Moyle-Read** Sabrina Scuteri Samuel Cannadine Wilson McShane

Austinn Lane Bradley Poole Chook Greer Dave Jordan Fraser Edginton Jamie Edwards Jo McPharlin Justin White Kira Aswegen Lochie Evans Madison Stanley Nicholas Smith Rod Hicks Sam Furler **Tania Nicholas** Zalia Page

MANAGING EDITOR Luke Hosie

Editor in Chief Samuel Cannadine

Office Manager and Accounts Website/Communications Lyka Ituralba

> **Graphic Design/Artists** Luke Hosie **April Basubas** Jo Elmar Roldan

Social Media Content and Marketing

Luke Hosie, Jo Elmar Roldan, Leslie Ituralba, Rejoice dela Pena Team of Students from the University

Photographers

Thanking the myriad of amateur photographers from around South Australia, plus our professional photographers: Ursula Montgomerie, Matthew Long, Bron Pahl, Grant Schwartzkopff, Kyran Cocks, Steve Walters, Hannah Howard, On-the-ball Media, Kate Carraill, **K8** Photographics, Simon Passehl

ALL LEGAL DISCLAIMERS ARE ON THE BACK COVER

& Vape

KITCHEN

Stralia Sports.Com Pty Ltd ACN 601 562 289	Managing Director			
www.safootballer.com.au	Luke Hosie Phone: 0404 846 412 Email: straliasports.com@adam.com.au			
AFRANTY NO TECHNOLOGIES (I)				



Inclusion Management 0451 090 970 We Shop 4-5, 61 Beach Rd Christies Beach SA 5169 ndis www.inclusion-management.com enquiries@indusion-management.com

Have an NDIS Plan and need assistance?

Inclusion Management is the disability service that puts you first and aims to create opportunity, promote independence and progression in a safe, non-discriminative environment.

Our direction is led by your choice, needs and goals by providing key disability services to those who seek support.

Support Coordination

A support coordinator will work with you to ensure a mix of supports are used to increase your capacity to maintain relationships, manage service delivery tasks, live more independently and be induded in your community.

Support Services

Support workers can assist you with social and community outings and inclusion, daily living assistance, shopping, cooking, cleaning and gardening,

 SLES (School Leaver Employment Support) SLES is designed to support you to become prepared for work. This means you are ready to enter the world of work. Being prepared gives you the best chance of success in finding, and keeping a job.



HOUSE PAINTING ADELAIDE INTEREST FREE PAINTER

House Painting Services With No Deposit & No Interest

Interioir/exterior painting Roof Restoration Epoxy Flooring Concrete Resurfacing Render and texture coating

Paint Now Pay later are your local house painting specialist. Our Adelaide painters work with families to transform homes with interest-free interior and exterior painting services. With Paint Now Pay Later, you can get the look you love now and pay later with no deposit, no interest instalments.

Want to get your house looking amazing? Call Paint Now Pay Later home improvement experts for a free quote.

CALL OUR ADELAIDE PAINTERS:

1300 150 725

Guaranteed Workmanship

We want you to love your home and our work, so we offer a 12-month workmanship warranty on all jobs we undertake.

paintnowpaylater.net.au

ATT COACHES Records and Statistics

	Coach	Games	Wins	Losses	Draws	Win %
1	Chris Scott	299	206	91	2	68.90%
2	John Longmire	296	182	112	2	61.50%
3	Ross Lyon	318	180	133	5	56.60%
4	Ken Hinkley	238	143	95	0	60.10%
5	Adam Simpson	216	117	98	1	54.20%
6	Brad Scott	224	114	110	0	50.90%
7	Luke Beveridge	197	112	85	0	56.90%
8	Brett Ratten	193	94	98	1	48.70%
9	Simon Goodwin	148	86	61	1	58.10%
10	Chris Fagan	149	82	67	0	55.00%
11	Michael Voss	144	59	83	2	41.00%
12	Justin Longmuir	74	37	36	1	50.00%
13	Stuart Dew	118	35	82	1	29.70%
14	Craig McRae	38	28	10	0	73.70%
15	Matthew Nicks	73	25	48	0	34.20%
16	Sam Mitchell	35	12	23	0	34.30%
17	Adam Kingsley	14	6	8	0	42.90%
18	Andrew McQualter	4	3	1	0	75.00%

THE SOUTH AUSTRALIAN FOTBALLER



YOUR LOCAL SOLAR CARE PROFESSIONALS

Richard Wilkinson 0411 444 400 richardw@ecokleensolar.com.au

Protect Your Solar Investment! Contact Your Experienced, Local Solar Care Professionals.

Regular visual inspections can identify:

- excess soiling, droppings and vegetation
- broken glass, micro cracks and snail trails
- burn marks, yellowing and delamination
- shading, corrosion and pest infestation
- loose wiring and component failure.



Broken Glass

Component Failure

ALFI at a Glance

AFL THIS WEEK'S GAMES - VENUES - LOCAL TIMES

Date THU 22 Jun 7:20 pm FRI 23 Jun 7:50 pm SAT 24 Jun 4:35 pm SAT 24 Jun 5:25 pm SUN 25 Jun 1:10 pm SUN 25 Jun 4:40 pm Competing teams Geelong v Melbourne St Kilda v Brisbane Sydney v West Coast Fremantle v Essendon Collingwood v Adelaide Gold Coast v Hawthorn Venue GMHBA Stadium Marvel Stadium SCG Optus Stadium MCG Heritage Bank Stadium

Get your FREE copy of the SA Footballer emailed to you each week

CLICK HERE TO SUBSCRIBE FOR FREE

odcast

	2023	AFL -	PREN	MERSI	HIP TA	BLE		2023	AFL - LEADING GO	ALKICKER	- i
	Team	Pts	Р	W	L	D	%	Rank	Player	Team	Goa
1	Power	48	14	12	2	0	119.26	1	Charlie Curnow	Blues	2
2	Magpies	44	13	11	2	0	135.07	2	Nick Larkey	Kangaroos	3
3	Demons	36	13	9	4	0	132.30	2	Jeremy Cameron	Cats	1
4	Lions	36	13	9	4	0	119.60	4	Tavlor Walker	Crows	10
5	Saints	32	13	8	5	0	113.06	5	Toby Greene	Giants	4
6	Bombers	32	13	8	5	0	110.60	6	Charlie Cameron	Lions	
7	Bulldogs	32	14	8	6	0	102.94				0
8	Crows	28	13	7	6	0	116.46	6	Tom Hawkins	Cats	2
9	Tigers	26	14	6	7	1	102.45	8	Oscar Allen	Eagles	1
10	Cats	24	13	6	7	0	113.62	9	Joe Daniher	Lions	2
11	Giants	24	14	6	8	0	97.00	9	Brody Mihocek		
12	Suns	24	13	6	7	0	94.69		•	Magpies	
13	Dockers	24	13	6	7	0	94.26	11	Ben King	Suns	1
14	Blues	22	14	5	8	1	98.06	12	Jeremy Finlayson	Power	4
15	Swans	20	13	5	8	0	98.29	13	Bayley Fritsch	Demons	3
16	Hawks	16	13	4	9	0	78.50	14	Aaron Naughton	Bulldogs	2
17	Kangaroos	8	14	2	12	0	69.63		Ŭ	Ŭ	
18	Eagles	4	13	1	12	0	51.42	15	Jack Higgins	Saints	2

2023 AFL 'MOST DISPOSALS PER GAME' LEADERS BOARD

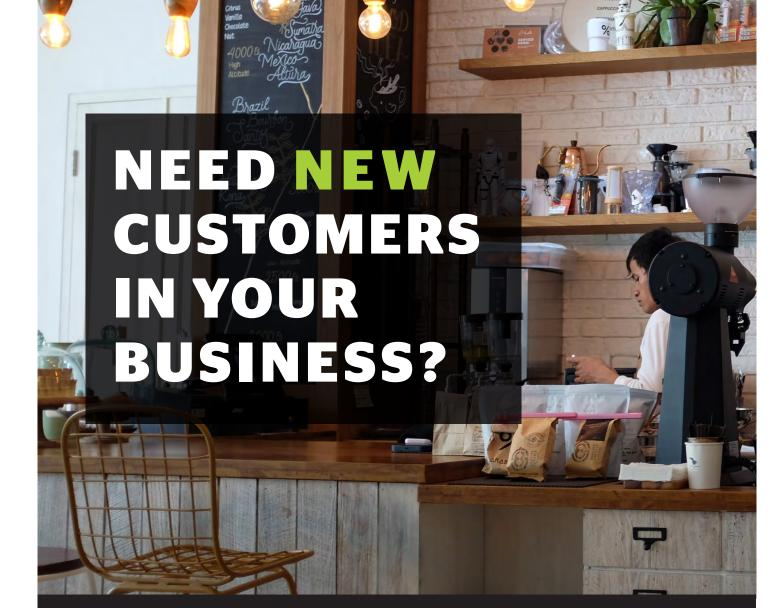
Rank	Player	Team	Games	Disposals for Last Game	Average
1	Darcy Parish	Bombers	8	37 v Port Adelaide, Round 8	33.50
2	Nick Daicos	Magpies	13	27 v Melbourne, Round 13	33.00
2	Clayton Oliver	Demons	10	30 v Port Adelaide, Round 10	33.00
4	Tim Taranto	Tigers	14	38 v St Kilda, Round 14	32.00
5	Tom Green	Giants	13	31 v Fremantle, Round 14	31.69
6	Caleb Serong	Dockers	13	32 v GWS, Round 14	30.46
7	Adam Treloar	Bulldogs	10	34 v North Melbourne, Round 14	30.10
8	Sam Walsh	Blues	10	29 v Gold Coast, Round 14	29.60
9	Joshua Kelly	Giants	10	33 v Fremantle, Round 14	29.10
10	Stephen Coniglio	Giants	14	31 v Fremantle, Round 14	28.71

START YOUR OWN PODCAST WITH Podcast City

Podcast City is a full podcast and video studio automation service that takes the stress out of podcasting, we can do it all for you.

.Audio/Video Podcasts - Multi-Camera Studio - Live-Streaming - Radio. .Planning - Producing - Recording - Editing - Distribution - Promoting.





Attracting new customers is one of the main reasons why businesses are choosing to join Bartercard each year. We open up a whole new market of buyers all around the country and assist businesses to save cash.

If you would like to know more about how Bartercard can assist your business, contact us today!

1300 227 837 bartercard.com.au



WWW.DANDRVAPE.COM.AU

- 1

<mark>2023</mark> Season games

Desc	Date	Opponent	Venue
Round 1	Sun 19 Mar 1:10pm	Giants	Giants Stadium
Round 2	Sat 25 Mar 4:05pm	Tigers	Adelaide Oval
Round 3	Sat 1 Apr 7:00pm	Power	Adelaide Oval
Round 4	Sat 8 Apr 1:15pm	Dockers	Adelaide Oval
Round 5	Thu 13 Apr 7:10pm	Blues	Adelaide Oval
Round 6	Sun 23 Apr 1:10pm	Hawks	UTAS Stadium
Round 7	Sun 30 Apr 4:10pm	Magpies	Adelaide Oval
Round 8	Sat 6 May 2:10pm	Cats	GMHBA Stadium
Round 9	Sun 14 May 12:40pm	Saints	Adelaide Oval
Round 10	Sat 20 May 2:10pm	Bulldogs	Mars Stadium
Round 11	Sun 28 May 4:10pm	Lions	Adelaide Oval
Round 12	Sat 3 Jun 7:00pm	Suns	TIO Stadium
Round 13	Sat 10 Jun 4:05pm	Eagles	Adelaide Oval
Round 15	Sun 25 Jun 1:10pm	Magpies	MCG
Round 16	Sat 1 Jul 1:15pm	Kangaroos	Adelaide Oval
Round 17	Sun 9 Jul 3:20pm	Bombers	Marvel Stadium
Round 18	Sat 15 Jul 7:10pm	Giants	Adelaide Oval
Round 19	Sun 23 Jul 3:20pm	Demons	MCG
Round 20	Sat 29 Jul 7:10pm	Power	Adelaide Oval
Round 21	Sat 5 Aug 1:40pm	Suns	Adelaide Oval
Round 22	Sat 12 Aug 4:35pm	Lions	Gabba
Round 23	Sat 19 Aug 7:10pm	Swans	Adelaide Oval
Round 24	Fri 25 Aug 12:00pm	Eagles	Optus Stadium

THE SOUTH AUSTRALIAN FOTBALLER

IS SMOKING HOLDING YOU BACK FROM YOUR FULL POTENTIAL COME SEE US AT ONE OF OUR TWO LOCATIONS ASCOTT PARK OR LONSDALE FEEL FREE TO CALL US ON 1300 174 638 TO RECEIVE 10% OFF YOUR ORDER USE ONLINE DISCOUNT CODE #SAFOOTBALLER

<mark>2023</mark> Season games

Rank	Name	Games	Average
1	Rory Laird	13	28.15
2	Jordan Dawson	13	27.62
3	Brodie Smith	12	20.67
4	Rory Sloane	13	19.62
5	Ben Keays	13	18.62
6	Wayne Milera	12	18.50
6	Josh Worrell	2	18.50
8	Chayce Jones	11	18.36
9	Lachlan Sholl	12	18.00
10	Josh Rachele	13	16.69
11	Mitchell Hinge	12	16.67
12	Jake Soligo	13	16.31
13	Izak Rankine	13	16.00
14	Lachlan Murphy	12	15.67
15	Tom Doedee	11	15.00
16	Reilly O'Brien	13	13.62
17	Luke Pedlar	12	12.08
18	Matt Crouch	1	12.00
18	Taylor Walker	12	12.00
20	Darcy Fogarty	11	11.55
21	Ned McHenry	7	11.43
22	Riley Thilthorpe	11	11.09
23	Max Michalanney	13	10.38
24	Patrick Parnell	4	10.25
25	Nick Murray	12	10.08
26	Sam Berry	4	10.00

THE SOUTH AUSTRALIAN FOTBALLER

Caring SA Get Better Life!

Ц

ndis

REGISTERED NDIS PROVIDER

Contact Us

0450 041 420
 caringsa@outlook.com
 www.caringsa.com.au

Specialist Disability Accomodation

T

LI.

1

- Group/Centre Activities
- Participate community
- Household Tasks
- Development Life Skills
- Daily Task/Shared Living
- Assist–Travel/Transport
- Assist–Personal Activities
- Accommodation/Tenancy

We'd Love To hear From You



JIM'S FENCING IS A TRUSTED NAME THAT CAN HELP WITH ALL OF YOUR FENCING NEEDS

Jim Sencing

131 546

SERVICES OFFERED:

- Fencing Repairs
- Pool Safety Inspections
- Noise Reduction Fencing
- Gate Installations
- Feature Fencing

- Boundary Fencing
- Housing Estate Fencing
- Insurance Fencing Services
- Pool Fencing
- Plus more

We are also looking for franchisees and provide full training to get you started in you're own business

🔇 131 546 🌐 https://jimsfencing.com.au/

	20	22	
	SEASON	GAM	I E S
Desc	Date	Opponent	Venue
Round 1	Sat 18 Mar 4:05pm	Lions	Adelaid
Round 2	Sat 25 Mar 1:45pm	Magpies	MCG
Round 3	Sat 1 Apr 7:00pm	Crows	Adelaid
Round 4	Sat 8 Apr 7:30pm	Swans	SCG
Round 5	Sat 15 Apr 7:20pm	Bulldogs	Adelaid
Round 6	Sat 22 Apr 1:15pm	Eagles	Adelaio
Round 7	Fri 28 Apr 7:50pm	Saints	Marvel
Round 8	Sun 7 May 12:40pm	Bombers	Adelaid
Round 9	Sat 13 May 2:10pm	Kangaroos	Blunds
Round 10	Fri 19 May 7:20pm	Demons	Adelai
Round 11	Sun 28 May 1:10pm	Tigers	MCG
Round 12	Sat 3 Jun 1:15pm	Hawks	Adelai
Round 13	Fri 9 Jun 7:50pm	Bulldogs	Marve
Round 14	Thu 15 Jun 7:10pm	Cats	Adelai
Round 16	Sat 1 Jul 7:25pm	Bombers	MCG
Round 17	Sat 8 Jul 7:10pm	Suns	Adelai
Round 18	Sat 15 Jul 4:35pm	Blues	Marve
Round 19	Sat 22 Jul 7:10pm	Magpies	Adelai
Round 20	Sat 29 Jul 7:10pm	Crows	Adelai
Round 21	Sat 5 Aug 7:25pm	Cats	GMHB
Round 22	Sun 13 Aug 4:10pm	Giants	Adelai
Round 23	Sun 20 Aug 2:40pm	Dockers	Optus
Round 24	Fri 25 Aug 12:00pm	Tigers	Adela
	OOUTU	AUOTI	
	SOUTH /		\mathbf{A}

delaide Oval CG delaide Oval CG delaide Oval delaide Oval arvel Stadium delaide Oval lundstone Arena delaide Oval CG delaide Oval arvel Stadium delaide Oval CG delaide Oval arvel Stadium delaide Oval delaide Oval **MHBA Stadium** delaide Oval ptus Stadium delaide Oval

Δ FOOTBALL

arpet & pholstery Cleaning

Superior

Mention this ad for! 10% off



Carpet Cleaning

Rug Cleaning

Upholstery Cleaning

Mattress Cleaning

0475 555 470

The Natural Way to Cleaner Carpets

- Pet Urine Odour Removal Commercial Cleaning
- Protection & Sanitisation
- Specialty Stain Removal • Tile & Grout Cleaning

facebook Google *****

chemdrylocals.com.au Independently owned & operated

Leather Furniture Cleaning

<mark>2023</mark> Season games

Rank	Name	Games	Average
1	Zak Butters	14	27.21
2	Connor Rozee	14	25.21
3	Oliver Wines	14	23.36
4	Dan Houston	14	22.07
5	Jason Horne-Francis	14	18.29
6	Travis Boak	11	17.27
7	Willem Drew	14	16.64
8	Dylan Williams	11	16.45
9	Kane Farrell	12	15.42
10	Miles Bergman	14	14.43
10	Sam Powell-Pepper	14	14.43
12	Xavier Duursma	7	14.29
13	Ryan Burton	11	13.91
14	Darcy Byrne-Jones	13	13.85
15	Jeremy Finlayson	12	13.75
16	Mitch Georgiades	2	13.50
17	Quinton Narkle	1	13.00
18	Riley Bonner	9	12.33
19	Charlie Dixon	9	11.89
20	Aliir Aliir	14	11.86
21	Scott Lycett	10	11.50
22	Lachlan Jones	6	11.17
23	Trent McKenzie	12	10.83
24	Willie Rioli	11	10.27
25	Brynn Teakle	4	10.25
26	Jed McEntee	11	9.36

THE SOUTH AUSTRALIAN FOTBALLER



uthCoast / City / NorthEast

RESIDENTIAL SALES
 PROPERTY MANAGEMENT
 COMMERCIAL PROPERTY
HOLIDAY HOME MANAGEMENT

ENJOY A Fresh he ON REAL ESTAT

11

T

1

from a family owned business with the same trusted professionals operating across our three offices

CITY

08 7521 9600

ADELAIDE

207 FROME STREET,

SOUTHCOAST

08 8556 6001 161 ESPLANADE, ALDINGA BEACH NORTHEAST


08 7521 9600 1/504 GRAND JUNCTION RD, NORTHFIELD

GETTING YOUR CLUB SOME



Attention!

The Banner Crew is your professional one-stop shop for all large format portable signage, promotional products and branded clothing to assist your club's brand seeing growing exposure. BANNERS - DISPLAYS - SIGNS - CLOTHING - PROMO - DESIGN







Custom Table Covers



Stubby Holders



Pens

MALLALA PLAYGROUP



CITEN NIILD

Pull Up Banners

BANNER **B**CREW.



Mesh and Vinyl Banners



Drink Bottles



Keyrings



End now in Nexdol Bad Recention to 2020 A Frames

Call us: (08) 8240 0242 Drop in: 318-326 St Vincent St, Port Adelaide SA 5015 Quote or order: thecrew@thebannercrew.com.au info: www.thebannercrew.com.au



ADELAIDE CROWS IN 2023

ALL THE STATISTICS FOR EVERY CROWS PLAYER ON THE LIST IN 2023

No	Player Name	Games	Age	DOB	Height	Weight	Position
1	Jones, Chayce	69	23yr 5mth	14 Jan 2000	180cm	82kg	Defender, Midfield
2	Keays, Ben	103	26yr 3mth	23 Feb 1997	186cm	89kg	Midfield, Forward
3	Berry, Sam	39	21yr 4mth	12 Feb 2002	182cm	86kg	Midfield
4	Murphy, Lachlan	88	24yr 6mth	4 Dec 1998	175cm	81kg	Forward
5	Crouch, Matt	137	28yr 2mth	21 Apr 1995	182cm	80kg	Midfield
6	Hately, Jackson	27	22yr 8mth	21 Oct 2000	191cm	85kg	Midfield
7	Thilthorpe, Riley	36	20yr 11mth	7 Jul 2002	202cm	105kg	Forward
8	Rachele, Josh	26	20yr 2mth	11 Apr 2003	180cm	80kg	Midfield, Forward
9	Sloane, Rory	246	33yr 3mth	17 Mar 1990	183cm	82kg	Midfield
10	Pedlar, Luke	17	21yr 1mth	17 May 2002	184cm	84kg	Forward
11	Seedsman, Paul <i>R</i>	132	31yr 5mth	22 Jan 1992	190cm	84kg	Midfield
12	Dawson, Jordan	99	26yr 2mth	9 Apr 1997	192cm	86kg	Defender, Midfield
13	Walker, Taylor	250	33yr 1mth	25 Apr 1990	194cm	102kg	Forward
14	Soligo, Jake	29	20yr 4mth	25 Jan 2003	180cm	77kg	Midfield, Forward
15	Cook, Brayden	11	20yr 11mth	18 Jul 2002	190cm	87kg	Midfield
16	Michalanney, Max	13	19yr 3mth	26 Feb 2004	190cm	78kg	Defender
17	Hamill, Will	38	22yr 7mth	17 Nov 2000	185cm	81kg	Defender
19	Taylor, Zac	0	20yr 4mth	31 Jan 2003	182cm	79kg	Midfield
20	Hinge, Mitchell	33	24yr 11mth	26 Jun 1998	189cm	91kg	Defender, Midfield
21	Brown, Tyler <i>R</i>	28	23yr 6mth	9 Dec 1999	192cm	84kg	Midfield, Forward
22	Rankine, Izak	61	23yr 1mth	23 Apr 2000	181cm	81kg	Forward
23	McAdam, Shane	44	28yr	28 May 1995	183cm	82kg	Forward
24	Worrell, Josh	7	22yr 2mth	11 Apr 2001	194cm	88kg	Defender
25	McHenry, Ned	56	22yr 11mth	13 Jul 2000	178cm	74kg	Forward
26	Schoenberg, Harry	50	22yr 4mth	21 Feb 2001	183cm	83kg	Midfield
27	Nankervis, Luke	0	20yr	25 May 2003	191cm	77kg	Midfield, Forward
28	Murray, Nick R	41	22yr 6mth	18 Dec 2000	194cm	98kg	Defender
29	Laird, Rory	215	29yr 5mth	29 Dec 1993	178cm	78kg	Midfield
30	Milera, Wayne	86	25yr 9mth	14 Sep 1997	184cm	86kg	Defender, Forward
31	Dowling, Billy	0	18yr 11mth	1 Jul 2004	187cm	80kg	Midfield
32	Fogarty, Darcy	69	23yr 8mth	25 Sep 1999	194cm	99kg	Forward
33	Smith, Brodie	237	31yr 5mth	14 Jan 1992	189cm	88kg	Defender
34	Himmelberg, Elliott	41	25yr	4 Jun 1998	200cm	99kg	Forward
35	Borlase, James R	0	20yr 11mth	18 Jul 2002	192cm	100kg	Defender
36	McPherson, Andrew <i>R</i>	28	24yr	20 Jun 1999	187cm	86kg	Defender
37	Parnell, Patrick <i>R</i>	15	21yr 3mth	4 Mar 2002	177cm	71kg	Defender
38	Sholl, Lachlan	50	23yr 3mth	7 Mar 2000	186cm	82kg	Midfield
39	Doedee, Tom	82	26yr 3mth	1 Mar 1997	187cm	90kg	Defender
40	Bond, Hugh	0	18yr 8mth	25 Sep 2004	185cm	81kg	Midfield
41	Butts, Jordon	55	23yr 5mth	31 Dec 1999	198cm	97kg	Defender
42	Newchurch, Tariek <i>R</i>	0	20yr 11mth	21 Jul 2002	182cm	79kg	Forward
43	O'Brien, Reilly	90	27yr 10mth	20 Aug 1995	203cm	105kg	Ruck
44	Gollant, Lachlan	11	21yr 9mth	12 Sep 2001	192cm	85kg	Forward
45	Strachan, Kieran	5	27yr 8mth	5 Oct 1995	204cm	103kg	Ruck
48	Keane, Mark <i>R</i>	5	23yr 3mth	17 Mar 2000	194cm	96kg	Defender



AFL Adelaide Crows v Collingwood MCG, VIC - 12:40PM (Sunday)

Magpies to clip Crows wings.

Adelaide will for the first time in season 2023. Make their way to the MCG. Incredibly, they are the only side in the competition not to have played at either the MCG or Marvel Stadium. Round 15 has the Crows meeting the second placed Magpies, who are coming off a four-point loss back on the Kings Birthday Monday against Melbourne.

The Crows entered the bye with an amazing performance against the struggling Eagles. Despite the boys from the West being down on personnel, the Crows still had a job to do, and what a performance it was.

We all knew the milestone the Crows were celebrating, as we lead into the game. Former Skipper Taylor Walker reached a magnificent achievement of 250 games. Who would have imagined two hours later that Walker would kick a career best 10 goals, and see him at that point, equal leader in the Coleman Medal race.

It was an amazing performance, and the Crows members and supporters who were there on the night, will remember the event forever. The victory also ensures the Crows are positioned inside the top 8 with one round of bye's remaining. Whilst I am sure the players and staff would have celebrated the win with plenty of fanfare, it is now time to focus on the second half of the season.

Anyone who follows the Crows closely will admire their improvement across the first half of the season. Expectations are being reset after each match, and I feel that the Crows have the ability and hunger, to play finals come September.

No doubt the Culture Matthew Nicks and Tim Silvers have created, and following through off field also, with contract re signings over the bye round for both Chayse Jones and Jake Soligo. Soligoin particular is important as he is a Victorian boy, and has signed long term, which shows the faith he has in the direction the club is heading in. Reports are that Josh Rachelle is close to extending again which is exciting.

Sunday's game will be the second time the Crows have met the Magpies this season. The result back in round Seven saw the Magpies win the match by a solitary behind, despite the dominance of the Crows. Poor goal kicking was Adelaide's problem that night.

I am certain Matthew Nicks and the coaching staff would have reviewed the Kings Birthday clash and have an understanding of how Melbourne defended the ball in their back half, to limit Collingwood's scoring opportunities. A solid defence is how you beat the Magpies. Adelaide's midfield will need to defend the ball through the corridor to allow the back six to block space and create additional numbers to stop the forward line supply. This promises to be a great game, however Collingwood's talent and experience at the MCG, should see them claim the four points.

Highlight of the week:

Two words: Taylor Walker. He becomes the fourth Crow in history to kick ten goals or more in a match. He joins Scott Hodges, Tony Modra(twice) and Tom Lynch. No player in my lifetime will get close to Walker's total goals kicked of 564 for the Adelaide Football Club. Next closest on the list is Rory Sloan with 134. Walker's ability to kick both sides of his body is what makes him a wonderful shot for goal. Let's hope he can follow in the footsteps of Jones and Soligo and play on for at least another 12 months with a contract extension presented to him shortly. MY TIP – Collingwood–7-23 Points.





2023 Round 14 LEADERS

Dispo	osals
T. Taranto	38
D. Martin	35
A. Treloar	34
J. Kelly	33
B. Crouch	33

Kic	ks
D. Martin	22
T. Taranto	21
J. Sinclair	21
S. Docherty	20
D. Houston	19

Marks

12

11

10

10

10

A. Aliir

B. McKay

T. English

H. Himmelberg

E. Hipwood

На	ndballs
T. Green	23
L. Neale	21
A. Treloar	19
P. Cripps	18
0. Wines	18

Goals	S	
C. Weightman	6	
J. Riccardi	5	
T. Greene	4	
J. Finlayson	4	
M. Bontempelli	3	

Clearances					
L. Parker	10				
L. Neale	10				
M. Kennedy	9				
W. Ashcroft	9				
M. Bontempelli	8				

Tackles				
M. Bontempelli	11			
L. Parker	11			
J. Rowbottom	11			
T. Taranto	10			
T. Liberatore	9			

Contested	Possessions
T. Green	19

Contested Marks				
T. Marshall	3			
B. McKay	3			
N. Balta	3			
T. De Koning	3			
E. Hipwood	3			

DG



T. Taranto

C. Serong

B. Crouch

M. Bontempelli

Come to Visit Us! MON & TUE: 4PM to 8:30PM WED to SUN: 11:30AM to 8:30PM

BARRY'S BURGE

18

18

17

17

(08) 7226 3241

Email us at barrylovesburgers@gmail.com or
 Find us at 1/13 Semaphore Road, Semaphore

2023 Round 14 LEVE

Goal Assists				
J. U-Hagan	4			
M. Kennedy	3			
C. Rozee	3			
S. Walsh	3			
P. Curtis	3			

Marks Inside 50

7

6

5

5

5

710

J. Riccardi

T. Marshall

J. Finlayson

E. Hipwood

Char

C. Weightman

Inside 50s					
D. Martin	8				
F. Callaghan	8				
C. Zurhaar	8				
C. Serong	7				
S. Coniglio	7				

One Percenters

T. Young

S. Collins

D. Howard

C. Sharman

C. Weightman

Rebound 50s			
B. Cox	11		
S. Docherty	8		
J. Short	8		
D. Williams	8		
N. Blakey	8		

Clangers				
T. Taranto	11			
N. W-Milera	10			
M. Holmes	10			
J. Rowbottom	8			
J. Gresham	8			

Interc	epts
C. Ballard	12
N. Vlastuin	11
B. Kemp	11
B. McKay	11
N. Blakey	11



11

14

14

11

11

J. SHULL	715
Z. Bailey	695
F. Callaghan	655
D. Williams	614
Z. Guthrie	612

Metres Gained



free in-home consultation

▶ 0428 000 990
♦ kitchenscene.com.au



isports. COACHING 51% 55% TECHNOLOGY 58% Our software help guide the continual growth All Q1of athletes and teams Duration nd iSports was a integral part of our 2021 QAFL Premiership allowing coaches and players access to 3:26 match statistics, player statistics and video reviews. Matt Littlechild - Broadbeach Cats Football Manager 0:01 74 iSports statistics and coaching software played an integral part in our 2021 AFLW Premiership success. The statistics that we could easily link to game vision helped us with the development of our players. Breeanna Brock - Brisbane Lions AFLW CEO iSports products helped us grow the groups football knowledge via the coding they provided and also our High-Performance staff's ability to manage players through their software which included monitoring wellness. Nick Malceski - Labrador Tigers Coach **VIDEO ANALYSER** Our PRODUCTS AFL ROTATIONS - STATE & PRO TEAM AFL ROTATIONS - COMMUNITY **REMOTE ANALYST SERVICE** ATHLETE MANAGEMENT/WELLNESS FOR MORE INFO : 0412427800

OR VISIT US : WWW.ISPORTS.NET.AU

PORT ADELAIDE IN 2023

ALL THE STATISTICS FOR EVERY CROWS PLAYER ON THE LIST IN 2023



No	Player Name	Games	Age	DOB	Height	Weight	Position
1	Jonas, Thomas	211	32yr 5mth	9 Jan 1991	188cm	90kg	Defender
2	Powell-Pepper, Sam	128	25yr 5mth	8 Jan 1998	187cm	96kg	Forward
3	Burton, Ryan	128	26yr 4mth	31 Jan 1997	191cm	90kg	Defender
4	Marshall, Todd	87	24yr 8mth	8 Oct 1998	198cm	92kg	Forward
5	Houston, Dan	135	26yr 1mth	12 May 1997	186cm	88kg	Defender
6	Farrell, Kane	61	24yr 3mth	17 Mar 1999	182cm	78kg	Defender, Midfield
7	Duursma, Xavier	64	22yr 11mth	7 Jul 2000	186cm	81kg	Midfield
8	Sinn, Josh	4	20yr 5mth	7 January 2003	187cm	78kg	Midfield, Forward
9	Butters, Zak	82	22yr 9mth	8 Sep 2000	181cm	78kg	Midfield, Forward
10	Boak, Travis	338	34yr 10mth	1 Aug 1988	183cm	85kg	Midfield
11	Finlayson, Jeremy	98	27yr 4mth	9 Feb 1996	197cm	94kg	Forward, Ruck
12	McKenzie, Trent	158	31 yr 2mth	3 Apr 1992	191cm	90kg	Defender
13	Fantasia, Orazio	99	27yr 9mth	14 Sep 1995	180cm	75kg	Forward
14	Bergman, Miles	47	21 yr 8mth	18 Oct 2001	189cm	84kg	Defender, Midfield
15	Rioli, Willie	62	28yr	4 Jun 1995	175cm	78kg	Midfield, Forward
16	Wines, Oliver	217	28yr 8mth	7 Oct 1994	187cm	98kg	Midfield
17	Clurey, Tom	124	29yr 2mth	23 Mar 1994	193cm	95kg	Defender
18	Horne-Francis, Jason	31	20yr	21 Jun 2003	185cm	81kg	Midfield, Forward
19	Georgiades, Mitch	49	21 yr 8mth	28 Sep 2001	192cm	88kg	Forward
20	Rozee, Connor	95	23yr 5mth	22 Jan 2000	185cm	80kg	Midfield, Forward
21	Aliir, Aliir	121	28yr 9mth	5 Sep 1994	194cm	96kg	Defender
22	Dixon, Charlie	198	32yr 8mth	23 Sep 1990	200cm	107kg	Forward
23	Williams, Dylan <i>R</i>	12	21yr 11mth	1 Jul 2001	186cm	82kg	Defender, Forward
24	Pasini, Jake R	0	22yr 4mth	6 Feb 2001	192cm	86kg	Defender
25	Hayes, Sam	7	24yr	9 Jun 1999	205cm	102kg	Ruck
26	Bonner, Riley	91	26yr 3mth	7 Mar 1997	190cm	85kg	Defender, Midfield
27	Teakle, Brynn <i>R</i>	6	23yr 8mth	16 Oct 1999	204cm	96kg	Ruck
28	Drew, Willem	70	24yr 8mth	1 Oct 1998	188cm	87kg	Midfield
29	Lycett, Scott	142	30yr 8mth	26 Sep 1992	203cm	102kg	Ruck
30	Lord, Ollie	6	21 yr 5mth	2 Jan 2002	197cm	87kg	Defender, Forward
31	Evans, Francis	12	21 yr 9mth	23 Aug 2001	182cm	83kg	Forward
32	Scully, Thomas	0	18yr 7mth	2 Nov 2004	203cm	89kg	Forward
33	Byrne-Jones, Darcy	163	27yr 9mth	20 Sep 1995	181cm	76kg	Defender, Forward
34	Jones, Lachlan	26	21 yr 2mth	9 Apr 2002	186cm	90kg	Defender, Forward
36	Burgoyne, Jase	10	19yr 11mth	15 Jul 2003	186cm	65kg	Defender
37	McCallum, Tom	0	18yr 9mth	15 Sep 2004	193cm	82kg	Defender
38	Visentini, Dante	0	20yr 4mth	13 Feb 2003	202cm	93kg	Forward, Ruck
39	Jackson, Hugh	0	20yr 1mth	3 May 2003	182cm	72kg	Midfield, Forward
40	Marshall, Kyle	0	19yr 2mth	10 Apr 2004	201cm	84kg	Defender
41	McEntee, Jed <i>R</i>	21	22yr 4mth	15 Feb 2001	176cm	78kg	Forward
43	Dumont, Trent R	121	27yr 11mth	30 Jun 1995	186cm	86kg	Midfield
44	Mead, Jackson	16	21 yr 8mth	30 Sep 2001	184cm	85kg	Midfield, Forward
45	Barkla, Nathan <i>R</i>	0	19yr 2mth	30 Mar 2004	190cm	79kg	Midfield
47	Narkle, Quinton	42	25yr 6mth	3 Dec 1997	182cm	83kg	Midfield



Our Services

Personalised Matching Cruising Australia is a personalised matching service for cruise holidays, providing tailored experiences to ensure your trip is as stress-free and enjoyable as possible.

VIP Assistance XX

VIP Assistance from Cruising Australia offers an unbeatable level of quality service and dedicated personal attention to make your cruise experience extra special.

Custom Bookings Custom Booking service for your next cruise with Cruising Australia is the perfect way to make sure that your journey is stress-free and tailored to your individual needs.

Contact Us

🔀 enquiries@cruisingaustralia.au 📞 1800 CRUISN

Visit Us

💮 cruisingaustralia.au



2023 SPONSOR PARTNERSHIPS

BRAND SPORTS DESIGNS ARE A LEADER IN SPORTS Photography and design and will create a generous sponsorship package that can be monetary, goods or both. We want to help your club in anyway we can.

ALL OF CLUB POSTER



It's a partnership with the most generous sponsorship packages in the market with agreed fixed amounts paid and not tied into sales volumes. WWW.brandsportsdesigns.com.au

admin@brandsportsdesigns.com.au

mobile 0439364437

Port Adelaide

Another Port Adelaide win. Ken in a row!

Western Bulldogs

How quickly the wheel can turn in the world of AFL football. In round four it looked like an Ollie Florent shot after the final siren was sailing through for a goal to give Sydney victory over Port Adelaide. The result would have condemned the Power to three consecutive losses.

Instead, some Aliir Aliir heroics on the goal line helped save the game for Port Adelaide and the Power has now recorded ten consecutive victories.

The match against the Bulldogs Friday night was always going to be a challenge but the 22-point victory was another test successfully navigated against a team currently sitting inside the top eight.

Port Adelaide was challenged, and they showed great resolve which should provide internal belief they can be a serious contender in 2023. Zak Butters was superb again with 31 disposals, six clearances and 11 score involvements. Quite possibly another three Brownlow votes rolling in. Charlie Dixon booted four goals in his return and Lachie Jones played arguably his best game at AFL level with 19 disposals. Sadly, a fractured jaw will see Jones miss approximately a month of football.

Marvel Stadium, FRI 09 JUN

The highlight of the game, of course it was that magical Jason Horne-Francis goal in the final term. The pickup, composure, speed, just sheer class.

The competition for spots is welly and truly on. The Magpies enjoyed an SANFL victory over Central District and several AFL listed players performed strongly. Quinton Narke, Ryan Burton, Tom Jonas all good contributors while Orazio Fantasia was the pick of the forwards with four goals.

Next up for Port Adelaide is Geelong in a Thursday night blockbuster.

WESTERN BULLDOGS	4.5	7.5	9.6	13.7 (85)
PORT ADELAIDE	6.1	8.3	12.7	16.11 (107)

GOALS

Western Bulldogs: Weightman 3, Ugle-Hagan 2, Naughton 2, West, Treloar, Macrae, English, Daniel, Bontempelli Port Adelaide: Dixon 4, Powell-Pepper 2, McEntee 2, Marshall 2, Horne-Francis 2, Finlayson 2, Rozee, Butters

BEST

Western Bulldogs: Liberatore, Smith, Daniel, Treloar, Bontempelli Port Adelaide: Butters, Dixon, Jones, Rozee, Horne-Francis

INJURIES

Western Bulldogs: None Port Adelaide: None

SUBSTITUTES

Western Bulldogs: Oskar Baker (replaced James O'Donnell in third quarter) Port Adelaide: Riley Bonner (replaced Josh Sinn in fourth quarter)

Crowd: 23,110 at Marvel Stadium



THE SUBURBAN BREW

We are a small batch craft brewery that is all about bringing people together through sharing a beer.

Come have a beer with us at one of our great taprooms.





Return of the Redlegs

Port Adelaide play Norwood this week in what will be an intriguing contest. Both sides sit outside the top five in the competition and have put forward mediocre campaigns this season. After winning the premiership last season, Norwood have been nothing short of disappointing and have won only one game this season. While Port Adelaide have been more impressive than Norwood, they too have only won four games this season, despite the Power's AEL dominance. As such it will be faccinating to observe whether the power can prove



Wilson McShane

despite the Power's AFL dominance. As such, it will be fascinating to observe whether the power can propel themselves into the top five or whether Norwood can win consecutive games.

Norwood's strength last season was their defence (ranked number 1). This season, they are the second worst defensive team in the competition. Unfortunately for coach Jade Rawlings, his team's issues do not end there. Norwood are the worst offensive team in the SANFL and have kicked only 32 goals in the past four weeks. Generally, as a coach, let alone a premiership coach, you want to establish a sustainable and recognisable brand of football. Last season for Norwood it was their defence. This season, it seems they do not have a distinguishable characteristic of their game. Their issues are across the whole oval and are not isolated to one area. With a relatively similar team that won the grand final last year, the Redlegs have been ordinary. Promisingly, in the past four weeks, Norwood have looked threatening. They have won disposals and clearances four out the last five weeks and have not lost efficiency over this period. Subsequently, they have not lost a game by more than four goals during the past three weeks and registered their first win last week. This miniature resurgence has arguably been a product of the quality seasons Boyd, Rokahr and Lok are having. However, these players have not been supported by the rest of the team as Boyd was the only player to be selected in the state squad, which indicates the lack of depth and poor form in the current playing group.

Port Adelaide sit sixth on the ladder. After missing finals last season (finishing eighth), the Power have been inconsistent and have won only four games. They have not been able to replicate the senior sides form. Despite this, since round four, the Power have looked a stronger side. In this six game period, they have won all their matches for the season. They have also been competitive in their losses, with an average losing margin of 5.5 points. The Power play a high-risk to reward style, which makes for exciting football. As such, Port Adelaide are the worst defensive team in the competition, but are the second-best offensive team.

The last time these sides met, Port Adelaide were seven-point victors, in a Saturday afternoon toil at Alberton. If the Redlegs do not want history to repeat, they will have to improve several areas of their game. Likewise, if Port Adelaide are going to break their four-year finals drought, they need to win games like these. While Port Adelaide are playing superior football and have been impressive in the past two months, Norwood's innate competitiveness makes them threatening. Subsequently, I think Norwood will win an upset.

Norwood by 1-12.





All PSTN lines will be disconnected if not migrated to IP as part of "nbn managed disconnection"

For more info Google "nbn" managed disconnection

Rockfort Team can

Save your Business from Disruption Embark your Business to latest Technology Reduce your Telecom Bills

f) 🙆 in



TRALIAN

5

www.rockfortglobal.com

PROUD TO BE A PART OF SOUTH AUSTRALIAN FOOTY

WE HAVE A MAJOR PRESENCE IN THE HOSPITALITY INDUSTRY WITH OUR KEPS WHICH FACILITATE FAST, HANDS-FREE, SIGN ON AND SIGN OFF CAPABILITIES TO POS SOFTWARE.

ROCKFORT GLOBAL Group Of Companies

Address: Head Office: Unit 1A, 188 Carrington Street, Adelaide, SA 5000 Tel: 1300 00 RFIT (7348)

Woodville look everything like a genuine finals contender.

Round 10 begins as a split round with Central Districts welcoming Woodville West Torrens Eagles to the "Ponderosa" when the two sides clash at Elizabeth Oval on the weekend. Both sides will be looking to avoid consecutive losses after falling short against Adelaide and Port Adelaide, respectively. The Eagles, who were playing at the Adelaide Oval against the Crows, as a curtain raiser to the AFL, led at both guarter time and half time only to be blown away in the second half as the Crows managed 7.10 to 3.4 after half



time to comfortably run out 23-point victors, in the 13.17 95 to 11.6 72 triumph. Best afield, Harry Schoenberg (33 disposals, 10 marks and 10 clearances), was a brute through the middle of the ground, where fellow AFL-listed players, Matt Crouch (32 disposals, one goal) and Sam Berry, (23 possessions) were also collecting plenty of the ball.

One major factor throughout the contest that ended up telling the entire story, was that Adelaide dominated the clearances winning it 43-19, as well as registering ten more inside 50s, going forward 57 times in comparison to the Eagles 47 visits from their attacking forward 50. Crows in-form livewire small forward, Tariek Newchurch booted the first three goals of the match before the visitors responded with the next six in succession to lead by 16 points early in the second guarter. James Rowe, who finished with 28 disposals, including 8 tackles, was best on ground for the Eagles, as star recruit, Connor Ballenden (17 and two goals), Daniel Menzel (14 and 2.2) and Will Pearce (17 and 2.0) were all influential up forward. Eagles' Luke Thompson had a big day himself, racking up 22 disposals and collecting a game-high 14 marks in the defeat. Tariek Newchurch finished the day with four goals and Matthew Wright kicked three of his own as the Crows now head into the bye sitting in 3rd with a win-loss record of 6 and 3 over the first nine games of the season.

For the Eagles, after that disappointing result, they now sit in fourth position on the ladder at 4 wins and 5 losses, with percentage only separating themselves from their opponents next week, in Central Districts. With a list full of exceptional AFL experience, Port Adelaide's talent rose as they proved too strong for the young Bulldogs, running away 23-point winners on Saturday afternoon at Alberton Oval. A stunning four-goal haul from Orazio Fantasia, who was playing in just his second game back following a guad strain, set the tone of the contest as Port Adelaide closed within percentage of the top 5 after downing fifth-placed Central, 13.14 92 to 10.9 69. Mid-season recruit and former Geelong AFL-listed, Quinton Narkle, backed up his debut, best-on ground performance last weekend against Woodville, with another outstanding performance this weekend, having collected 33 possessions, including eight inside-50s and a kicking one goal as well as taking 10 marks in just his second SANFL appearance.

Bulldogs midfielder, Harry Grant continued his career-best form surge with another superior performance, having touched the football a total of 36 times, including laying eight tackles and gathering six clearances. Skipper Jarrod Schiller was prolific once again for the Bulldogs as he managed to kick one goal from his 19 possessions and grabbed 11 marks. Aidan Grace (9 and 2.3) and Billy McCormack (9 and 2.1) combined for 18 disposals and 4 goals 4, whilst Luca Whitelum continues to impress and improve each and every week, as he racked up 22 possessions and kicked 1.1 as well as amassing a game-high 13 marks in the defeat. Fantasia (18 and 4.3), Francis Evans (16 and 2.1) and Cody Szust (15 and 2), combined for 49 disposals and 8.4 between the three of them. The victory for the Magpies is their 4th of the season and has them sitting at 4 wins and 5 losses, which is the same record as Central after suffering their fifth loss of the season. The Magpies now travel to The Parade to take on reigning premier, Norwood at Norwood Oval on Sunday afternoon. Central will return home to Elizabeth Oval to take on Woodville West-Torrens Eagles as they look to bounce back in front of their home fans. With both sides coming off of 23-point losses, it will be a very interesting and hopefully entertaining contest between two teams battling for a top five berth and an eventual finals run. Central to pick up the win here, not just because its being played on their home deck, but more so, the fact they have the depth in the midfield and up forward.

Central by 2 goals.





Norwood

ROUND 9

Port Adelaide 13.14 (92) def Central District 10.9 (69)

Sturt

The Magpies continued their surge in 2023, sitting just outside the top five on percentage after their 23-point win against Centrals at home on Saturday. With the game in the balance at three guarter time, the home side pulled away, kicking five goals to three in a must-win game, sending them into their mid-season by e in winning fashion. While they led at every change, the Magpies never held that comfortable lead until the last term, as



they got up by as much as five goals before two late goals to the visitors flattered the margin. New recruit Quinton Narkle was superb, amassing 33 disposals to go with 10 marks, 6 clearances, 8 inside 50's and a crucial last quarter goal. His start at Port Adelaide could not have been more exciting for fans, and a call up to the senior side could be on the horizon. Jase Burgoyne was also back to his best after some down weeks following his omission from the senior side, as he tallied 27 touches, 5 inside 50's and 4 rebound 50's off a half back, while forgotten forward Orazio Fantasia had his best game for the year, kicking 4.3 to go with his 18 disposals. Ryan Burton, who seems the logical replacement for Lachie Jones (broken jaw) in the senior side, had 21 touches and 5 rebound 50's, doing his recall chances no harm at all. The Magpies totalled 343 disposals, a season high for the rising side, as they ousted Centrals narrowly in that department (343-337). Perhaps a big reason for their success in finding the footy was the ruck service they were given, as Dante Visentini and Sam Hayes combined for 53 hitouts to give the home side a boost, resulting in a 55-45 count in the inside 50's, the telling point between the two sides. While Centrals narrowly won the clearance count, Port Adelaide were far more clinical at providing a scoring opportunity, and had they been more accurate in front of goal, the final margin could have been even bigger. For Centrals, they were led by Harry Grant's 36 disposals, 6 clearances and 6 inside 50's, while ex-Gold Coast player Jez McLennan added 23 disposals and 10 marks and Justin Hoskin provided 23 touches and a major to pace the Bulldogs. However, it was not enough as the home side prevailed, sending the Bulldogs further into a seemingly unpreventable form slump that could end up costing them finals footy. Next week's home clash against the Eagles will be massive for standings, and could be the turning point Centrals need before their bye the week after.

V

Wigan Oval - 2.10pm (Sunday)

ROUND 10 Sturt V Norwood Wigan Oval, Sunday 18th June, 2:10pm

Prior to Round 9, it was a completely opposite story for these two teams. At the top of the table and undefeated, the Double Blues were cruising, while Norwood were winless at the bottom of the ladder, looking for something to kickstart their season. However, in a massive shake-up, Sturt were completely and utterly demolished by the new ladder leaders Glenelg, who dismantled them by 105 points to claim top spot. Although Sturt were missing ferocious tackler and ball winner Tom Lewis, there was little excuse for this result, and the confidence that was once sky-high may be completely shot heading into Round 10. Conversely, Norwood found some life to pick up their first win of 2023, taking care of South Adelaide on the road to show signs of their 2022 premiership form. Therefore, the gap between the two sides this week, although large on the ladder, may not be as wide as first thought. The Redlegs' best is good enough to rattle Sturt for a second straight week - last year tells us that. They went at 80% disposal efficiency in last week's win, and although they had less disposals, they had more inside 50's and more scoring shots. If they can replicate that efficiency, another upset could be looming.

For Sturt, they must bounce back and take care of Norwood at home if they are to prove their start to the year was not a fluke. Last week's hiccup must be just that, and nothing more, if the Double Blues want to finish this year with the ultimate prize. They were beaten in every facet of the contest against Glenelg, especially in disposals which has normally been the Double Blues' bread and butter. Of course, no Lewis was a factor, but they need James Battersby and Patrick Wilson to step up and win the footy against Norwood's inexperienced midfield. ith top spot and confidence both lost, this seems as the perfect chance for Norwood to pull off an upset. However, I back the home side to bounce back strong and win their ninth game of the season, heading into next week's bye with some confidence back.





Ray White Craigmore

RayWhite



The award winning team at Ray White Craigmore are the premiers in their league

When it comes to real estate, we're kicking goals for you

Joseph Cirillo I 0413 115 489 (

Dominic Cirillo 0419 484 131

Ray White Craigmore

8284 0055 craigmore.sa@raywhite.com Shop 1, 4 Main North Road Blakeview, SA 5114

raywhitecraigmore.com.au



Glenelg to continue strong run of form.

The second half of round 10 takes place a week after it began, beginning with an exciting matchup between West Adelaide and Glenelg. Both teams are coming off victories in their most recent matchups two weeks ago, one much more convincing than the other. These two teams are at opposite ends of the SANFL ladder, but regardless of ladder position, this one promises to be a belter for all viewers.

West Adelaide bounced back with an impressive win against a North Adelaide team that is vying for a top 5 spot, running out eventual 29-point winners. The game started rather evenly, with both teams scoring three goals each in the first quarter after a seesawing contest to begin. It only took 26 seconds for North Adelaide to open the scoring with a goa, and it looked as if it may be an ugly afternoon for West Adelaide once Frank Szekely added a second goal just two minutes later. However, the Bloods responded with three in a row before a late goal to North saw them take a slim one-point margin into quarter time. The second quarter was equally as even, with both sides going goal for goal to open the quarter, before two quickfire goals from West Adelaide star Dylan McCormick gave the Bloods a 10-point lead just moments before the halftime siren sounded. The third quarter began and West Adelaide came out with authority, taking the game by the scruff and kicking out to a match-winning lead by the halfway mark of the quarter. A three goal to none quarter, including two goals from star forward Samuel Frost, saw West Adelaide take a 5 goal lead into the final break, a lead that would almost be untouched for the remainder of the game.

The final quarter was an arm wrestle for both teams, with West and North Adelaide both not kicking a goal for the entirety of the quarter. A stalemate quarter saw North win the quarter three behinds to two, but West Adelaide ultimately ran away 29-point winners and kept their finals hopes alive with a convincing win against a team who they will be fighting against for one of the spots in the finals race. Thomas Morrish was a star for West Adelaide, amassing 26 disposals, 11 marks and 9 rebound 50s on his way to a best afield performance down back. Callum Park continued his impressive run of form in 2023, collecting another 28 disposals to go with a team-high 10 rebound 50s. Michael Mattingly put his defensive pressure on full display, laying a game-high 11 tackles while getting plenty of the football himself, finishing with 20 disposals and a goal. Joel Stevens also had an all-round game, starring with 26 disposals, 8 marks, 7 clearances and 7 inside 50s to help assist his side to a much-needed victory.

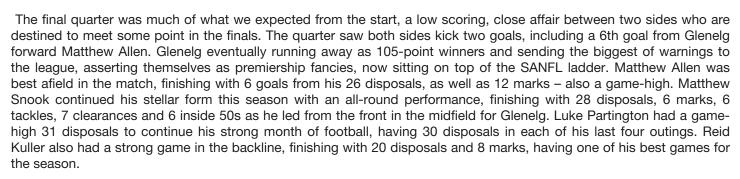
Glenelg recorded the first 100-point victory of the SANFL season, downing the undefeated Sturt outfit which left supporters from all corners of the state stunned. Glenelg turned it on right from the opening bounce, kicking the opening seven goals of the game before Sturt registered their first major just seconds before the quarter time siren, giving them some positive news to end the quarter. Sturt come out from the huddle at quarter time hoping that they can turn the game around and slowly get it back on their terms, working their way back into it goal by goal. Unfortunately, that vision was short lived, with Glenelg kicking the opening goal of the quarter within the opening 30 seconds Through Will Chandler. Chandler followed up his first goal with another just five minutes later, which if the flood gates hadn't already opened for Glenelg, they were now. Another seven-goal quarter saw Glenelg take an emphatic 65-point lead into the main break, seemingly already putting the game to bed by the half. Although the game was done by halftime, this didn't stop Glenelg from taking the foot off the pedal after the main break.





Glenelg to continue strong run of form. (cont'd)

Once again, Glenelg kicked seven goals in the quarter, but could have been more as they also kicked five behinds for the quarter. Of the seven, Matthew Allen and Lachlan Hosie kicked two each to take their daily tallies to five and four respectively, while on the other end of the oval, Sturt only managed to record one scoring opportunity for the entire quarter, resulting in a goal for star forward Joshua Hone.



Austinn Lane

Both teams will have a week to rest and recover as the 10th round of SANFL is split into two weekends, giving each team time to plan for their opposition in a season defining matchup. Glenelg look the hot favourite coming off such a strong performance against the premiership favourites, using their run and carry from their half back line to propel them into strong scoring positions. They are beginning to find form in their lesser-known players across the ground. Names like Reid Kuller are coming into some form in recent weeks, giving Glenelg another damaging player they can utilise. The forward line of Glenelg has proven its strength in recent weeks, with Liam McBean, Lachie Hosie and Matthew Allen all kicking big bags in recent weeks, striking fear into the opponents' defenders. West Adelaide have an incredibly strong backline who have proven they can hold opponents to scores below their average this season. Names like Callum Park, Tom Morrish and Josh Ryan have all had strong seasons down back and continue to find ways to win battles against teams that they should struggle against. The debut of young gun Darcy Minchella has also given the young kid plenty of confidence, with his form building each week he plays. The goalkicking form of Samuel Frost has also been a positive for West Adelaide this season, with his form building with each week.

Overall, this game will be one that can alter the season for either team, but a lot is on the line for West Adelaide, with a loss ultimately making their finals hopes all the more difficult despite being two games out of the top five. At Hisense Stadium, West Adelaide can really challenge the ladder leaders.

Glenelg by 25-36.





VICEROY

WORLD FLAVOURS

FOR CHEFS

Mixed Herbs Blend	\$13.99
Cajun Seasoning	\$24.95
Zaatar	\$15.99
Clove Pods	\$23.99
Rosemary Leaves	\$15,99
Garlic Powder	\$2.95
Oregano	\$2.95

Curry Powder Mild 51	5.9
Portuguese Seasoning 💲	3.7
Greek Lamb Seasoning 💲	
Moroccan Seasoning 💲	
Italian Herbs Seasoning 💲	
Lebanese 7 Spices 💲	
Chinese Five Spice 🖇	2.9

Coriander Seeds	\$12.95
Onion Granules	\$14.99
Mint	\$10.99
Cumin Seeds	\$15.99
Garlic Herb	\$22,99
Ginger Ground	\$15.99
Paprika Sweet	\$12.99

Avoid the same old same old, and sprinkle a little something special into your routine. Life is truly what you make it. So make it full of flavour. And enjoy!

APPETITE FOR CREATIVITY. ENDLESS FLAVOUR EXCITEMENT.

Add Viceroy to Your Everyday.

viceroynetou



Crows fly high as Panthers fall South

The Panthers host the Crows on Saturday at Flinders University Stadium as both sides look to springboard into the second half of the season following the bye. The Panthers are a win and percentage outside of the top five on the ladder, having lost six of their past seven games, whilst the Crows will be looking to build on their third place in pursuit of a top two finish. Following a 23-point loss to a resurgent Norwood in round nine, a win is critical to South Adelaide's hopes of making a finals push.



Despite a first three quarters that only derived three goals, the Panthers charged home against the Redlegs to kick seven consecutive goals, trimming a 57-point three quarter time deficit to just 12-points late in the final term. It wasn't enough however, as Norwood steadied to run out winners 8.8.56 – 12.7.79 at Flinders University Stadium. Former West Coast player Mitch O'Neill was outstanding in the loss, collecting 27 disposals along with nine tackles and eight clearances to continue his strong season. Midfielder Oliver Davis also toiled hard for 24 disposals and eight tackles. Ben Shillabeer was instrumental in South Adelaide's fightback in the last quarter, kicking a game-high three goals. The game was lost early however for the Panthers, who despite leading the possession count 307-273 lost the inside 50s 43-47. Norwood also had more scoring shots 16-19.

Adelaide finished strongly in its 23-point victory over a plucky Woodville West-Torrens side at Adelaide Oval. Small forward Tariek Newchurch got the Crows off to a fast start, kicking the opening three goals of the game before the match turned into an arm wrestle as the Eagles rattled home the next six goals of the game to lead by 16 points early in the second quarter. The Eagles took a slender seven-point lead into half time before the Crows fought back to control the third quarter, they failed to capitalise on their opportunities however, kicking 3.7 from ten scoring shots. Captain Matthew Wright set the tone at the beginning of the final quarter with his goal in the opening seconds extending the margin out to a 10-point lead. The Crows would go on to kick three of the last four goals of the game, as majors to Shane McAdam and Brayden Cook put the game beyond reach for the Eagles, the Crows winning 11.6, 72 – 13,17,95 despite their inaccuracy in front of goal. Tariek Newchurch had a huge impact up forward for the Crows, kicking four goals from his eight disposals whilst fellow multiple goal-scorers Matthew Wright (three goals) and Elliott Himmelberg (two goals) were also crucial in the win. Crows midfielder Harry Schoenberg had an enormous day, collecting 33 disposals along with 10 clearances whilst Matt Crouch continued his brilliant season with 32 disposals and a goal. The Crows edged the Eagles in possession but also brought their pressure game, winning the tackle count 45-57. They dominated the clearances 19-43 and also had more forward entries 47-57 which resulted in 13 extra scoring shots than the Eagles. Saturday will mark 364 days since these two sides last met, when Adelaide ran out 59-point winners in the round 12 clash at Flinders University Stadium. Tariek Newchurch and Matthew Wright were instrumental in the comprehensive victory, kicking four goals each for the Crows.

Crows star Matt Crouch (42 disposals, 10 clearances and a goal) dominated in the midfield whilst South Adelaide defender Joseph Haines found plenty of the footy accumulating 40 disposals along with 12 marks. The Crows dominated the clearances 23-38 and generated repeat inside 50s 36-68 which set up the 59-point win. It shapes as a huge game for South Adelaide who can throw themselves back into finals calculations with a win, but it will have to be against the odds as the Crows look to string some wins together following an inconsistent run of form recently. If it wasn't for some wayward kicking against the Eagles, the Crows would have won by a considerable margin in round nine.

Expect the Crows to win the midfield battle and give their forwards plenty of opportunities to post a winning score, they will be too strong for the Panthers on Saturday.

Adelaide by 25-36





The ultimate location for Sports Wear, Club Merchandise & all Online Store needs.



www.sportscentre.com.au

AESS Australian Embroidery Screen Print & Sublimation

Provider of Corporate Wear & School Wear. All decoration completed In-House in our Australian Factory.

www.australianess.com.au



www.clubmedical.com.au







Custom made trophies,

awards, and medals

Email chris@scaess.com.au or jagdish@scaess.com.au to Enquire Today.

WWW.DANDRVAPE.COM.AU

WELCOME TO D&R VAPE, YOUR ONE-STOP SHOP FOR ALL YOUR VAPING NEEDS. WE OFFER A WIDE RANGE OF PRODUCTS, FROM STARTER KITS TO HIGH-END MODS, AT AFFORDABLE PRICES. OUR TEAM OF KNOWLEDGEABLE STAFF IS DEDICATED TO HELPING YOU FIND THE PERFECT DEVICE FOR YOUR NEEDS. WHETHER YOU'RE NEW TO VAPING OR AN EXPERIENCED VAPER.

ASCOTT PARK

LONSDALE

NO TO TOBACCO

D R I P & R I P



685 MARION ROAD, ASCOT PARK

61 O'SULLIVAN BEACH ROAD, LONSDALE

FEEL FREE TO CALL US ON 1300 174 638 TO RECEIVE 10% OFF YOUR ORDER USE ONLINE DISCOUNT CODE #SAFOOTBALLER

SANFL - LEAGUE THE FINAL SCOREBOARD ROUND

CENTRAL DISTRICT 6.7-43

Goal Kickers: Luca Whitelum 2, Ethan East 1, Aiden Grace 1, Harry Grant 1, Nicholas Lange 1 lest Players: Billy Iles, Luca Whitelum, Harry Grant, Billy McCormack, Brinn Little

EAGLES 4.2-26

Goal Kickers: Clay Cameron 1, Riley Collier-Dawkins 1, Sam Nicholls 1, Will Pearce 1 Best Players: Connor Ballenden, Joseph Sinor, Luke Beecken, James Rowe, Rory Lehmann

STURT 9,13-67

Goal Kickers: Sam Breuer 2, Patrick Wilson 2, Lachlan Burrows 1, Joshua Hone 1, Josh Rentsch 1, Steven Slimming 1, Casey Voss 1 Best Players: Casey Voss, William Coomblas, Patrick Wilson, Sam Breuer, Amos Doyle

NORTH ADELAIDE 7.9-51

Goal Kickers: Nigel Lockyer 2, Sam McInerney 1, Keenan Ramsey 1, Gibson Turner 1, Reed van Huisstede 1, Lachlan Wilsdon 1 Best Players: Alexander Spina, Sam McInerney, Lachlan Wilsdon, Frank Szekely

PENDING MATCHES

WEST ADELAIDE v GLENELG SOUTH ADELAIDE V ADELAIDE

NORWOOD 8.12-60

Goal Kickers: Connor McLean 3, Luke Surman 2, Xavier Tranfa 2, Liam Robinson 1

est Players: Xavier Tranfa, Luke Surman, Nikolaus Rokahr, Cory Stockdale, Pierce Seymour

PORT ADELAIDE 8.5-53

Goal Kickers: Private player 3, Private player 2, Cody Szust 1, Private player 1, Private player 1 Best Players: Private player, Private player, Private player, Jake Weidemann, Private player

READ **ANYWHERE!**





ANYWHERE, ANYTIME READ ON ANY DEVICE

DOWNLOAD WEEKLY EDITIONS





Bringing you all the up-to-date AFL and SANFL football stories from around South Australia and Australia



SANFL LEAGUE - PREMIERSHIP LADDER

#	Team	Р	PTS	%	W	L	D	BYE	FOR	AGST	FORF
1	Glenelg	9	16	60.80	8	1	0	0	782	504	0
2	Sturt	9	16	52.26	8	1	0	0	669	611	0
3	Adelaide	9	12	60.11	6	3	0	0	811	538	0
4	Eagles	9	8	50.37	4	5	0	0	602	593	0
5	Central District	9	8	48.26	4	5	0	0	530	568	0
6	Port Adelaide	9	8	47.50	4	5	0	0	657	726	0
7	North Adelaide	9	8	46.21	4	5	0	0	567	660	0
8	West Adelaide	9	6	46.97	3	6	0	0	575	649	0
9	South Adelaide	9	6	44.53	3	6	0	0	554	690	0
10	Norwood	9	2	40.92	1	8	0	0	469	677	0

This weekends big round of matches SAT 24 JUN 2023

West Adelaide v Glenelg

2:10pm Hisense Stadium

South Adelaide v Adelaide

2:10pm Flinders University Oval

SANEL LEAGUE - LEADING GOALKICKERS

#	Player	Team	Games	Goals
1	Lachie Hosie	Glenelg	9	27
2	Joshua Hone	Sturt	9	23
3	Liam McBean	Glenelg	9	21
4	Zachary Sproule	South Adelaide	8	19
5	Luke Reynolds	Gleneig	9	17
6	Connor Ballenden	Eagles	9	17
7	Private Player	Adelaide	9	15
8	Noah Casalini	North Adelaide	9	15
9	Keenan Ramsey	North Adelaide	7	15
10	Lachlan Burrows	Sturt	9	14
11	Damon Freitag	South Adelaide	9	14
12	Private Player	Adelaide	6	14
13	Joshua Gore	West Adelaide	9	13
14	Matthew Allen	Glenelg	9	13
15	Liam Delahunty	West Adelaide	8	13
16	Jonathon Beech	West Adelaide	6	13
17	Riley Clamp	Adelaide	6	12
18	Dyson Hilder	North Adelaide	9	11
19	Thomas Scully	Port Adelaide	9	11
20	Max Beattie	Eagles	9	10
21	Matthew Wright	Adelaide	8	10
22	Liam Fitt	South Adelaide	8	10
23	Cody Szust	Port Adelaide	7	10
24	Zane Williams	Eagles	9	9
25	Aiden Grace	Central District	9	9
26	James Mathews	Sturt	9	9

A Frames Flags **Banners** Window Signage Vehicle Graphics ΕХ В **ONS** E **Shop Signage** -**C** { **f** @ScotSignsAndExhibitions

3D Lettering LED **Light Boxes** Posters **Exhibition Stands** Pull Up Banners **General Signage**

Mars & Ment Four Phuket Footy Tournament Tour

Open Age Women's & Over 35's Men's

SAT, 2nd December Playing at the World Famous, **Alan Cook Ground**

Packages Booked 5 & 7 Night Accommodation

The tournament is organised by the Thailand Tigers, having built an enormous reputation for the Thailand experience they create for those who attend this yearly event.

Something that will take your breath away and create incredible memories, shared between the closely connected Masters Footy Fellas and Open Age Women that are part of the Southern Slugs Football Club.

For Tour Details, contact:

)|qfi2|q eer (|

southernslugsaussierules@gmail.com







Bringing you all the up-to-date AFL and SANFL football stories from around South Australia and Australia



	SANFL RE	S	ERVI	ES - I	PRE	MI	ER	SHIP	LA	DDE	R
#	Team	P	PTS	%	W	L	D	BYE	FOR	AGST	FORF
1	Glenelg	9	14	57.20	7	2	0	0	711	532	0
2	Central District	9	14	54.73	7	2	0	0	613	507	0
3	South Adelaide	9	11	54.05	5	3	1	0	633	538	0
4	Sturt	9	10	57.53	5	4	0	0	672	496	0
5	Norwood	9	8	50.65	4	5	0	0	621	605	0
6	Eagles	9	6	46.83	3	6	0	0	606	688	0
7	West Adelaide	9	5	41.25	2	6	1	0	488	695	0
8	North Adelaide	9	4	38.33	2	7	0	0	465	748	0

THIS WEEKENDS BIG ROUND OF MATCHES SAT 24 JUN 2023

West Adelaide v Glenelg

11:30am Hisense Stadium

South Adelaide v Norwood

11:30am Flinders University Oval

SANFL RESERVES - LEADING GOALKICKERS

#	Player	Team	Games	Goals
1	Chad Reschke	Sturt	7	28
2	Daniel Sladojevic	Eagles	8	19
3	Mackinley Miller	Glenelg	9	18
4	Austin Kitschke	Glenelg	7	17
5	Nicholas Leck	Glenelg	8	15
6	Lachlan Pascoe	Norwood	8	14
7	Koby Cockshell	South Adelaide	7	14
8	Joshua Byrne	North Adelaide	7	12
9	Izaak Twelftree Conor	Norwood	9	11
10	Nicolas Dunshea	South Adelaide	8	11
11	Liam Robinson	Norwood	6	11
12	Ned Stevens	West Adelaide	5	11
13	Jack Yates	Glenelg	9	10
14	Daniel Menzel	Eagles	3	10
15	Will Chandler	Glenelg	8	9
16	Kim Kantilla	South Adelaide	5	9
17	Tye Bedford	Sturt	7	8
18	Luke Giacometti	Sturt	6	8
19	Blake Launer	Central District	6	8
20	Lukas Cooke	Eagles	8	7
21	Rhys Cannizzaro	Central District	8	7
22	Jordan tippins	Central District	7	7
23	Nigel Lockyer	North Adelaide	3	7
24	Charlie Molan	Sturt	9	6
25	Nicholas Steele	West Adelaide	9	6
26	Beau Thomas	Central District	9	6

Spisso Pools

Construction & Restoration

- Swimming Pool Construction
- Custom Pool Design
- Swimming Pool Restorations
- Glass Fencing
- Filtration and Cleaning Systems
- Landscaping and Surrounding Area

Contact: 0414 620 635 spissopools@gmail.com spissopools.wixsite.com/website

SANFL - RESERVES THE FINAL SCOREBOARD

CENTRAL DISTRICT 10.14-74

Goal Kickers: Ethan Schwerdt 3, Dale Pearce 2, Shay Linke 1, Darcy McDonald 1, Beau Thomas 1, Jordan Tippins 1, Dylan Weaver 1

Best Players: Shay Linke, Cooper Dahms, Ethan Schwerdt, Jai Larkins, Christopher Olsson

EAGLES 10.7-67

Goal Kickers: Lukas Cooke 4, Private player 3, Tyran Hill 2, Brody Mair 1 Best Players: Jay Watson, Lukas Cooke, Charlie Adams, Cormack O'Reilly, Tyran Hill

STURT 12.3-75

Goal Kickers: Chad Reschke 4, Luke Giacometti 2, Jack Lewis 2, Angus Anderson 1, Jordan Hein 1, Hugo Kelly 1, Blake Tabe 1 Best Players: Zac Becker, Nick Sadler, Chad Reschke, Hamish Allan, Luke Giacometti

NORTH ADELAIDE 9.9-63

Goal Kickers: Max Blacker 2, Christian Wilson 2, Noah Casalini 1, Oliver Dignan 1, Liam Hoy 1, Ethan Smith 1, Hughen Wissman 1 Best Players: Max Blacker, Harry Williams, Hughen Wissman, Jesse White

PENDING MATCHES

WEST ADELAIDE V GLENELG SOUTH ADELAIDE V NORWOOD







7 Lindfield Ave, Edwardstown SA 5039 • www.gardenmaster.net.au • admin@gardenmaster.net.au



everywhere at home?

Fur

The Game Changing Deshedding Brush

Take $\frac{10\%}{0}$ OFF

PROMO CODE : SAFOOTBALLREFURESH

Expiration date: October 31st, 2023



Refuresh



@refuresh



🙆 @refuresh_australia

www.refuresh.com.au



Refuresh

Refuvesh



Bringing you all the up-to-date AFL and SANFL football stories from around South Australia and Australia



	SANFL RE	S	RV	ES - I	PRE	MI	ER	SHIP	LA	DDE	R
#	Team	Р	PTS	%	W	L	D	BYE	FOR	AGST	FORF
1	Central District	11	16	61.71	8	3	0	0	877	544	0
2	Eagles	11	16	58.29	8	3	0	0	864	618	0
3	South Adelaide	11	14	57.67	7	4	0	0	845	620	0
4	Sturt	11	12	50.72	6	5	0	0	733	712	0
5	Norwood	11	12	43.36	6	5	0	0	608	794	0
6	North Adelaide	11	10	49.31	5	6	0	0	644	662	0
7	Glenelg	11	8	45.56	4	7	0	0	637	761	0
8	West Adelaide	11	0	33.40	0	11	0	0	500	997	0

Saturday 01 July							
Norwood v Sturt	Coopers Stadium	11:00am					
North Adelaide v West Adelaide	Prospect Oval	11:00am					
	x o · · o ·	4.45					
Central District v Glenelg	X Convenience Oval	1:15 pm					
South Adelaide v Eagles	Flinders University Oval	1:15 pm					
South Aucialue V Edyles	Timuers oniversity Ovar	1.15 pm					

SANFL RESERVES - LEADING GOALKICKERS

#	Player	Team	Games	Goals
1	Jack Delean	South Adelaide	6	20
2	Charlie Nicholls	Central District	11	19
3	Liam Fawcett	Central District	8	18
4	Kalan Caputo	North Adelaide	10	15
5	Jay PolKinghorne	Norwood	7	15
6	Evan Bradley	North Adelaide	11	13
7	Thomas Cochrane	Central District	11	13
8	Izaac Niemann	Eagles	9	13
9	Zac Earl	Glenelg	9	12
10	William O'Brien	Central District	8	12
11	William Rowlands	Norwood	6	12
12	Patrick Toole	Eagles	8	11
13	Cohen Shortridge	South Adelaide	7	11
14	Brayden's Rachwal	Norwood	10	10
15	Joshua Capogreco	Eagles	11	9
16	George Pope	Sturt	10	9
17	Phoenix Hargrave	South Adelaide	10	9
18	Kade Herbert	Eagles	9	9
19	Benny Barrett	South Adelaide	8	9
20	Enrique Mazzeo	Central District	7	9
21	Judd Hansen	West Adelaide	11	8
22	Declan Gladigau	Sturt	8	8
23	Sebastian Wauer	Central District	8	8
24	Jonty Koehne	West Adelaide	7	8
25	Wil Thomas	Sturt	7	8
26	Caleb Barton	Norwood	7	8



SERVICES:

www.powerwashpro.com.au

terry@powerwashpro.com.au

- PRESSURE CLEANING
- SOLAR PANEL CLEANING
- GUTTER CLEANING

SPECIALISING PRESSURE CLEANING OF NETBALL AND TENNIS COURTS



SANFL - U18 THE FINAL SCOREBOARD

Norwood 7.6-48 South Adelaide 12.10-82 Norwood

Goal Kickers: Jay PolKinghorne 5, Max Barilla 1, Kade Maddigan 1 Best Players: Jay PolKinghorne, Grant Catalano, Jacob Jones, Jaidyn Mead, Darcy Emerson South Adelaide

Goal Kickers: Cohen Shortridge 3, Tom Wheaton 3, Jay Chapman 1, Ayden Duke 1, Jaxon Hams 1, Phoenix Hargrave 1, Blake Rodrigues 1, Dakota Sterzl 1 Best Players: Tom Wheaton, Phoenix Hargrave, Sebastian Oliver, **Oliver Goss, Blake Rodrigues**

North Adelaide	6.8-44
Central District	9.9-63

North Adelaide

Goal Kickers: Hunter Press 2, Private player 2, William Blair 1, Luke Harvey 1

Best Players: Angus Tully, Hugh Payze, Louie Montgomery, Kalan Caputo, Hunter Pickett

Central District Goal Kickers: Charlie Nicholls 3, Enrique Mazzeo 2,

William O'Brien 2, Lachie Giles 1, Beau Ryan 1 Best Players: Beau Ryan, Riley McDonald, Lachie Giles, **Thomas Cochrane, Jayden Matz**

g 6.10-46

Sturt Goal Kickers: Ayden Herter 2, Jayden Adams 1, Ned Atkinson 1, Isaiah Faddoul 1, Felix Katsaros 1, George Pope 1, Ben Spehr 1,

Wil Thomas 1, Sam Waltham 1 Best Players: Kobee Dabinett, George Pope, Brodie Maloney, Ayden Herter, Thomas McCourt

Glenelg

ROUND

Goal Kickers: Charlie McAuliffe 4, Angus Clarke 1, Ryan Wurfel 1 Best Players: Benjamin Camporeale, Michael Smith, Beau Symonds, Angus Clarke, Charlie McAuliffe

Eagles 17.7-109 West Adelaide 9.5-59

Eagles

Goal Kickers: Izaac Niemann 5, Kane Elliott-Karpany 3, Joshua Capogreco 2, Zak Godlevsky 2, Judah Netschitowsky 2, Brayden Phillips 1, Zac Schwarz 1, Charlie West 1 Best Players: Zac Schwarz, Charlie West, Izaac Niemann, Kade Herbert, Tarik Sauer

West Adelaide

Goal Kickers: Samuel Burbridge 2, Charlie Haysman 2, Judd Hansen 1, Riley Hill 1, Ayden Hodgson 1, Jack Hutton 1, **Max McKenzie 1**

Best Players: Jack Hutton, Charlie Haysman, Judd Hansen, Ayden Hodgson, Jordan Brown





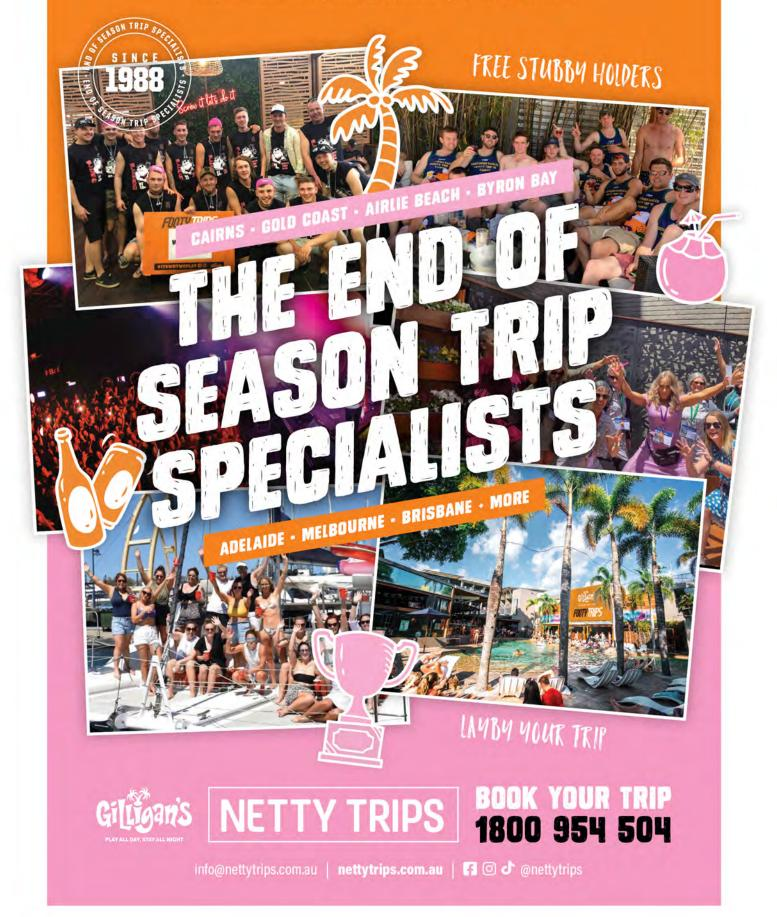
Escape to the beautiful Western Fleurieu Peninsula and experience this wonderful hidden paradise.

Managing over 120 Holiday Rental Properties, Fleurieu Accommodation can offer the perfect coastal getaway suitable for every member of the family.

> 08 8558 3050 fleurieuaccommdation.com.au



info@footytrips.com.au | footytrips.com.au | 🖪 🖸 J @footytrips





Bringing you all the up-to-date AFL and SANFL football stories from around South Australia and Australia



	SANFL RE	S	IRV	ES - I	PRE	MI	ER	SHIP	LA	DDE	R
#	Team	Р	PTS	%	W	L	D	BYE	FOR	AGST	FORF
1	Sturt	11	18	61.94	9	2	0	0	827	508	0
2	Central District	11	14	53.17	7	4	0	0	837	737	0
3	Glenelg	11	12	49.72	6	5	0	0	717	725	0
4	West Adelaide	11	12	49.14	6	5	0	0	692	716	0
5	Eagles	11	10	47.56	5	6	0	0	723	797	0
6	North Adelaide	11	8	48.35	4	7	0	0	721	770	0
7	Norwood	11	8	45.66	4	7	0	0	700	833	0
8	South Adelaide	11	6	45.44	3	8	0	0	654	785	0

Saturday 01 July
South Adelaide v Eagles Flinders University Oval 11:00 am
Central District v Glenelg X Convenience Oval 11:00 am
North Adelaide v West Adelaide Prospect Oval 1:00pm
Norwood v Sturt Coopers Stadium 1:30pm

SANFL Reserves - Leading Goalkickers

#	Player	Team	Games	Goals
1	Douglas Cochrane	Central District	10	37
2	Robert Roderick Varcoe	Norwood	10	19
3	Hamish Collins	North Adelaide	10	17
4	Gill Wakelin	Sturt	5	17
5	William Prescott	Norwood	7	16
6	Noah Kliems Carlaw	South Adelaide	11	15
7	Jacob McGarry	South Adelaide	11	14
8	Jay Saunders	North Adelaide	11	14
9	Private Player	Glenelg	6	14
10	Jamie Russell	Eagles	11	13
11	Reed Francis-Nia Nia	Gleneig	11	13
12	Jonty Klemm	West Adelaide	6	13
13	Mitchell Marsh	West Adelaide	11	11
14	Hudson Voigt	South Adelaide	11	11
15	Jaden Pasin	Central District	10	11
16	Ned McCarthy	Gleneig	6	11
17	Zanen Syrokos	West Adelaide	11	10
18	Brock Jamieson	Eagles	10	10
19	Ryan Davies	Sturt	10	9
20	Logan Hughes	Eagles	5	9
21	Aidan Schubert	Central District	3	9
22	Lucas White	West Adelaide	11	8
23	Cameron Nairn	Central District	11	8
24	Patrick Carman	South Adelaide	11	8
25	Cain Florance	South Adelaide	10	8
26	Jevan Phillipou	Eagles	8	8



• General plumbing and gas fitting contractors

- Hot water service and replacement
- Drain cleaning and cctv
- Domestic and commercial plumbing



gavin.brennan@hotmail.com

SANFL - U16 THE FINAL SCOREBOARD

Norwood 14.9-93 South Adelaide 8.5-53

Norwood

Goal Kickers: Majoor Ackland 4, Mitchell Stevenson 4, Mac Seal 2, Ashton Hartwig 1, Jonty Jamieson 1, Zac Searle 1, Hunter Strong 1 Best Players: Majoor Ackland, Darcy Speyer, Daun Lee, Harry Lake, Lachlan Smith

South Adelaide

Goal Kickers: Jacob McGarry 3, Jett Reid 2, Patrick Carman 1, Noah Kliems Carlaw 1, Hudson Voigt 1

Best Players: Lewis Bird, Thomas Simpson, Thomas Renshaw, Jacob McGarry, Hudson Voigt

North Adelaide 10.9-69 Central District 13.11-89 North Adelaide

Goal Kickers: Hamish Collins 4, Lachlan Faulkhead 2, Ethan Benbow 1, Alexander Jankovic 1, Mason Klenner 1, Harry Maxwell 1

Best Players: Trey Luteria, Jay Saunders, Joshua Casey, Hamish Collins, Lewis Grainger

Central District

Goal Kickers: Cameron Nairn 3, Aidan Hockley 2, Matthew LeRay 2, Cooper Dabrowski 1, Hayden Henke 1, Jed Laycock 1, Jaden Pasin 1, Jeht Ryan 1, Kaleb White 1 Best Players: Jed Laycock, Cameron Nairn, Jaden Pasin, Matthew LeRay, Max McCarthy

Sturt	9.14-68
Glenelg	2.4-16
Sturt	

ROUNT

Goal Kickers: Benjamin McArthur 3, Jack Davies 2, Samuel Beaumont 1, Ryan Davies 1, Jackson Moody 1, Sam White 1 Best Players: Sam White, Jackson Moody, Angus Mills, Jett Dahlitz, Thomas Lindsay Glenelg

Goal Kickers: Jimmy Hele 1, Private player 1 Best Players: Isaiah Clothier, Alexander Vonarx, Jimmy Hele, Harvey Raidis, Van Rahilly

Eagles 8.8-56 Vest Adelaide 13.8-86

Fagles

Goal Kickers: Jamie Russell 3, Owen HartleyBrown 2, Noah Ah Chee 1, Tain Mathie 1, William Rayner 1 Best Players: Hayden Willmott, Owen HartleyBrown, Jamie Russell, William Rayner, Jack Mumford West Adelaide

Goal Kickers: Zanen Syrokos 4, Mitchell Marsh 3, Henry Martinella 3, **Oliver Lipkiewicz 2, Jensen Palmer 1**

Best Players: William Thomas, Zanen Syrokos, Henry Martinella, Lukas Eagleton, Joshua Goldie



THE SA FOOTBALLER



SOUTH



MASAL

DIOZFUSION.COM.AU



2023 ADELAIDE CROWS - TACKLES PER GAME LEADERS

Rank	Name	Games	Average
1	Rory Laird	13	7.69
2	Jordan Dawson	13	5.46
3	Rory Sloane	13	5.23
4	Sam Berry	4	4.75
5	Ben Keays	13	4.00
6	Max Michalanney	13	3.62
7	Jake Soligo	13	3.31
8	Izak Rankine	13	3.00
8	Tyler Brown	1	3.00
8	Josh Rachele	13	3.00
8	Lachlan Murphy	12	3.00
12	Reilly O'Brien	13	2.62
13	Josh Worrell	2	2.50
14	Chayce Jones	11	2.36
15	Luke Pedlar	12	2.25
15	Brodie Smith	12	2.25
17	Lachlan Sholl	12	2.17
18	Matt Crouch	1	2.00
19	Lachlan Gollant	3	1.67
20	Mitchell Hinge	12	1.58
21	Riley Thilthorpe	11	1.55
22	Wayne Milera	12	1.50
22	Harry Schoenberg	4	1.50

2023 ADELAIDE CROWS - EFFECTIVE DISPOSALS PER GAME LEADERS

	Rank	Name	Games	Average
	1	Rory Laird	13	20.15
	2	Jordan Dawson	13	19.85
	3	Brodie Smith	12	16.58
	4	Wayne Milera	12	15.08
	5	Rory Sloane	13	14.62
	6	Lachlan Sholl	12	14.00
	6	Josh Worrell	2	14.00
	8	Chayce Jones	11	13.82
	9	Mitchell Hinge	12	13.33
	10	Ben Keays	13	12.46
	11	Tom Doedee	11	12.27
	12	Jake Soligo	13	11.38
Y	13	Josh Rachele	13	11.23
	14	Lachlan Murphy	12	10.08
7.1	15	Matt Crouch	1	10.00
	16	Izak Rankine	13	9.85
	17	Reilly O'Brien	13	9.23
	18	Ned McHenry	7	8.86





Rank	Name	Games	Average
1	Taylor Walker	12	7.08
2	Rory Laird	13	7.00
2	Izak Rankine	13	7.00
4	Ben Keays	13	6.62
5	Jordan Dawson	13	6.54
6	Josh Rachele	13	6.00
7	Darcy Fogarty	11	5.82
8	Luke Pedlar	12	5.33
9	Rory Sloane	13	5.31
10	Lachlan Murphy	12	5.25
11	Reilly O'Brien	13	5.08
12	Shane McAdam	1	5.00
13	Chayce Jones	11	4.91
14	Riley Thilthorpe	11	4.55
15	Lachlan Sholl	12	4.50
16	Lachlan Gollant	3	4.33
17	Jake Soligo	13	4.31
18	Wayne Milera	12	3.92
19	Ned McHenry	7	3.71
20	Mitchell Hinge	12	3.42
21	Harry Schoenberg	4	3.25
22	Brodie Smith	12	3.17
23	Sam Berry	4	2.75




2023 ADELAIDE CROWS - CLEARANCES PER GAME LEADERS

Rank	Name	Games	Average
1	Rory Laird	13	6.69
2	Rory Sloane	13	4.08
3	Jordan Dawson	13	3.31
4	Reilly O'Brien	13	3.15
5	Jake Soligo	13	2.77
6	Chayce Jones	11	2.73
7	Lachlan Murphy	12	2.42
8	Izak Rankine	13	2.23
9	Ben Keays	13	2.15
10	Sam Berry	4	2.00
11	Lachlan Sholl	12	1.83
12	Josh Rachele	13	1.46
13	Luke Pedlar	12	1.42
14	Brodie Smith	12	1.25
15	Riley Thilthorpe	11	1.18
16	Josh Worrell	2	1.00
16	Matt Crouch	1	1.00
18	Harry Schoenberg	4	0.75
	A REAL PROPERTY AND A REAL PROPERTY AND A		





Rank	Name	Games	Average
1	Rory Laird	13	13.85
2	Jordan Dawson	13	9.46
3	Rory Sloane	13	8.69
4	Izak Rankine	13	8.38
5	Reilly O'Brien	13	8.08
6	Josh Worrell	2	7.50
7	Jake Soligo	13	7.46
8	Riley Thilthorpe	11	7.09
9	Lachlan Murphy	12	6.92
10	Ben Keays	13	6.46
11	Chayce Jones	11	6.09
12	Taylor Walker	12	5.92
13	Wayne Milera	12	5.75
14	Luke Pedlar	12	5.67
15	Lachlan Sholl	12	5.50
16	Brodie Smith	12	5.33
17	Josh Rachele	13	5.31
18	Sam Berry	4	5.25
19	Mitchell Hinge	12	5.08
20	Tom Doedee	11	4.55
21	Darcy Fogarty	11	4.36
22	Elliott Himmelberg	3	4.33
23	Nick Murray	12	4.17



2023 ADELAIDE CROWS - METRES GAINED PER GAME LEADERS

Rank	Name	Games	Average
1	Brodie Smith	12	519.83
2	Jordan Dawson	13	498.38
3	Josh Worrell	2	475.50
4	Chayce Jones	11	383.45
5	Josh Rachele	13	346.23
6	Mitchell Hinge	12	338.50
7	Rory Laird	13	308.85
8	Lachlan Sholl	12	285.67
9	Rory Sloane	13	284.54
10	Wayne Milera	12	284.00
11	Jake Soligo	13	282.69
12	Izak Rankine	13	275.31
13	Taylor Walker	12	274.67
14	Lachlan Murphy	12	260.83
15	Ben Keays	13	241.92
16	Luke Pedlar	12	228.75
17	Nick Murray	12	212.83
18	Lachlan Gollant	3	211.67
	A DECK AND A DECK AND A DECK		

SANDARY DE LA COMPACTION DE LA COMPACTICIDA DE LA C



recent



Why not get started on your NEW KITCHEN TODAY!

111

Adelaide leading Kitchens and Bathroom Renovation Company

ARRANGE A **FREE** QUOTE TODAY (08) 8363 6622

🔀 info@granitekitchens.com.au 🌐 www.granitekitchenmakeovers.com.au



2023 ADELAIDE CROWS - EFFECTIVE DISPOSALS % PER GAME LEADERS

Rank	Name	Games	Average
1	Nick Murray	12	86.81
2	Jordon Butts	12	85.74
3	Shane McAdam	1	85.71
4	Matt Crouch	1	83.33
5	Max Michalanney	13	83.04
6	Tom Doedee	11	81.80
7	Wayne Milera	12	81.51
8	Brodie Smith	12	80.21
9	Mitchell Hinge	12	79.96
10	Patrick Parnell	4	78.05
11	Lachlan Sholl	12	77.78
12	Ned McHenry	7	77.52
13	Josh Worrell	2	75.68
14	Chayce Jones	11	75.27
15	Lachlan Gollant	3	75.00
16	Rory Sloane	13	74.52
17	Elliott Himmelberg	3	73.01
18	Jordan Dawson	13	71.87
19	Rory Laird	13	71.58
20	Riley Thilthorpe	11	71.33
21	Jake Soligo	13	69.77
22	Harry Schoenberg	4	69.23
23	Reilly O'Brien	13	67.77




2023 ADELAIDE CROWS - DISPOSALS PER GAME LEADERS

Rank	Name	Games	Average
1	Rory Laird	13	28.15
2	Jordan Dawson	13	27.62
3	Brodie Smith	12	20.67
4	Rory Sloane	13	19.62
5	Ben Keays	13	18.62
6	Wayne Milera	12	18.50
6	Josh Worrell	2	18.50
8	Chayce Jones	11	18.36
9	Lachlan Sholl	12	18.00
10	Josh Rachele	13	16.69
11	Mitchell Hinge	12	16.67
12	Jake Soligo	13	16.31
13	Izak Rankine	13	16.00
14	Lachlan Murphy	12	15.67
15	Tom Doedee	11	15.00
16	Reilly O'Brien	13	13.62
17	Luke Pedlar	12	12.08
18	Matt Crouch	1	12.00



2023 ADELAIDE CROWS - KICKS PER GAME LEADERS

Rank	Name	Games	Average
1	Jordan Dawson	13	17.15
2	Brodie Smith	12	14.75
3	Josh Worrell	2	13.50
4	Chayce Jones	11	13.00
5	Rory Laird	13	12.15
6	Mitchell Hinge	12	11.58
7	Josh Rachele	13	11.23
8	Lachlan Sholl	12	11.08
9	Rory Sloane	13	10.85
10	Wayne Milera	12	10.08
11	Izak Rankine	13	9.92
12	Ben Keays	13	9.85
13	Jake Soligo	13	9.62
14	Lachlan Murphy	12	9.33
15	Taylor Walker	12	9.08
16	Tom Doedee	11	8.36
17	Luke Pedlar	12	8.25
18	Darcy Fogarty	11	8.00
19	Patrick Parnell	4	7.75
20	Max Michalanney	13	7.15
21	Nick Murray	12	6.92
22	Sam Berry	4	6.75
23	Ned McHenry	7	6.71



2023 ADELAIDE CROWS - GOALS PER GAME LEADERS

Rank	Name	Games	Average
1	Taylor Walker	12	3.17
2	Darcy Fogarty	11	1.91
3	Izak Rankine	13	1.85
4	Luke Pedlar	12	1.33
5	Josh Rachele	13	1.23
6	Riley Thilthorpe	11	1.09
7	Lachlan Gollant	3	1.00
7	Shane McAdam	1	1.00
9	Ben Keays	13	0.69
10	Jake Soligo	13	0.46
11	Chayce Jones	11	0.45
12	Ned McHenry	7	0.43
13	Lachlan Murphy	12	0.42
14	Jordan Dawson	13	0.38
15	Elliott Himmelberg	3	0.33
15	Lachlan Sholl	12	0.33
17	Rory Sloane	13	0.31
18	Brodie Smith	12	0.17

Australian Boating College South Australia

South Australian Boat & PWC Licence Course

Boat licence sessions, we educate you, assess you and issue you with a certificate that you can swap at Service SA for your boat licence.. **in just 3 hours**!

"It's As Easy As ABC..."

Fundraiser events and private sessions available

VENUE LOCATIONS

Adelaide metropolitan and regional South Australia

🕓 0487 684 988 🌐 www.abcboating.com 🛛 sa@abcboating.com

The second

South Australian Footballer Magazine - Your weekly BIBLE of South Australian Football

P0214S





Rank	Name	Games	Average
1	Jordan Dawson	13	109.92
2	Rory Laird	13	106.85
3	Reilly O'Brien	13	89.23
4	Rory Sloane	13	79.23
5	Brodie Smith	12	79.17
6	Josh Rachele	13	77.23
7	Ben Keays	13	76.08
8	Josh Worrell	2	73.50
9	Izak Rankine	13	73.38
10	Taylor Walker	12	72.83
11	Lachlan Sholl	12	71.42
12	Chayce Jones	11	69.73
13	Jake Soligo	13	67.00
14	Wayne Milera	12	66.08
15	Lachlan Murphy	12	64.83
16	Mitchell Hinge	12	63.08
17	Darcy Fogarty	11	61.27
18	Luke Pedlar	12	60.08
19	Riley Thilthorpe	11	56.36
20	Tom Doedee	11	55.55
21	Max Michalanney	13	52.54
22	Sam Berry	4	49.25
23	Elliott Himmelberg	3	46.00



2023 ADELAIDE CROWS - SUPERCOACH SCORE PER GAME LEADERS

	Rank	Name	Games	Average
	1	Jordan Dawson	13	115.23
	2	Rory Laird	13	115.15
	3	Reilly O'Brien	13	94.62
	4	Josh Worrell	2	91.00
	5	Rory Sloane	13	85.69
	6	Taylor Walker	12	83.33
	7	Izak Rankine	13	82.15
	8	Brodie Smith	12	82.00
	9	Josh Rachele	13	80.62
	10	Chayce Jones	11	77.64
	11	Wayne Milera	12	76.00
	11	Ben Keays	13	76.00
	13	Lachlan Sholl	12	75.33
/	14	Mitchell Hinge	12	74.08
1	15	Jake Soligo	13	73.38
	16	Lachlan Murphy	12	70.50
	17	Darcy Fogarty	11	70.27
	18	Tom Doedee	11	68.09
		and the second sec		



ENJOY ON REAL ES ΤF

from a family owned business with the same trusted professionals operating across our three offices

CITY

ADELAIDE

SOUTHCOAST

08 8556 6001 161 ESPLANADE, ALDINGA BEACH

08 7521 9600 207 FROME STREET,

South Australian Footballer Magazine - Your weekly BIBLE of South Australian Football

NORTHEAST 08 7521 9600

1/504 GRAND JUNCTION RD, NORTHFIELD

WE WONT MISS THE MARK

With access to a wide range of insurance covers, let MGA keep you ahead of the game with sourcing and comparing policies

> MGA Offices Australia wide

www.mga.com

MGA Insurance Brokers Pty Ltd ABN: 29 008 096 277 AFSL: 244601

- Property Business Motor Strata Marine
- Livestock Farm Crop General Liability
- Management Liability Professional Indemnity
- Crime Cyber Liability + many more risks covered

Call us for a quote 8291 2300



STANDING BY YOU

GO 2 COACH[®] Training made easy!

> For Clubs, School & individual coaches

1.

2.

3.

4.

U8 - U18s, 20+ weeks of suggested training programs. Developed & endorsed by professional athletes & coaches

Focus on FUNdamentals with videos & animations to engage players

Clubs & schools ability to create their own unique training programs & allocate these directly to coaches

5. Monthly & Annual subscription, starting from \$2.70 per user per week

Have a look around

GO 2 COACH



Abbey

Holmes

www.go2coach.com.au






2023 PORT ADELAIDE - TACKLES PER GAME LEADERS

Rank	Name	Games	Average
1	Willem Drew	14	6,43
-			
2	Connor Rozee	14	4.64
3	Oliver Wines	14	3.79
4	Darcy Byrne-Jones	13	3.69
5	Scott Lycett	10	3.50
5	Brynn Teakle	4	3.50
7	Jason Horne-Francis	14	3.29
8	Jackson Mead	5	3.20
9	Dan Houston	14	3.14
10	Zak Butters	14	3.07
10	Sam Powell-Pepper	14	3.07
12	Jed McEntee	11	3.00
13	Travis Boak	11	2.82
14	Willie Rioli	11	2.73
15	Miles Bergman	14	2.50
16	Todd Marshall	11	2.36
17	Charlie Dixon	9	2.33
18	Ryan Burton	11	2.18
19	Kane Farrell	12	2.08
20	Jase Burgoyne	2	2.00
20	Jeremy Finlayson	12	2.00
20	Tom Clurey	1	2.00
	Xavier Duursma	7	
23	Advier Duursina	/	1.86



2023 PORT ADELAIDE - EFFECTIVE DISPOSALS PER GAME LEADERS

				ł.
Rank	Name	Games	Average	
1	Zak Butters	14	19.14	
2	Dan Houston	14	17.79	
3	Connor Rozee	14	17.36	
4	Oliver Wines	14	16.36	
5	Jason Horne-Francis	14	12.93	
6	Dylan Williams	11	12.91	
7	Travis Boak	11	12.73	
8	Kane Farrell	12	12.50	
9	Willem Drew	14	11.50	
10	Xavier Duursma	7	11.00	
11	Ryan Burton	11	10.45	
12	Darcy Byrne-Jones	13	9.54	
13	Miles Bergman	14	9.43	
13	Sam Powell-Pepper	14	9.43	
15	Aliir Aliir	14	9.36	
16	Trent McKenzie	12	9.33	
17	Quinton Narkle	1	9.00	
17	Riley Bonner	9	9.00	
	and a start the start	1000		



credencebookkeepingservices.com.au

2/370 Main South Road, Morphett Vale

	myob
 Payroll services including STP, 	
superannuation, Workcover	

reconciliations

- BAS quarterly and IAS monthly lodgements
- Setting up new cloud based accounting systems
- Maintaining all records to Profit & Loss and Trial Balance reporting

08 8384 4279 Or 0408 486 117 📞 linda@credencebookkeepingservices.com.au Get in touch for a free no obligation discussion to see how I can assist your business.

(1) quickbooks



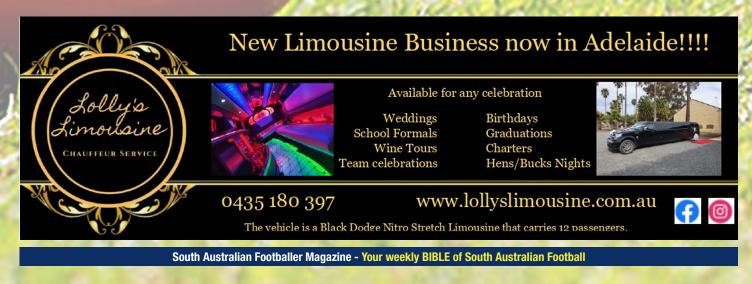
2023 PORT ADELAIDE - SCORE INVOLVEMENTS PER GAME LEADERS

Rank	Name	Games	Average
1	Jeremy Finlayson	12	6.83
2	Connor Rozee	14	6.79
3	Zak Butters	14	6.71
4	Charlie Dixon	9	6.67
5	Mitch Georgiades	2	6.50
6	Darcy Byrne-Jones	13	5.85
7	Sam Powell-Pepper	14	5.43
8	Jason Horne-Francis	14	5.36
9	Willie Rioli	11	5.18
10	Dan Houston	14	5.14
11	Quinton Narkle	1	5.00
12	Todd Marshall	11	4.64
13	Willem Drew	14	4.57
14	Travis Boak	11	4.55
15	Oliver Wines	14	4.36
16	Scott Lycett	10	4.30
17	Riley Bonner	9	3.78
18	Jed McEntee	11	3.73
19	Ollie Lord	6	3.67
20	Brynn Teakle	4	3.50
21	Lachlan Jones	6	3.33
22	Ryan Burton	11	3.09
22	Dylan Williams	11	3.09



2023 PORT ADELAIDE - CLEARANCES PER GAME LEADERS

Rank	Name	Games	Average
1	Jason Horne-Francis	14	5.21
2	Zak Butters	14	4.57
3	Scott Lycett	10	4.50
4	Willem Drew	14	4.07
5	Oliver Wines	14	3.93
6	Connor Rozee	14	3.64
7	Dan Houston	14	2.64
8	Travis Boak	11	1.91
9	Brynn Teakle	4	1.75
10	Xavier Duursma	7	1.71
11	Jeremy Finlayson	12	1.67
12	Sam Powell-Pepper	14	1.43
12	Miles Bergman	14	1.43
14	Charlie Dixon	9	1.00
14	Jackson Mead	5	1.00
14	Tom Clurey	1	1.00
17	Willie Rioli	11	0.91
18	Riley Bonner	9	0.89





2023 PORT ADELAIDE - CONTESTED POSSESSIONS PER GAME LEADERS

Rank	Name	Games	Average
1	Zak Butters	14	11.07
2	Oliver Wines	14	10.29
3	Jason Horne-Francis	14	9.64
4	Charlie Dixon	9	8.89
5	Connor Rozee	14	8.86
6	Willem Drew	14	8.21
7	Scott Lycett	10	7.30
8	Sam Powell-Pepper	14	7.00
8	Dan Houston	14	7.00
10	Xavier Duursma	7	6.57
11	Aliir Aliir	14	6.29
12	Travis Boak	11	6.27
13	Jeremy Finlayson	12	6.08
14	Lachlan Jones	6	5.83
15	Brynn Teakle	4	5.75
16	Miles Bergman	14	5.71
17	Darcy Byrne-Jones	13	4.85
18	Dylan Williams	11	4.64
19	Mitch Georgiades	2	4.50
20	Willie Rioli	11	4.18
21	Ollie Lord	6	4.17
22	Jed McEntee	11	4.09
23	Quinton Narkle	1	4.00



2023 PORT ADELAIDE - METRES GAINED PER GAME LEADERS

Rank	Name	Games	Average
1	Connor Rozee	14	500.36
2	Dan Houston	14	484.50
3	Zak Butters	14	435.21
4	Kane Farrell	12	407.42
5	Dylan Williams	11	389.36
6	Ryan Burton	11	339.45
7	Miles Bergman	14	332.07
8	Jeremy Finlayson	12	302.83
9	Jason Horne-Francis	14	289.21
10	Oliver Wines	14	261.21
11	Travis Boak	11	243.27
12	Trent McKenzie	12	242.42
13	Willem Drew	14	237.43
14	Riley Bonner	9	235.67
15	Darcy Byrne-Jones	13	227.54
16	Sam Powell-Pepper	14	214.93
17	Xavier Duursma	7	212.29
18	Mitch Georgiades	2	208.00
	A REAL PROPERTY AND A REAL PROPERTY AND		





A conversation could change a life. Ask R U OK?

ruok.org.au/sport

Backed by 🙆 QBE | Foundation



2023 PORT ADELAIDE - EFFECTIVE DISPOSALS % PER GAME LEADERS

Rank	Name	Games	Average
1	Tom Clurey	1	100.00
2	Trent McKenzie	12	86.15
3	Jase Burgoyne	2	84.62
4	Kane Farrell	12	81.06
5	Dan Houston	14	80.61
6	Thomas Jonas	8	78.93
7	Aliir Aliir	14	78.92
8	Dylan Williams	11	78.48
9	Lachlan Jones	6	77.62
10	Xavier Duursma	7	76.98
11	Ryan Burton	11	75.13
12	Josh Sinn	3	75.05
13	Travis Boak	11	73.71
14	Riley Bonner	9	72.99
15	Scott Lycett	10	72.17
16	Jason Horne-Francis	14	70.69
17	Francis Evans	5	70.37
18	Zak Butters	14	70.34
19	Oliver Wines	14	70.03
20	Quinton Narkle	1	69.23
21	Willem Drew	14	69.11
22	Darcy Byrne-Jones	13	68.88
23	Connor Rozee	14	68.86



2023 PORT ADELAIDE - DISPOSALS PER GAME LEADERS

Rank	Name	Games	Average
1	Zak Butters	14	27.21
2	Connor Rozee	14	25.21
3	Oliver Wines	14	23.36
4	Dan Houston	14	22.07
5	Jason Horne-Francis	14	18.29
6	Travis Boak	11	17.27
7	Willem Drew	14	16.64
8	Dylan Williams	11	16.45
9	Kane Farrell	12	15.42
10	Miles Bergman	14	14.43
10	Sam Powell-Pepper	14	14.43
12	Xavier Duursma	7	14.29
13	Ryan Burton	11	13.91
14	Darcy Byrne-Jones	13	13.85
15	Jeremy Finlayson	12	13.75
16	Mitch Georgiades	2	13.50
17	Quinton Narkle	1	13.00
18	Riley Bonner	9	12.33



free in-home consultation

6428 000 990 0428 000 090

🕀 kitchenscene.com.au



2023 PORT ADELAIDE - KICKS PER GAME LEADERS

Rank	Name	Games	Average
1	Dan Houston	14	15.36
2	Connor Rozee	14	15.07
3	Zak Butters	14	14.29
4	Dylan Williams	11	12.55
5	Kane Farrell	12	11.92
6	Jason Horne-Francis	14	11.79
7	Ryan Burton	11	11.45
8	Jeremy Finlayson	12	10.67
9	Miles Bergman	14	10.29
10	Darcy Byrne-Jones	13	9.54
11	Trent McKenzie	12	9.00
11	Mitch Georgiades	2	9.00
13	Travis Boak	11	8.64
14	Riley Bonner	9	8.56
15	Aliir Aliir	14	8.43
15	Oliver Wines	14	8.43
17	Sam Powell-Pepper	14	7.93
18	Xavier Duursma	7	7.86
19	Willem Drew	14	7.50
20	Todd Marshall	11	7.18
21	Charlie Dixon	9	7.11
22	Quinton Narkle	1	7.00
23	Willie Rioli	11	6.36
			0.00



2023 PORT ADELAIDE - GOALS PER GAME LEADERS

	Rank	Name	Games	Average
	1	Jeremy Finlayson	12	2.33
	2	Quinton Narkle	1	2.00
	3	Todd Marshall	11	1.91
	4	Charlie Dixon	9	1.89
	5	Willie Rioli	11	1.27
	6	Sam Powell-Pepper	14	1.21
	7	Jed McEntee	11	1.00
	7	Mitch Georgiades	2	1.00
	9	Ollie Lord	6	0.83
	10	Connor Rozee	14	0.71
	11	Darcy Byrne-Jones	13	0.69
	12	Lachlan Jones	6	0.67
	12	Orazio Fantasia	3	0.67
11	14	Ryan Burton	11	0.64
100	14	Zak Butters	14	0.64
	16	Jason Horne-Francis	14	0.57
	17	Xavier Duursma	7	0.43
K. M.	18	Francis Evans	5	0.40



Our Services

Personalised Matching Cruising Australia is a personalised matching service for cruise holidays, providing tailored experiences to ensure your trip is as stress-free and enjoyable as possible.

VIP Assistance

VIP Assistance from Cruising Australia offers an unbeatable level of quality service and dedicated personal attention to make your cruise experience extra special.

Custom Bookings

Custom Booking service for your next cruise with Cruising Australia is the perfect way to make sure that your journey is stress-free and tailored to your individual needs.

Contact Us

enquiries@cruisingaustralia.au

Visit Us

🌐 cruisingaustralia.au



2023 PORT ADELAIDE - AFL FANTASY SCORE PER GAME LEADERS

Rank	Name	Games	Average
1	Connor Rozee	14	101.00
2	Zak Butters	14	98.29
3	Dan Houston	14	86.21
4	Oliver Wines	14	80.29
5	Jeremy Finlayson	12	78.58
6	Willem Drew	14	73.43
7	Charlie Dixon	9	71.00
8	Jason Horne-Francis	14	70.21
9	Travis Boak	11	66.55
10	Scott Lycett	10	65.70
11	Darcy Byrne-Jones	13	65.46
12	Miles Bergman	14	64.29
13	Dylan Williams	11	64.09
14	Sam Powell-Pepper	14	62.00
15	Mitch Georgiades	2	61.50
16	Ryan Burton	11	61.27
17	Todd Marshall	11	60.09
18	Kane Farrell	12	59.75
19	Brynn Teakle	4	58.75
20	Xavier Duursma	7	54.43
21	Quinton Narkle	1	53.00
22	Aliir Aliir	14	51.57
23	Willie Rioli	11	50.09



2023 PORT ADELAIDE - SUPERCOACH SCORE PER GAME LEADERS

Rank	Name	Games	Average
1	Zak Butters	14	110.43
2	Connor Rozee	14	106.50
3	Dan Houston	14	101.50
4	Charlie Dixon	9	92.11
5	Jeremy Finlayson	12	91.42
6	Oliver Wines	14	85.93
7	Willem Drew	14	82.93
8	Jason Horne-Francis	14	82.79
9	Scott Lycett	10	78.60
10	Aliir Aliir	14	74.21
11	Darcy Byrne-Jones	13	73.08
12	Kane Farrell	12	71.33
13	Travis Boak	11	71.18
14	Sam Powell-Pepper	14	70.36
15	Ryan Burton	11	70.18
16	Dylan Williams	11	67.64
17	Todd Marshall	11	67.55
18	Miles Bergman	14	66.64
	and the second sec		





SA Family-owned business operating for 20 years now. We cater to the services below, where we tailor your needs to suit your requirements and budget. Call us today to discuss how we can help you, for your home or business

- Network cabling and certification on all data products
- Optical fibre cabling systems
- Security & Access control
- CCTV systems for the home and business
- MATV systems for the home and business
 - Nurse call systems





sales@mrcomms.com.au

OPTUS **Business Centre Adelaide South**



Local small to medium business specialists, committed to helping Adelaide businesses say 40.3 more often.

之 1300 151 363 🛛 🔀



obcadelaidesouth@optus.com.au

www.optus.com.au/business/business-centre/south-adelaide

LEGAL DISCLAIMERS COVERING ALL MATTERS

Stralia Sports.Com Pty Ltd it's directors and staff respect the work of photographers and will never knowingly publish photos that are Copyright © We request and demand that any photos sent in, are not subject to Copyright ©. None of the above mentioned employees, directors or staff, will be held legally accountable for any photos sent to us for Copyright © breaches, as it is impossible to know to exact origins of any photo unless marked accordingly or with a watermark. If any photos are Copyright © then advise our office, and we will remove them immediately from our publications.

This entire publication is totally independent of each football league featured. All writers have their photos with the stories they write and they alone take full legal responsibility for any slanderous or defaming content. Stralia Sports.Com Pty Ltd its owners and editor will not be held legally responsible for any such legal claims. The responsibility lies with the writer concerned.

Copyright © No part of this publication may be reproduced, copied, printed or stored in a retrieval system, without the "written permission" of the publisher. Opinions expressed in "The South Australian Footballer" "The South Australian Adelaide Footballer" and "The South Australian Country Footballer" "The South Australian Women's Footballer" are not necessarily those of Stralia Sports.Com Pty Ltd the staff, owners, director or publisher. We believe all information and material produced in these publications is accurate, but gives no warranty in relation thereto and disclaims all liability for claims against the staff, owner, editor, media manager, directors, of "Stralia Sports.Com Pty Ltd or it's employees, agents, or any other person, which may rise from any person acting on the material contained herein.

DO NOT OPEN OR READ THIS MAGAZINE OR USE THE WEBSITE AT www.safootballer.com.au UNLESS YOU HAVE THE CORRECT SOFTWARE AND APPROPRIATE PRECAUTIONS IN PLACE TO PREVENT ANY SOFTWARE OR HARDWARE DAMAGE TO ANY COMPUTER, TABLET, MOBILE PHONE OR ANY DEVICE, FROM ANY SOFTWARE DAMAGE DUE TO DESTRUCTIVE VIRUSES, DESTRUCTIVE WORMS OR SIMILAR.

Stralia Sports.Com Pty Ltd or its directors, owners, managers and writers, disclaim all responsibility and all liability without limitation for all expenses, losses, damages and costs that any person, or any company or business may incur, as a result of the material published in this publication, or on the website, or from any direct linking which occurs in the publication or on the website.