THE SOUTH AUSTRALIAN FOTBALLER

THURSDAY, JULY 20th, 2023

Volume 15/11

T-PORTS

REAL LOCAL FOOTY LIVES HERE THIS WEEK'S SOUTH AUSTRALIAN FOOTBALLER MAGAZINE IS PROUDLY BROUGHT TO YOU BY IMS FENCING & IM'S PAVING



A huge HANGER from Unley Jets player JAKE SUTCLIFFE last week against Scotch OC

Photo Credit John Camens



YOUR LOCAL TRUSTED BUSINESS ADVISORS

At **Optus Business Centre Adelaide South** we tailor the right solutions to support your business needs. As local business owners ourselves, we're committed to helping your business grow. We understand your business, offering professional advice, technology expertise and comprehensive whole of business solutions.



JIM'S FENCING IS A TRUSTED NAME THAT CAN HELP WITH ALL OF YOUR FENCING NEEDS

Jim Sencing

131 546

SERVICES OFFERED:

- Fencing Repairs
- Pool Safety Inspections
- Noise Reduction Fencing
- Gate Installations
- Feature Fencing

- Boundary Fencing
- Housing Estate Fencing
- Insurance Fencing Services
- Pool Fencing
- Plus more

We are also looking for franchisees and provide full training to get you started in you're own business

🔇 131 546 🌐 https://jimsfencing.com.au/



THE SOUTH AUSTRALIAN FOOTBALLER WORKS WITH THE FINEST JOURNALISTS AND WRITERS IN AUSTRALIA AND SOUTH AUSTRALIA EACH WEEK. WE ALSO HAVE THE BEST MEDIA TALENT, FILM MAKERS, VIDEOGRAPHERS AND PHOTOGRAPHERS IN THE STATE. IN 2023, WE HAVE SOME OF THE FINEST AND MOST KNOWLEDGEABLE PEOPLE IN AUSTRALIAN FOOTBALL BRINGING YOU OUR DIVERSE RANGE OF MEDIA PLATFORMS.



Aidan Oliver **Blake Flanagan** Carla Rooke **Chris Knapp Donald Andrews Grace Smallacombe** Jesse Miller Jordan McKenna Kate Vollebregt **Kristie McDonald Liam Sheedy Mike Teakle** Peter Woolford **Ross Brokensha** Samantha Field **Tyler Maund**

Annette Alvey Brad Bowman Catherine Salcedo Craig Smith Eliza Montgomery Jakob Matheson **Jo Franklin Juan Pablo** Kayla Hamilton **Lachy Jones Madison McCarthy Nick Cosmai Poppy Moyle-Read** Sabrina Scuteri Samuel Cannadine Wilson McShane

WWW.DANDRVAPE.COM.AU

Austinn Lane Bradley Poole Chook Greer Dave Jordan **Fraser Edginton Jamie Edwards Jo McPharlin Justin White** Kira Aswegen **Lochie Evans Madison Stanley Nicholas Smith Rod Hicks** Sam Furler **Tania Nicholas** Zalia Page

MANAGING EDITOR Luke Hosie

Editor in Chief Samuel Cannadine

Office Manager and Accounts Website/Communications Lyka Ituralba

> **Graphic Design/Artists** Luke Hosie April Basubas Jo Elmer Roldan

Social Media Content and Marketing Luke Hosie, Jo Elmer Roldan,

Leslie Ituralba, Rejoice dela Pena Team of Students from the University

Photographers

Thanking the myriad of amateur photographers from around South Australia, plus our professional photographers: Ursula Montgomerie, Matthew Long, Bron Pahl, Grant Schwartzkopff, Kyran Cocks, Steve Walters, Hannah Howard, On-the-ball Media, Kate Carraill, **K8** Photographics, Simon Passehl

ALL LEGAL DISCLAIMERS ARE ON THE BACK COVER

Vape

KITCHEN



TO RECEIVE 10% OFF YOUR ORDER USE ONLINE DISCOUNT CODE #SAFOOTBALLER

isports. COACHING 51% 55% TECHNOLOGY 58% Our software help guide the continual growth All Q1of athletes and teams Duration nd iSports was a integral part of our 2021 QAFL Premiership allowing coaches and players access to 3:26 match statistics, player statistics and video reviews. Matt Littlechild - Broadbeach Cats Football Manager 0:01 74 iSports statistics and coaching software played an integral part in our 2021 AFLW Premiership success. The statistics that we could easily link to game vision helped us with the development of our players. Breeanna Brock - Brisbane Lions AFLW CEO iSports products helped us grow the groups football knowledge via the coding they provided and also our High-Performance staff's ability to manage players through their software which included monitoring wellness. Nick Malceski - Labrador Tigers Coach **VIDEO ANALYSER** Our PRODUCTS AFL ROTATIONS - STATE & PRO TEAM AFL ROTATIONS - COMMUNITY **REMOTE ANALYST SERVICE** ATHLETE MANAGEMENT/WELLNESS FOR MORE INFO : 0412427800

OR VISIT US : WWW.ISPORTS.NET.AU

ATT COACHES Records and Statistics

	Coach	Games	Wins	Losses	Draws	Win %
1	Alastair Clarkson	399	230	165	4	57.60%
2	Chris Scott	303	209	91	3	69.00%
3	John Longmire	300	184	113	3	61.30%
4	Ross Lyon	322	181	136	5	56.20%
5	Ken Hinkley	241	145	96	0	60.20%
6	Adam Simpson	220	117	102	1	53.20%
7	Brad Scott	228	115	113	0	50.40%
8	Luke Beveridge	200	113	87	0	56.50%
9	Simon Goodwin	152	88	63	1	57.90%
10	Chris Fagan	153	85	68	0	55.60%
11	Michael Voss	147	62	83	2	42.20%
12	Justin Longmuir	78	38	39	1	48.70%
13	Craig McRae	42	32	10	0	76.20%
14	Matthew Nicks	77	26	51	0	33.80%
15	Sam Mitchell	39	13	26	0	33.30%
16	Adam Kingsley	17	9	8	0	52.90%
17	Andrew McQualter	7	5	2	0	71.40%
18	Steven King	1	1	0	0	100.00%

STATE'S TOP FOOTBALL STORIES UNDER ONE ROOF!



GARDEN MASTER THE HOME OF QUALITY SHEDS

(08) 8297 3666

www.gardenmaster.net.au admin@gardenmaster.net.au ' Lindfield Ave, Edwardstown

AIFI at a Glance

AFL THIS W	EEK'S GAMES · VENU	ES - LOCAL TIMES
Date	Competing teams	Venue
Fri 21 Jul 7:50pm	Essendon v Western Bulldogs	Marvel Stadium
Sat 22 Jul 1:45pm	Richmond v Hawthorn	MCG
Sat 22 Jul 2:10pm	Carlton v West Coast	Marvel Stadium
Sat 22 Jul 4:35pm	Brisbane v Geelong	Gabba
Sat 22 Jul 5:40pm	Fremantle v Sydney	Optus Stadium
Sat 22 Jul 7:10pm	Port Adelaide v Collingwood	Adelaide Oval
Sun 23 Jul 1:10pm	GWS v Gold Coast	Manuka Oval
Sun 23 Jul 3:20pm	Melbourne v Adelaide	MCG
Sun 23 Jul 4:40pm	St Kilda v North Melbourne	Marvel Stadium

Get your FREE copy of the SA Footballer emailed to you each week

CLICK HERE TO SUBSCRIBE FOR FREE

	2023	AFL -	PREN	MERSI	HIP TA	BLE		2023	AFL - LEADING GO	ALKICKER	5 - 1
	Team	Pts	Р	w	L	D	%	Rank	Player	Team	Goals
1	Magpies	60	17	15	2	0	138.96	1	Charlie Curnow	Blues	3
2	Power	56	17	14	3	0	114.65	2	Taylor Walker	Crows	2
3	Lions	48	17	12	5	0	130.42	3	Tom Hawkins	Cats	5
4	Demons	44	17	11	6	0	125.12	3	Nick Larkey	Kangaroos	1
5	Cats	38	17	9	7	1	122.86	5	Oscar Allen	Eagles	3
6	Saints	36	17	9	8	0	104.29	5		Lions	2
7	Bulldogs	36	17	9	8	0	103.53		Joe Daniher		_
8	Bombers	36	17	9	8	0	101.17	5	Toby Greene	Giants	3
9	Giants	36	17	9	8	0	99.43	8	Jeremy Cameron	Cats	1
10	Blues	34	17	8	8	1	111.36	9	Charlie Cameron	Lions	2
11	Tigers	34	17	8	8	1	99.78	10	Aaron Naughton		3
12	Crows	32	17	8	9	0	114.75			Bulldogs	
13	Suns	32	17	8	9	0	94.59	11	Ben King	Suns	0
14	Swans	30	17	7	9	1	110.34	11	Kyle Langford	Bombers	1
15	Dockers	28	17	7	10	0	89.25	13	Izak Rankine	Crows	0
16	Hawks	20	17	5	12	0	77.27				-
17	Kangaroos	8	17	2	15	0	65.75	13	Jeremy Finlayson	Power	0
18	Eagles	4	17	1	16	0	48.83	13	Brody Mihocek	Magpies	0

2023 AFL 'MOST DISPOSALS PER GAME' LEADERS BOARD

Rank	Player	Team	Games	Disposals for Last Game	Average
1	Nick Daicos	Magpies	17	36 v Fremantle, Round 18	33.35
2	Clayton Oliver	Demons	10	30 v Port Adelaide, Round 10	33.00
3	Darcy Parish	Bombers	12	24 v Geelong, Round 18	32.00
4	Tom Green	Giants	15	17 v Hawthorn, Round 17	31.13
5	Tim Taranto	Tigers	17	27 v West Coast, Round 18	30.88
6	Caleb Serong	Dockers	16	24 v Carlton, Round 17	30.62
7	Adam Treloar	Bulldogs	13	33 v Sydney, Round 18	29.38
8	Sam Walsh	Blues	13	23 v Port Adelaide, Round 18	28.92
9	Andrew Brayshaw	Dockers	17	30 v Collingwood, Round 18	28.76
9	Jack Sinclair	Saints	17	23 v Gold Coast, Round 18	28.76



-

	2	2	3	
SEA	S	G		ES

		A second s		
Desc	Date		Opponent	Venue
Round	1 Sun	19 Mar 1:10pm	Giants	Giants Stadium
Round	2 Sat 2	25 Mar 4:05pm	Tigers	Adelaide Oval
Round	3 Sat 1	Apr 7:00pm	Power	Adelaide Oval
Round	4 Sat 8	B Apr 1:15pm	Dockers	Adelaide Oval
Round	l 5 Thu ⁻	13 Apr 7:10pm	Blues	Adelaide Oval
Round	l 6 Sun 2	23 Apr 1:10pm	Hawks	UTAS Stadium
Round	7 Sun 3	30 Apr 4:10pm	Magpies	Adelaide Oval
Round	l 8 Sat 6	6 May 2:10pm	Cats	GMHBA Stadium
Round	l 9 Sun ⁻	14 May 12:40pm	Saints	Adelaide Oval
Round	l 10 Sat 2	20 May 2:10pm	Bulldogs	Mars Stadium
Round	l 11 Sun (28 May 4:10pm	Lions	Adelaide Oval
Round	l 12 Sat 3	3 Jun 7:00pm	Suns	TIO Stadium
Round	l 13 Sat 1	0 Jun 4:05pm	Eagles	Adelaide Oval
Round	l 15 Sun 2	25 Jun 1:10pm	Magpies	MCG
Round	l 16 Sat 1	Jul 1:15pm	Kangaroos	Adelaide Oval
Round	17 Sun	9 Jul 3:20pm	Bombers	Marvel Stadium
Round	l 18 Sat 1	5 Jul 7:10pm	Giants	Adelaide Oval
Round	l 19 Sun 2	23 Jul 3:20pm	Demons	MCG
Round	20 Sat 2	9 Jul 7:10pm	Power	Adelaide Oval
Round	21 Sat 5	i Aug 1:40pm	Suns	Adelaide Oval
Round	22 Sat 1	2 Aug 4:35pm	Lions	Gabba
Round	l 23 Sat 1	9 Aug 7:10pm	Swans	Adelaide Oval
Round	24 Fri 2	5 Aug 12:00pm	Eagles	Optus Stadium

THE SOUTH AUSTRALIAN FOTBALLER



ENJOY A Fresh ake ON REAL ESTATE

from a family owned business with the same trusted professionals operating across our three offices

SOUTHCOAST 08 8556 6001 161 ESPLANADE, ALDINGA BEACH CITY 08 7521 9600 207 FROME STREET, ADELAIDE NORTHEAST 08 7521 9600

1/504 GRAND JUNCTION RD, NORTHFIELD



2023 SPONSOR PARTNERSHIPS

BRAND SPORTS DESIGNS ARE A LEADER IN SPORTS Photography and design and will create a generous sponsorship package that can be monetary, goods or both. We want to help your club in anyway we can.

ALL OF CLUB POSTER



It's a partnership with the most generous sponsorship packages in the market with agreed fixed amounts paid and not tied into sales volumes. WWW.brandsportsdesigns.com.au

admin@brandsportsdesigns.com.au

mobile 0439364437

Phuket Footy Tournament Tour

Open Age Women's & Over 35's Men's

SAT, 2nd December Playing at the World Famous, Alan Cook Ground

Packages Booked 5 & 7 Night Accommodation

The tournament is organised by the Thailand Tigers, having built an enormous reputation for the Thailand experience they create for those who attend this yearly event.

Something that will take your breath away and create incredible memories, shared between the closely connected Masters Footy Fellas and Open Age Women that are part of the Southern Slugs Football Club.

For Tour Details, contact:

eter (1) offield

southernslugsaussierules@gmail.com





	SI
Desc	D
Round 1	Sa
Round 2	Sa
Round 3	Sa
Round 4	Sa
Round 5	Sa
Round 6	Sa
Round 7	Fr
Round 8	Sı
Round 9	Sa
Round 10	Fr
Round 11	Sı
Round 12	Sa
Round 13	Fr
Round 14	Tł
Round 16	Sa
Round 17	Sa
Round 18	Sa
Round 19	Sa
Round 20	Sa
Round 21	Sa
Round 22	Sı
Round 23	Sı
Round 24	Fr
THE	S

BOOK NOW

SEASON GAMES

DescDateOpponentVenueRound 1Sat 18 Mar 4:05pmLionsAdelaide OvalRound 2Sat 25 Mar 1:45pmMagpiesMCGRound 3Sat 1 Apr 7:00pmCrowsAdelaide OvalRound 4Sat 8 Apr 7:30pmSwansSCGRound 5Sat 15 Apr 7:20pmBulldogsAdelaide OvalRound 6Sat 22 Apr 1:15pmEaglesAdelaide OvalRound 7Fri 28 Apr 7:50pmSaintsMarvel StadiumRound 8Sun 7 May 12:40pmBombersAdelaide OvalRound 9Sat 13 May 2:10pmKangaroosBlundstone ArenaRound 10Fri 19 May 7:20pmDemonsAdelaide OvalRound 11Sun 28 May 1:10pmTigersMCGRound 12Sat 3 Jun 1:15pmHawksAdelaide OvalRound 13Fri 9 Jun 7:50pmBulldogsMarvel StadiumRound 14Thu 15 Jun 7:10pmCatsAdelaide OvalRound 15Sat 1 Jul 7:25pmBombersMCGRound 17Sat 8 Jul 7:10pmSunsAdelaide OvalRound 18Sat 15 Jul 4:35pmBluesMarvel StadiumRound 19Sat 22 Jul 7:10pmCrowsAdelaide OvalRound 20Sat 29 Jul 7:10pmCrowsAdelaide OvalRound 21Sat 5 Aug 7:25pmCatsGMHBA StadiumRound 22Sun 13 Aug 4:10pmGiantsAdelaide OvalRound 23Sun 20 Aug 2:40pmDockersOptus StadiumRound 24Fri 25 Aug 12:00pmTigers <td< th=""><th></th><th></th><th></th><th></th></td<>				
Round 2Sat 25 Mar 1:45pmMagpiesMCGRound 3Sat 1 Apr 7:00pmCrowsAdelaide 0valRound 4Sat 8 Apr 7:30pmSwansSCGRound 5Sat 15 Apr 7:20pmBulldogsAdelaide 0valRound 6Sat 22 Apr 1:15pmEaglesAdelaide 0valRound 7Fri 28 Apr 7:50pmSaintsMarvel StadiumRound 8Sun 7 May 12:40pmBombersAdelaide 0valRound 9Sat 13 May 2:10pmKangaroosBlundstone ArenaRound 10Fri 19 May 7:20pmDemonsAdelaide 0valRound 11Sun 28 May 1:10pmTigersMCGRound 12Sat 3 Jun 1:15pmHawksAdelaide 0valRound 13Fri 9 Jun 7:50pmBulldogsMarvel StadiumRound 14Thu 15 Jun 7:10pmCatsAdelaide 0valRound 15Sat 1 Jul 7:25pmBombersMCGRound 16Sat 1 Jul 7:25pmBombersMCGRound 17Sat 8 Jul 7:10pmSunsAdelaide 0valRound 18Sat 15 Jul 4:35pmBluesMarvel StadiumRound 19Sat 22 Jul 7:10pmCrowsAdelaide 0valRound 20Sat 29 Jul 7:10pmCrowsAdelaide 0valRound 21Sat 5 Aug 7:25pmCatsGMHBA StadiumRound 22Sun 13 Aug 4:10pmGiantsAdelaide 0valRound 23Sun 20 Aug 2:40pmDockersOptus Stadium	Desc	Date	Opponent	Venue
Round 3Sat 1 Apr 7:00pmCrowsAdelaide OvalRound 4Sat 8 Apr 7:30pmSwansSCGRound 5Sat 15 Apr 7:20pmBulldogsAdelaide OvalRound 6Sat 22 Apr 1:15pmEaglesAdelaide OvalRound 7Fri 28 Apr 7:50pmSaintsMarvel StadiumRound 8Sun 7 May 12:40pmBombersAdelaide OvalRound 9Sat 13 May 2:10pmKangaroosBlundstone ArenaRound 10Fri 19 May 7:20pmDemonsAdelaide OvalRound 11Sun 28 May 1:10pmTigersMCGRound 12Sat 3 Jun 1:15pmHawksAdelaide OvalRound 13Fri 9 Jun 7:50pmBulldogsMarvel StadiumRound 14Thu 15 Jun 7:10pmCatsAdelaide OvalRound 15Sat 1 Jul 7:25pmBombersMCGRound 16Sat 1 Jul 7:25pmBombersMCGRound 17Sat 8 Jul 7:10pmSunsAdelaide OvalRound 18Sat 15 Jul 4:35pmBluesMarvel StadiumRound 19Sat 22 Jul 7:10pmCrowsAdelaide OvalRound 20Sat 29 Jul 7:10pmCrowsAdelaide OvalRound 21Sat 5 Aug 7:25pmCatsGMHBA StadiumRound 22Sun 13 Aug 4:10pmGiantsAdelaide OvalRound 23Sun 20 Aug 2:40pmDockersOptus Stadium	Round 1	Sat 18 Mar 4:05pm	Lions	Adelaide Oval
Round 4Sat 8 Apr 7:30pmSwansSCGRound 5Sat 15 Apr 7:20pmBulldogsAdelaide OvalRound 6Sat 22 Apr 1:15pmEaglesAdelaide OvalRound 7Fri 28 Apr 7:50pmSaintsMarvel StadiumRound 8Sun 7 May 12:40pmBombersAdelaide OvalRound 9Sat 13 May 2:10pmKangaroosBlundstone ArenaRound 10Fri 19 May 7:20pmDemonsAdelaide OvalRound 11Sun 28 May 1:10pmTigersMCGRound 12Sat 3 Jun 1:15pmHawksAdelaide OvalRound 13Fri 9 Jun 7:50pmBulldogsMarvel StadiumRound 14Thu 15 Jun 7:10pmCatsAdelaide OvalRound 16Sat 1 Jul 7:25pmBombersMCGRound 17Sat 8 Jul 7:10pmSunsAdelaide OvalRound 18Sat 15 Jul 4:35pmBluesMarvel StadiumRound 19Sat 22 Jul 7:10pmCrowsAdelaide OvalRound 20Sat 29 Jul 7:10pmCrowsAdelaide OvalRound 21Sat 5 Aug 7:25pmCatsGMHBA StadiumRound 22Sun 13 Aug 4:10pmGiantsAdelaide OvalRound 23Sun 20 Aug 2:40pmDockersOptus Stadium	Round 2	Sat 25 Mar 1:45pm	Magpies	MCG
Round 5Sat 15 Apr 7:20pmBulldogsAdelaide OvalRound 6Sat 22 Apr 1:15pmEaglesAdelaide OvalRound 7Fri 28 Apr 7:50pmSaintsMarvel StadiumRound 8Sun 7 May 12:40pmBombersAdelaide OvalRound 9Sat 13 May 2:10pmKangaroosBlundstone ArenaRound 10Fri 19 May 7:20pmDemonsAdelaide OvalRound 11Sun 28 May 1:10pmTigersMCGRound 12Sat 3 Jun 1:15pmHawksAdelaide OvalRound 13Fri 9 Jun 7:50pmBulldogsMarvel StadiumRound 14Thu 15 Jun 7:10pmCatsAdelaide OvalRound 16Sat 1 Jul 7:25pmBombersMCGRound 17Sat 8 Jul 7:10pmSunsAdelaide OvalRound 18Sat 15 Jul 4:35pmBluesMarvel StadiumRound 19Sat 22 Jul 7:10pmCrowsAdelaide OvalRound 20Sat 29 Jul 7:10pmCrowsAdelaide OvalRound 21Sat 5 Aug 7:25pmCatsGMHBA StadiumRound 22Sun 13 Aug 4:10pmGiantsAdelaide OvalRound 23Sun 20 Aug 2:40pmDockersOptus Stadium	Round 3	Sat 1 Apr 7:00pm	Crows	Adelaide Oval
Round 6Sat 22 Apr 1:15pmEaglesAdelaide OvalRound 7Fri 28 Apr 7:50pmSaintsMarvel StadiumRound 8Sun 7 May 12:40pmBombersAdelaide OvalRound 9Sat 13 May 2:10pmKangaroosBlundstone ArenaRound 10Fri 19 May 7:20pmDemonsAdelaide OvalRound 11Sun 28 May 1:10pmTigersMCGRound 12Sat 3 Jun 1:15pmHawksAdelaide OvalRound 13Fri 9 Jun 7:50pmBulldogsMarvel StadiumRound 14Thu 15 Jun 7:10pmCatsAdelaide OvalRound 15Sat 1 Jul 7:25pmBombersMCGRound 16Sat 1 Jul 7:25pmBombersMCGRound 17Sat 8 Jul 7:10pmSunsAdelaide OvalRound 18Sat 15 Jul 4:35pmBluesMarvel StadiumRound 20Sat 29 Jul 7:10pmCrowsAdelaide OvalRound 21Sat 5 Aug 7:25pmCatsGMHBA StadiumRound 22Sun 13 Aug 4:10pmGiantsAdelaide OvalRound 23Sun 20 Aug 2:40pmDockersOptus Stadium	Round 4	Sat 8 Apr 7:30pm	Swans	SCG
Round 7Fri 28 Apr 7:50pmSaintsMarvel StadiumRound 8Sun 7 May 12:40pmBombersAdelaide OvalRound 9Sat 13 May 2:10pmKangaroosBlundstone ArenaRound 10Fri 19 May 7:20pmDemonsAdelaide OvalRound 11Sun 28 May 1:10pmTigersMCGRound 12Sat 3 Jun 1:15pmHawksAdelaide OvalRound 13Fri 9 Jun 7:50pmBulldogsMarvel StadiumRound 14Thu 15 Jun 7:10pmCatsAdelaide OvalRound 16Sat 1 Jul 7:25pmBombersMCGRound 17Sat 8 Jul 7:10pmSunsAdelaide OvalRound 18Sat 15 Jul 4:35pmBluesMarvel StadiumRound 19Sat 22 Jul 7:10pmCrowsAdelaide OvalRound 20Sat 29 Jul 7:10pmCrowsAdelaide OvalRound 21Sat 5 Aug 7:25pmCatsGMHBA StadiumRound 22Sun 13 Aug 4:10pmGiantsAdelaide OvalRound 23Sun 20 Aug 2:40pmDockersOptus Stadium	Round 5	Sat 15 Apr 7:20pm	Bulldogs	Adelaide Oval
Round 8Sun 7 May 12:40pmBombersAdelaide OvalRound 9Sat 13 May 2:10pmKangaroosBlundstone ArenaRound 10Fri 19 May 7:20pmDemonsAdelaide OvalRound 11Sun 28 May 1:10pmTigersMCGRound 12Sat 3 Jun 1:15pmHawksAdelaide OvalRound 13Fri 9 Jun 7:50pmBulldogsMarvel StadiumRound 14Thu 15 Jun 7:10pmCatsAdelaide OvalRound 16Sat 1 Jul 7:25pmBombersMCGRound 17Sat 8 Jul 7:10pmSunsAdelaide OvalRound 18Sat 15 Jul 4:35pmBluesMarvel StadiumRound 19Sat 22 Jul 7:10pmCrowsAdelaide OvalRound 20Sat 29 Jul 7:10pmCrowsAdelaide OvalRound 21Sat 5 Aug 7:25pmCatsGMHBA StadiumRound 22Sun 13 Aug 4:10pmGiantsAdelaide OvalRound 23Sun 20 Aug 2:40pmDockersOptus Stadium	Round 6	Sat 22 Apr 1:15pm	Eagles	Adelaide Oval
Round 9Sat 13 May 2:10pmKangaroosBlundstone ArenaRound 10Fri 19 May 7:20pmDemonsAdelaide OvalRound 11Sun 28 May 1:10pmTigersMCGRound 12Sat 3 Jun 1:15pmHawksAdelaide OvalRound 13Fri 9 Jun 7:50pmBulldogsMarvel StadiumRound 14Thu 15 Jun 7:10pmCatsAdelaide OvalRound 16Sat 1 Jul 7:25pmBombersMCGRound 17Sat 8 Jul 7:10pmSunsAdelaide OvalRound 18Sat 15 Jul 4:35pmBluesMarvel StadiumRound 19Sat 22 Jul 7:10pmCrowsAdelaide OvalRound 20Sat 29 Jul 7:10pmCrowsAdelaide OvalRound 21Sat 5 Aug 7:25pmCatsGMHBA StadiumRound 22Sun 13 Aug 4:10pmGiantsAdelaide OvalRound 23Sun 20 Aug 2:40pmDockersOptus Stadium	Round 7	Fri 28 Apr 7:50pm	Saints	Marvel Stadium
Round 10Fri 19 May 7:20pmDemonsAdelaide OvalRound 11Sun 28 May 1:10pmTigersMCGRound 12Sat 3 Jun 1:15pmHawksAdelaide OvalRound 13Fri 9 Jun 7:50pmBulldogsMarvel StadiumRound 14Thu 15 Jun 7:10pmCatsAdelaide OvalRound 16Sat 1 Jul 7:25pmBombersMCGRound 17Sat 8 Jul 7:10pmSunsAdelaide OvalRound 18Sat 15 Jul 4:35pmBluesMarvel StadiumRound 19Sat 22 Jul 7:10pmCrowsAdelaide OvalRound 20Sat 29 Jul 7:10pmCrowsAdelaide OvalRound 21Sat 5 Aug 7:25pmCatsGMHBA StadiumRound 22Sun 13 Aug 4:10pmGiantsAdelaide OvalRound 23Sun 20 Aug 2:40pmDockersOptus Stadium	Round 8	Sun 7 May 12:40pm	Bombers	Adelaide Oval
Round 11Sun 28 May 1:10pmTigersMCGRound 12Sat 3 Jun 1:15pmHawksAdelaide OvalRound 13Fri 9 Jun 7:50pmBulldogsMarvel StadiumRound 14Thu 15 Jun 7:10pmCatsAdelaide OvalRound 16Sat 1 Jul 7:25pmBombersMCGRound 17Sat 8 Jul 7:10pmSunsAdelaide OvalRound 18Sat 15 Jul 4:35pmBluesMarvel StadiumRound 19Sat 22 Jul 7:10pmMagpiesAdelaide OvalRound 20Sat 29 Jul 7:10pmCrowsAdelaide OvalRound 21Sat 5 Aug 7:25pmCatsGMHBA StadiumRound 22Sun 13 Aug 4:10pmGiantsAdelaide OvalRound 23Sun 20 Aug 2:40pmDockersOptus Stadium	Round 9	Sat 13 May 2:10pm	Kangaroos	Blundstone Arena
Round 12Sat 3 Jun 1:15pmHawksAdelaide OvalRound 13Fri 9 Jun 7:50pmBulldogsMarvel StadiumRound 13Fri 9 Jun 7:50pmBulldogsMarvel StadiumRound 14Thu 15 Jun 7:10pmCatsAdelaide OvalRound 16Sat 1 Jul 7:25pmBombersMCGRound 17Sat 8 Jul 7:10pmSunsAdelaide OvalRound 18Sat 15 Jul 4:35pmBluesMarvel StadiumRound 19Sat 22 Jul 7:10pmMagpiesAdelaide OvalRound 20Sat 29 Jul 7:10pmCrowsAdelaide OvalRound 21Sat 5 Aug 7:25pmCatsGMHBA StadiumRound 22Sun 13 Aug 4:10pmGiantsAdelaide OvalRound 23Sun 20 Aug 2:40pmDockersOptus Stadium	Round 10	Fri 19 May 7:20pm	Demons	Adelaide Oval
Round 13Fri 9 Jun 7:50pmBulldogsMarvel StadiumRound 14Thu 15 Jun 7:10pmCatsAdelaide OvalRound 14Thu 15 Jun 7:10pmCatsAdelaide OvalRound 16Sat 1 Jul 7:25pmBombersMCGRound 17Sat 8 Jul 7:10pmSunsAdelaide OvalRound 18Sat 15 Jul 4:35pmBluesMarvel StadiumRound 19Sat 22 Jul 7:10pmMagpiesAdelaide OvalRound 20Sat 29 Jul 7:10pmCrowsAdelaide OvalRound 21Sat 5 Aug 7:25pmCatsGMHBA StadiumRound 22Sun 13 Aug 4:10pmGiantsAdelaide OvalRound 23Sun 20 Aug 2:40pmDockersOptus Stadium	Round 11	Sun 28 May 1:10pm	Tigers	MCG
Round 14Thu 15 Jun 7:10pmCatsAdelaide OvalRound 16Sat 1 Jul 7:25pmBombersMCGRound 17Sat 8 Jul 7:10pmSunsAdelaide OvalRound 18Sat 15 Jul 4:35pmBluesMarvel StadiumRound 19Sat 22 Jul 7:10pmMagpiesAdelaide OvalRound 20Sat 29 Jul 7:10pmCrowsAdelaide OvalRound 21Sat 5 Aug 7:25pmCatsGMHBA StadiumRound 22Sun 13 Aug 4:10pmGiantsAdelaide OvalRound 23Sun 20 Aug 2:40pmDockersOptus Stadium	Round 12	Sat 3 Jun 1:15pm	Hawks	Adelaide Oval
Round 16Sat 1 Jul 7:25pmBombersMCGRound 17Sat 8 Jul 7:10pmSunsAdelaide OvalRound 18Sat 15 Jul 4:35pmBluesMarvel StadiumRound 19Sat 22 Jul 7:10pmMagpiesAdelaide OvalRound 20Sat 29 Jul 7:10pmCrowsAdelaide OvalRound 21Sat 5 Aug 7:25pmCatsGMHBA StadiumRound 22Sun 13 Aug 4:10pmGiantsAdelaide OvalRound 23Sun 20 Aug 2:40pmDockersOptus Stadium	Round 13	Fri 9 Jun 7:50pm	Bulldogs	Marvel Stadium
Round 17Sat 8 Jul 7:10pmSunsAdelaide OvalRound 18Sat 15 Jul 4:35pmBluesMarvel StadiumRound 19Sat 22 Jul 7:10pmMagpiesAdelaide OvalRound 20Sat 29 Jul 7:10pmCrowsAdelaide OvalRound 21Sat 5 Aug 7:25pmCatsGMHBA StadiumRound 22Sun 13 Aug 4:10pmGiantsAdelaide OvalRound 23Sun 20 Aug 2:40pmDockersOptus Stadium	Round 14	Thu 15 Jun 7:10pm	Cats	Adelaide Oval
Round 18Sat 15 Jul 4:35pmBluesMarvel StadiumRound 19Sat 22 Jul 7:10pmMagpiesAdelaide OvalRound 20Sat 29 Jul 7:10pmCrowsAdelaide OvalRound 21Sat 5 Aug 7:25pmCatsGMHBA StadiumRound 22Sun 13 Aug 4:10pmGiantsAdelaide OvalRound 23Sun 20 Aug 2:40pmDockersOptus Stadium	Round 16	Sat 1 Jul 7:25pm	Bombers	MCG
Round 19Sat 22 Jul 7:10pmMagpiesAdelaide OvalRound 20Sat 29 Jul 7:10pmCrowsAdelaide OvalRound 21Sat 5 Aug 7:25pmCatsGMHBA StadiumRound 22Sun 13 Aug 4:10pmGiantsAdelaide OvalRound 23Sun 20 Aug 2:40pmDockersOptus Stadium	Round 17	Sat 8 Jul 7:10pm	Suns	Adelaide Oval
Round 20Sat 29 Jul 7:10pmCrowsAdelaide OvalRound 21Sat 5 Aug 7:25pmCatsGMHBA StadiumRound 22Sun 13 Aug 4:10pmGiantsAdelaide OvalRound 23Sun 20 Aug 2:40pmDockersOptus Stadium	Round 18	Sat 15 Jul 4:35pm	Blues	Marvel Stadium
Round 21Sat 5 Aug 7:25pmCatsGMHBA StadiumRound 22Sun 13 Aug 4:10pmGiantsAdelaide OvalRound 23Sun 20 Aug 2:40pmDockersOptus Stadium	Round 19	Sat 22 Jul 7:10pm	Magpies	Adelaide Oval
Round 22Sun 13 Aug 4:10pmGiantsAdelaide OvalRound 23Sun 20 Aug 2:40pmDockersOptus Stadium	Round 20	Sat 29 Jul 7:10pm	Crows	Adelaide Oval
Round 23Sun 20 Aug 2:40pmDockersOptus Stadium	Round 21	Sat 5 Aug 7:25pm	Cats	GMHBA Stadium
	Round 22	Sun 13 Aug 4:10pm	Giants	Adelaide Oval
Round 24 Fri 25 Aug 12:00pm Tigers Adelaide Oval	Round 23	Sun 20 Aug 2:40pm	Dockers	Optus Stadium
	Round 24	Fri 25 Aug 12:00pm	Tigers	Adelaide Oval
THE CONTH ANOTO ALLAN		OOUTU		

THE SOUTH AUSTRALIAN FOOTBALLER



SERVICES:

HOME DECOR - LASER CUT SCREENS INDOOR - OUTDOOR PRIVACY SCREENS COMMERCIAL - INDUSTRIAL FACADES ARCHITECTURAL DESIGNS - FIXTURES

0477 666 691 CUTTINGEDGESCREENS

CONTACT US

Bar

<mark>2023</mark> Season games

Rank	Name	Games	Average
1	Zak Butters	17	26.18
2	Connor Rozee	17	25.41
3	Dan Houston	17	23.76
4	Oliver Wines	17	22.88
5	Jason Horne-Francis	16	17.31
6	Willem Drew	17	17.18
7	Dylan Williams	14	17.00
8	Travis Boak	14	16.86
9	Kane Farrell	15	16.53
10	Xavier Duursma	8	15.25
11	Sam Powell-Pepper	17	14.12
12	Ryan Burton	14	14.00
13	Mitch Georgiades	2	13.50
14	Miles Bergman	17	13.47
14	Jeremy Finlayson	15	13.47
16	Darcy Byrne-Jones	16	13.25
17	Riley Bonner	10	12.50
18	Charlie Dixon	11	12.36
19	Lachlan Jones	8	12.12
20	Aliir Aliir	17	11.94
21	Scott Lycett	11	11.55
22	Quinton Narkle	3	10.67
23	Brynn Teakle	4	10.25
23	Willie Rioli	12	10.25
25	Trent McKenzie	14	10.14
26	Sam Hayes	1	10.00

11 T Ш 7

BHRRT

THE SOUTH AUSTRALIAN FOTBALLER



Come to Visit Us! MON & TUE: 4PM to 8:30PM WED to SUN: 11:30AM to 8:30PM

BARRY'S

(08) 7226 3241

Email us at barrylovesburgers@gmail.com or
 Find us at 1/13 Semaphore Road, Semaphore

ADELAIDE CROWS IN 2023

ALL THE STATISTICS FOR EVERY CROWS PLAYER ON THE LIST IN 2023

No	Player Name	Games	Age	DOB	Height	Weight	Position
1	Jones, Chayce	58	23yr 2mth	14 Jan 2000	180cm	82kg	Defender
2	Keays, Ben	90	26yr	23 Feb 1997	186cm	89kg	Midfield
3	Berry, Sam	35	21yr 1mth	12 Feb 2002	182cm	86kg	Midfield
4	Murphy, Lachlan	76	24yr 3mth	4 Dec 1998	175cm	81kg	Forward
5	Crouch, Matt	136	27yr 10mth	21 Apr 1995	182cm	80kg	Midfield
6	Hately, Jackson	27	22yr 4mth	21 Oct 2000	191cm	85kg	Midfield
7	Thilthorpe, Riley	25	20yr 8mth	7 Jul 2002	202cm	105kg	Forward
8	Rachele, Josh	13	19yr 11mth	11 Apr 2003	180cm	80kg	Forward
9	Sloane, Rory	233	33yr	17 Mar 1990	183cm	82kg	Midfield
10	Pedlar, Luke	5	20yr 10mth	17 May 2002	184cm	84kg	Forward
11	Seedsman, Paul R	132	31yr 1mth	22 Jan 1992	190cm	84kg	Midfield
12	Dawson, Jordan	86	25yr 11mth	9 Apr 1997	192cm	86kg	Defender
13	Walker, Taylor	238	32yr 10mth	25 Apr 1990	194cm	102kg	Forward
14	Soligo, Jake	16	20yr 1mth	25 Jan 2003	180cm	77kg	Midfield
15	Cook, Brayden	11	20yr 7mth	18 Jul 2002	190cm	87kg	Midfield
16	Michalanney, Max	0	19yr	26 Feb 2004	190cm	78kg	Defender
17	Hamill, Will	38	22yr 4mth	17 Nov 2000	185cm	81kg	Defender
19	Taylor, Zac	0	20yr 1mth	31 Jan 2003	182cm	79kg	Midfield
20	Hinge, Mitchell	21	24yr 8mth	26 Jun 1998	189cm	91kg	Defender Midfield
21	Brown, Tyler R	27	23yr 3mth	9 Dec 1999	192cm	84kg	Midfield Forward
22	Rankine, Izak	48	22yr 10mth	23 Apr 2000	181cm	81kg	Forward
23	McAdam, Shane	43	27yr 9mth	28 May 1995	183cm	82kg	Forward
24	Worrell, Josh	5	21yr 11mth	11 Apr 2001	194cm	88kg	Defender
25	McHenry, Ned	49	22yr 8mth	13 Jul 2000	178cm	74kg	Forward
26	Schoenberg, Harry	46	22yr	21 Feb 2001	183cm	83kg	Midfield
27	Nankervis, Luke	0	19yr 9mth	25 May 2003	191cm	77kg	Midfield Forward
28	Murray, Nick R	29	22yr 2mth	18 Dec 2000	194cm	98kg	Defender
29	Laird, Rory	202	29yr 2mth	29 Dec 1993	178cm	78kg	Midfield
30	Milera, Wayne	74	25yr 6mth	14 Sep 1997	184cm	86kg	Forward
31	Dowling, Billy	0	18yr 8mth	1 Jul 2004	187cm	80kg	Midfield
32	Fogarty, Darcy	58	23yr 5mth	25 Sep 1999	194cm	99kg	Forward
33	Smith, Brodie	225	31yr 2mth	14 Jan 1992	189cm	88kg	Defender
34	Himmelberg, Elliott	38	24yr 9mth	4 Jun 1998	200cm	99kg	Forward
35	Borlase, James R	0	20yr 7mth	18 Jul 2002	192cm	100kg	Defender
36	McPherson, Andrew R	28	23yr 8mth	20 Jun 1999	187cm	86kg	Defender
37	Parnell, Patrick R	11	21yr	4 Mar 2002	177cm	71kg	Defender
38	Sholl, Lachlan	38	23yr	7 Mar 2000	186cm	82kg	Midfield
39	Doedee, Tom	71	26yr	1 Mar 1997	187cm	90kg	Defender
40	Bond, Hugh	0	18yr 5mth	25 Sep 2004	185cm	81kg	Midfield
41	Butts, Jordon	43	23yr 2mth	31 Dec 1999	198cm	97kg	Defender
42	Newchurch, Tariek R	0	20yr 7mth	21 Jul 2002	182cm	79kg	Forward
43	O'Brien, Reilly	77	27yr 6mth	20 Aug 1995	203cm	105kg	Ruck
44	Gollant, Lachlan	8	21yr 6mth	12 Sep 2001	192cm	85kg	Forward
45	Strachan, Kieran	5	27yr 5mth	5 Oct 1995	204cm	103kg	Ruck
48	Keane, Mark R	5	23yr	17 Mar 2000	194cm	96kg	Defender
			1 1 m 1	10100	C. Leven	BALL IN	ALL AND ALL A

KITCHEN SCENE

free in-home consultation





Attention!

The Banner Crew is your professional one-stop shop for all large format portable signage, promotional products and branded clothing to assist your club's brand seeing growing exposure.





Backdrop Displays



Uniforms & Clothing



BANNERS - DISPLAYS - SIGNS - CLOTHING - PROMO - DESIGN

Custom Table Covers



Stubby Holders



Pens

MALLALA PLAYGROUP





Pull Up Banners

BANNER **B**CREW.



Mesh and Vinyl Banners



Keyrings





Call us: (08) 8240 0242 Drop in: 318-326 St Vincent St, Port Adelaide SA 5015

Quote or order: thecrew@thebannercrew.com.au info: www.thebannercrew.com.au



Adelaide

Demons to push for top four finish

Football can be a very frustrating game to watch at times. The team you follow passionately is ahead onthe scoreboard at all the brakes in play. Enter the last quarter with a comfortable 17-point lead and momentum. Within 10 minutes of game time, the



lead has evaporated and suddenly, the realization you are going to lose sets in. It ensures your brain has many different emotions, sometimes all at once.

SUN 23 JUL 3:20PM - MCG

This was me on Saturday night. Whilst I knew the game would be close and high pressure, I was disappointed how the Crows lost their run from their back half, particularly after half time. I understand the ball was greasy, the number of fumbles and execution by hand was the worst I have seen all season from the Crows. This was partly conditions, but mostly the pressure applied by the Giants on the Adelaide ball carriers.

It felt that when Adelaide went inside forward fifty, it was a kamikaze entry devoid of system and structure, which allowed the Giants to withstand repeat entries and ensure the Crows were not able to score. Then on the transition play, the overlap run from the Giants was impressive to watch as their goals came easily.

The final quarter of five goals to the Giants was impressive to watch, Josh Kelly was excellent all night and suggested why he is a leader within the Giants midfield.

Uncharacteristically, Josh Rachelle was not focused on winning the footy. For a young player in his second season to be checked so tightly by opposition players suggests you are a good player, and your opponentrates you highly. For Rachelle to try and punch his Giants opponent was a lapse in concentration and focus. Rachelle played angry all night and I felt he was distracted by doing what he does best, finding the footy, and make your opponent hurt on the scoreboard.

There is a spot in the top eight for the Crows. That door is still open even if it is now only ajar. They need to walk through that door, rather than just knock on it, and see if someone will let them in. The next fortnight will define the Crows season, Melbourne who are coming of an amazing victory over Brisbane, and a home Showdown in what will be the biggest game of the Crows season.





Demons to push for top four finish (cont'd)

Melbourne will be confident after Jake Melksham's goal just before full-time last Friday night. The Crows away record this season sits at just one win. Melbourne will clearly be favorites, but if Adelaide are serious about their season, winning is the only entire. The Crows need more form their midfielders and must use their defensive run

option. The Crows need more form their midfielders and must use their defensive run to get close Melbourne. The Crows are certainly capable of a victory, but everything must go right, otherwise they may want to think about their September holidays.

SUN 23 JUL 3:20PM - MCG

Adelaide

Nick Smith

Crows supporters will want to see effort for all four quarters. The overlap run the Crows do so well form their back half, needs to happen on Sunday.

Christian Petracca and Jack Viney are midfield beasts, Matthew Nicks will need a plan to combat these two outstanding midfielders. Finally Riley O'Brien will need help around the ground with Max Gawn in solid form both in the ruck and up forward. It will be a tough match for the Crows. Sunday is all about winning and keeping the hope for September action alive.

Highlight of the week:

Tough to pick a highlight this week, but the skipper's game was impressive once again. Jordan Dawson was excellent and lead his players wonderfully well all night.

MY TIP – Melbourne: 7 – 19 Points.





NEEDNEW CUSTOMERS IN YOUR BUSINESS?

Attracting new customers is one of the main reasons why businesses are choosing to join Bartercard each year. We open up a whole new market of buyers all around the country and assist businesses to save cash.

If you would like to know more about how Bartercard can assist your business, contact us today!

1300 227 837 bartercard.com.au



2023 Round 18

Disposals						
D. Houston	41					
N. Daicos	36					
B. Scott	34					
K. Amon	33					
S. Flanders	33					

Kicks		
B. Scott	23	
D. Houston	22	
M. Bontempelli	22	
R. Atkins	22	
B. Smith	22	

Handballs		
R. Laird	25	
J. Newcombe	24	
C. Nash	22	
D. Houston	19	
A. Brayshaw	19	

Tackles		
T. Atkins	12	
R. Laird	11	
N. Erasmus	10	
L. Shiels	10	
J. Rowbottom	10	

Contested Possessions		
M. Gawn	21	
J. Kelly	21	
T. Liberatore	20	
C. Petracca	16	
T. Atkins	16	



Marks		
E. Richards	11	
C. Curnow	11	
L. D-Uniacke	10	
W. Powell	10	
H. McCluggage	10	

Contested Marks		
C. Curnow	5	
D. Moore	4	
J. Melksham	4	
N. Balta	4	
M. Cox	4	

THE **SUBURBAN** BREW

We are a small batch craft brewery that is all about bringing people together through sharing a beer.

Come have a beer with us at one of our great taprooms.

www.suburbanbrew.com.au

 Image: Comparison of the suburbanbrew

Goals		
T. Hawkins	5	
C. Petracca	4	
J. Silvagni	4	
T. Papley	4	
J. Lukosius	4	

Clearances		
T. Liberatore	11	
T. English	10	
M. Gawn	10	
J. O'Meara	10	
P. Cripps	10	



2023 Round 18

Goal Assists		
C. Wingard	3	
W. Ashcroft	3	
N. Daicos	2	
M. Holmes	2	
T. Adams	2	

Marks Inside 50

8

7

5

4

4

T. Hawkins

J. Riewoldt

A. Naughton

J. Daniher

D. Martin

Inside 50s		
T. Kelly	12	
E. Gulden	11	
T. Greene	11	
M. Bontempelli	9	
J. Worpel	9	

One Percenters

13

13

12

12

11

T. McCartin

R. Gardner

T. Barrass

D. Howard

N. Murray

Rebound 50s		
E. Richards	10	
A. McGrath	10	
B. Scott	9	
C. Wilkie	9	
M. McGovern	9	

5

Clangers	
J. Newcombe	11
J. Daniher	9
K. Briggs	8
B. Hobbs	8
L. Pedlar	8

Intercepts

16

13

12

12

11

13 11 05

S. Taylor

W. Powell

L. Whitfield

N. Balta

D. Moore

Metres Gained					
K. Amon	813				
B. Smith	807				
B. Scott	796				
E. Gulden	773				
R. Atkins	716				

Score Involvements						
T. Hawkins	12					
C. Curnow	12					
N. Anderson	12					
M. Bontempelli	11					
N. Daicos	11					



THELOCALGUYSTESTANDTAG.COM.AU



PORT ADELAIDE IN 2023

ALL THE STATISTICS FOR EVERY CROWS PLAYER ON THE LIST IN 2023



No	Player Name	Games	Age	DOB	Height	Weight	Position
1	Jonas, Thomas	203	32yr 2mth	9 Jan 1991	188cm	90kg	Defender
2	Powell-Pepper, Sam	114	25yr 2mth	8 Jan 1998	187cm	96kg	Forward
3	Burton, Ryan	117	26yr 1mth	31 Jan 1997	191cm	90kg	Defender
4	Marshall, Todd	76	24yr 5mth	8 Oct 1998	198cm	92kg	Forward
5	Houston, Dan	121	25yr 10mth	12 May 1997	186cm	88kg	Defender
6	Farrell, Kane	49	24yr	17 Mar 1999	182cm	78kg	Midfield
7	Duursma, Xavier	57	22yr 8mth	7 Jul 2000	186cm	81kg	Midfield
8	Sinn, Josh	1	20yr 2mth	7 Jan 2003	187cm	78kg	Midfield Forward
9	Butters, Zak	68	22yr 6mth	8 Sep 2000	181cm	78kg	Midfield Forward
10	Boak, Travis	327	34yr 7mth	1 Aug 1988	183cm	85kg	Midfield
11	Finlayson, Jeremy	86	27yr 1mth	9 Feb 1996	197cm	94kg	Forward Ruck
12	McKenzie, Trent	146	30yr 11mth	3 Apr 1992	191cm	90kg	Defender
13	Fantasia, Orazio	96	27yr 6mth	14 Sep 1995	180cm	75kg	Forward
14	Bergman, Miles	33	21yr 4mth	18 Oct 2001	189cm	84kg	Midfield
15	Rioli, Willie	51	27yr 9mth	4 Jun 1995	175cm	78kg	Midfield Forward
16	Wines, Oliver	203	28yr 5mth	7 Oct 1994	187cm	98kg	Midfield
17	Clurey, Tom	123	28yr 11mth	23 Mar 1994	193cm	95kg	Defender
18	Horne-Francis, Jason	17	19yr 8mth	21 Jun 2003	185cm	81kg	Midfield Forward
19	Georgiades, Mitch	47	21yr 5mth	28 Sep 2001	192cm	88kg	Forward
20	Rozee, Connor	81	23yr 1mth	22 Jan 2000	185cm	80kg	Midfield Forward
21	Aliir, Aliir	107	28yr 6mth	5 Sep 1994	194cm	96kg	Defender
22	Dixon, Charlie	189	32yr 5mth	23 Sep 1990	200cm	107kg	Forward
23	Williams, Dylan R	1	21 yr 8mth	1 Jul 2001	186cm	82kg	Forward
24	Pasini, Jake R	0	22yr 1mth	6 Feb 2001	192cm	86kg	Defender
25	Hayes, Sam	7	23yr 9mth	9 Jun 1999	205cm	102kg	Ruck
26	Bonner, Riley	82	26yr	7 Mar 1997	190cm	85kg	Defender
27	Teakle, Brynn R	2	23yr 5mth	16 Oct 1999	204cm	96kg	Ruck
28	Drew, Willem	56	24yr 5mth	1 Oct 1998	188cm	87kg	Midfield
29	Lycett, Scott	132	30yr 5mth	26 Sep 1992	203cm	102kg	Ruck
30	Lord, Ollie	0	21yr 2mth	2 Jan 2002	197cm	87kg	Defender Forward
31	Evans, Francis	7	21yr 6mth	23 Aug 2001	182cm	83kg	Forward
32	Scully, Thomas	0	18yr 4mth	2 Nov 2004	203cm	89kg	Forward
33	Byrne-Jones, Darcy	150	27yr 5mth	20 Sep 1995	181cm	76kg	Defender
34	Jones, Lachlan	20	20yr 11mth	9 Apr 2002	186cm	90kg	Defender Forward
36	Burgoyne, Jase	8	19yr 8mth	15 Jul 2003	186cm	65kg	Defender
37	McCallum, Tom	0	18yr 6mth	15 Sep 2004	193cm	82kg	Defender
38	Visentini, Dante	0	20yr 1mth	13 Feb 2003	202cm	93kg	Forward Ruck
39	Jackson, Hugh	0	19yr 10mth	3 May 2003	182cm	72kg	Midfield Forward
40	Marshall, Kyle	0	18yr 11mth	10 Apr 2004	201cm	84kg	Defender
41	McEntee, Jed R	10	22yr 1mth	15 Feb 2001	176cm	78kg	Forward
43	Dumont, Trent R	121	27yr 8mth	30 Jun 1995	186cm	86kg	Midfield
44	Mead, Jackson	11	21yr 5mth	30 Sep 2001	184cm	85kg	Midfield Forward
45	Barkla, Nathan <mark>R</mark>	0	18yr 11mth	30 Mar 2004	190cm	79kg	Midfield

We've got what you need with great prices and good old fashioned service

Come to us for wheels and castors, plastic storage containers, food-grade plastic tubs, cleaning supplies, sack trucks & trolleys, ladders, and lots more!

Call Us 1300 237 467 Email Us enquiries@admerch.com.au View Our Range Online admerch.com.au

Mention

this ad in-store

to go in the draw

to WIN a Bailey

Ladder!

Come and visit our superstore showroom!

You can find us at 9 Grove Avenue, Marleston, SA 5033

OPEN TO PUE

ACMERCH

ACMERCH





The streak is over

Carlton

It was great while it lasted but after 13 consecutive victories Carlton has ended the Power winning streak with a comprehensive 50-point victory at Marvel Stadium.

After three consecutive victories it certainly felt like Carlton were entering the game with some momentum and from the first bounce the Blues looked by far the better side.

SAT 15 JUL - Marvel Stadium

Port Adelaide

The Power went into the match with a host of changes to the team that was victorious against Gold Coast the previous week and theundermanned Power looked sluggish from the outset. Some wayward kicking kept Port in the contest at quarter time, but the Blues kicked six goals to two in the second term to take a commanding 31-point lead into the main break.

The teams traded goals in the third quarter (five each) but the Power could never get close enough to mount a serious challenge and Carlton ran way in the final term to record a comprehensive victory. The Port defensive unit struggled with Jack Silvagni, Jesse Motlop and Charlie Curnow combining for 11 goals. It was a tough return for Tom Jonas, but the Skipper may get a chance to redeem himself this week if Trent McKenzie is still unavailable. Dan Houston was comfortably best for Port finishing with 41 disposals. Connor Rozee battled hard with 28 disposals, two goals and had eight score involvements. Todd Marshall struggled early but did finish with a team high three goals. Ollie Lord also finished with a goal. There is a lot to like about Lord with his attack on the contest but his goalkicking does need some work it would fair to say. Ken Hinkley did not mince his words after the match "It wasn't personnel, it was the way we played. Today we got beaten badly."

Next up, the blockbuster with Collingwood on Saturday night at Adelaide Oval. A huge challenge for Port who will be hoping to welcome back some key players headlined by Charlie Dixon & Jason Horne-Francis. Port Adelaide are still extremely well placed entering the tail end of the season, but it is important they put in a strong performance against the Magpies who are currently the team to beat.

CARLTON:3.69.814.1018.14 (122)PORT ADELAIDE:2.24.79.910.12 (72)GOALS

Carlton: Silvagni 4, Motlop 4, C.Curnow 3, Cottrell 2, Cripps, Martin, Cuningham, Fogarty, Newman Port Adelaide: Marshall 3, Rozee 2, Powell-Pepper, McEntee, Lord, Byrne-Jones, Butters **BEST**

Carlton: Cripps, Newman, Silvagni, Acres, Docherty, De Koning Port Adelaide: Houston, Rozee, Marshall, Drew, Wines *INJURIES* Carlton: McKay (knee) Port Adelaide: Byrne-Jones (concussion)



Ray White Craigmore

RayWhite



The award winning team at Ray White Craigmore are the premiers in their league

When it comes to real estate, we're kicking goals for you

Joseph Cirillo I 0413 115 489 (

Dominic Cirillo 0419 484 131

Ray White Craigmore

8284 0055 craigmore.sa@raywhite.com Shop 1, 4 Main North Road Blakeview, SA 5114

raywhitecraigmore.com.au



Roosting Roosters to win at home

The grand final parade has wrapped up. The champagne showers have finished. The red and blue balloons popped. And the heart-felt speeches, reliving their hard-workis over.

Norwood's glory in 2022 has quickly descended into gloom. However, their cross-town, grand final rivals, North Adelaide have been differently affected by last seasons finale. Rather than sulk and mope about in 2023, the Roosters have used their grand final loss as fuel, to challenge again this season.

As such, North Adelaide sit fifth, while Norwood, stuck in a premiership hangover are bottom. Although Norwood are bottom, and no doubt, living a premiership hangover, fans will be impressed with their last five matches of football. In these five matches, Norwood has beaten three teams and have narrowly lost to Woodville West-Torrens and Glenelg, who are both formidable sides this season.

One of Norwood's strengths in this month has been their ability to control the football. They have had a higher disposal efficiency than every opposition team in the past five games. This has meant they have played a more controlled brand of football as opposed to their high-pressure style of game, they built on last season.

Unfortunately, Norwood's injury list, looks like that of something in World War Two. Despite being riddled with injuries, Norwood's the star players left in the squad have stood up recently. Boyd, Rokahr and Kennerly have been impressive in the midfield. In fact, Boyd was so impressive he was rightfully selected in the state team earlier this season, averaging 94 ranking points a game (elite). In a similar level of importance to lastyears grand final, these players will have to perform impressively, if they are to challenge North Adelaide's supreme midfield comprising Combe, Harvey, Wigg and Young.





CRUISING

Our Services Personalised Matching

Cruising Australia is a personalised matching service for cruise holidays, providing tailored experiences to ensure your trip is as stress-free and enjoyable as possible.

VID Assistance

VIP Assistance from Cruising Australia offers an unbeatable level of quality service and dedicated personal attention to make your cruise experience extra special.

Custom Bookings

Custom Booking service for your next cruise with Cruising Australia is the perfect way to make sure that your journey is stress-free and tailored to your individual needs.

Contact Us

🔀 enquiries@cruisingaustralia.au 📞 1800 CRUISN

Visit Us

🌐 cruisingaustralia.au

Roosting Roosters to win at home (cont'd)

North Adelaide

The last time these sides met was in round 3. It was labelled'grand final rematch', however; it did not live up to its title. North Adelaide were54-point winners, and dominated all key areas.

11 rounds later the Roosters will be looking for the same result and inflict their vengeance from last season's grand final loss.

SAT 22 JUL 02:10 PM - Prospect Oval

Norwood

Promisingly, North Adelaide have won two out of their last three games. In this period, they have not lost disposals. This is largely attributed to the influence of the Rooster's midfield who are the second best clearance side in the competition and large possessors of the ball.

Interestingly, the Roosters are ranked only sixth in defence and seventh in offence. This has meant they have lost unexpected matches, such as their losses to West Adelaide and Central Districts earlier this season. Therefore, there is a heavy reliance on their side to win the ball in the middle. This ability to win clearances, coupled with their ball movement, was the blueprint to success last season.

Subsequently, if Norwood can arrest this midfield ascendency and score themselves through their effective ball movement, they will produce an upset victory. Conversely, if the Roosters can win the ball in the middle and utilise the 6-6-6 rule, Norwood's undermanned defence may crumble. The latter of these seems more probable. As such, I think North Adelaide will win in a tight affair.

North Adelaide by 1-12.



HYDROFLÔW

Our focus is on water and gas, and on sourcing the world's most innovative products for its safe control, quality and conservation.

gavin.brennan@hotmail.com | 0417 869 504

WWW.DANDRVAPE.COM.AU

WELCOME TO D&R VAPE, YOUR ONE-STOP SHOP FOR ALL YOUR VAPING NEEDS. WE OFFER A WIDE RANGE OF PRODUCTS, FROM STARTER KITS TO HIGH-END MODS, AT AFFORDABLE PRICES. OUR TEAM OF KNOWLEDGEABLE STAFF IS DEDICATED TO HELPING YOU FIND THE PERFECT DEVICE FOR YOUR NEEDS. WHETHER YOU'RE NEW TO VAPING OR AN EXPERIENCED VAPER.

ASCOTT PARK

LONSDALE

NO TO TOBACCO

D R I P & R I P



685 MARION ROAD, ASCOT PARK

61 O'SULLIVAN BEACH ROAD, LONSDALE

FEEL FREE TO CALL US ON 1300 174 638 TO RECEIVE 10% OFF YOUR ORDER USE ONLINE DISCOUNT CODE #SAFOOTBALLER



Glenelg



West Adelaide

Glenelg's emphatic 11-game winning run came to a shocking end at the hands of the Jakob Matheson Adelaide Crows at the weekend. For the first time since Round 1, the ladder-leaders were defeated, going down by 20 points, 15.11 101 to 11.15 81 at home.

SAT 22 JUL 02:10 PM - Glenelg Oval

Elliott Himmelberg (15 possessions and 4 goals), and Lachlan Gollant (10 and 2 goals), were a key factor up forward for the visitors, who, if able to keep the same personal come September, will be one of the teams to beat in the battle for the Premiership. Matt Crouch backed up his best on ground performance from last week, with another outstanding performance this week, collecting 34 disposals along with twelve tackles and seven clearances, as his very good season continues to improve. Billy Dowling (24 possessions, 12 tackles and a goal), and Harry Schoenberg (29, a goal and eleven tackles), were also extremely dominant around the ground.

Glenelg's three tall forwards in Liam McBean (4.3 from 9 touches), Lachlan Hosie (4.5 from 15 and 8 marks) and Luke Reynolds (2.1 from 6), combined for 10 of the Tigers' 11 goals as the windy conditions caused inefficiency and inaccuracy in front of goals.

On a more positive note, both Corey Lyons and Jonty Scharenberg picked up 25 disposals each, whilst Brett Turner amassed a team-high 10 tackles from 17 disposals and also kicked an excellent goal in the defeat. Despite kicking 5 goals to 2 in the fourth, the Bays, who midway through that final quarter cut the deficit to within three goals, were unable to complete the comeback as they suffered only their second loss in 13 games.

The Crows recorded consecutive victories for the first time since Round 10 and are now only two games outside of the top 2, in 3rd place with a 9 and 4 win-loss record. In a free-flowing, see-sawing matchup between two struggling sides, it was the visitors, Central Districts who were victorious at Hisense Stadium at the weekend, defeating West Adelaide, 13.14 92 to 12.9 81, by 11 points, claiming their sixth victory of 2023.



The Bays' bounce back in a big way (cont'd) Glenelg (11-2) v West Adelaide (3-10)

Glenelg



West Adelaide

Ethan East, who was coming back after serving a suspension, was instrumental up forward, booting four majors from 19 possessions and six marks. Nick Lange booted three of his own as well as collecting a game-high 10 marks.

SAT 22 JUL 02:10 PM - Glenelg Oval

SA

Harry Grant's impressive, career-best season continues with another excellent performance, racking up 25 possessions, and 12 clearances.

West Adelaide's Nicholas Steele (4.2 and 12 disposals) and Liam Delahunty (10 and 3 goals and six marks), combined to kick seven of the Blood's twelve goals. Blood's midfielder, Michael Mattingly was as impressive and influential as ever, collecting 30 disposals, eight marks and a game-high 12 tackles for the home side.

Tom Morrish collected 21 possessions in what was yet another agonising defeat for the hosts, who sit equal with reigning premier Norwood at the bottom end of the ladder at 3 wins and 10 losses after 13 games with only percentage being the difference.

West Adelaide will now turn their attention to next week when they travel to Glenelg Oval to take on the Tigers, who will be looking to restart their winning streak after it came to a sudden halt last weekend.

Back in Round 10, The Bays were too strong on the road, winning by 37 points, they will look to rectify that once again, and with the three talls up forward in McBean, Hosie and Reynolds being very difficult to stop.

Prediction: Glenelg by 4-6 goals.









North Adelaide

SAT 15 JUL - Alberton Oval

ROUND 13 REVIEW

Port Adelaide 14.7 (91) def North Adelaide 6.17 (53)

Port Adelaide



The Magpies secured a statement win on the weekend, taking care of a wayward

Roosters side that relied on outside results to keep them in the top five. Port Adelaide controlled the contest on the scoring front from start to finish, establishing an early lead and keeping their distance through the remainder of the game. Had North Adelaide kicked straight, the margin may have differed, but 17 behinds proved severely costly as opposed to the Magpies' healthy 14.7 scoreline.

As the saying goes, bad kicking is bad football, and that was certainly the case for North Adelaide, as they recorded more scoring shots, more inside 50's and more clearances than their opponent, but could not convert the six points, as Port Adelaide were sharp and efficient with their forward entries.

The Roosters preferred a contested, handball game, moving the ball by hand but not gaining loads of ground, while the Magpies were happy to get the ball moving by foot, resulting in a 217-98 kick-tohandball ratio. As a result of this, they recorded 29 more marks than North Adelaide, controlling the ball a lot better than they have in previous weeks.

Riley Bonner was the standout for Port Adelaide, recording 32 disposals (28 kicks) and 15 marks, and he added 2 goals to complete arguably his best ever game at the club. Hugh Jackson (26 disposals, 3 goals, 7 tackles) and Cam Sutcliffe (28 disposals, 6 tackles, 5 rebound 50's) also added to Port Adelaide's weaponry. Nick Moore provided the grit for the Magpies, laying a game high 14 tackles, and fallen senior player Orazio Fantasia kicked 3 goals and had 4 clearances, making the most of his 9 disposals.

Aaron Young was outstanding for North Adelaide against his old club, amassing 26 disposals and kicking 3.3, doing everything he could to will his side to victory, while ruckman Mitchell Harvey (27 disposals, 10 clearances, 31 hitouts) was everywhere for the Roosters. The duo combined for 53 damaging disposals and 14 clearances but were short of help from their peers.

The win sees Port Adelaide steer a game clear of North and Centrals in fourth position with a positive 7-6 record, while the Roosters fell under .500 at 6-7 to join the Bulldogs, with percentage keeping their finals hopes alive.



Central District v South Adelaide

SAT 22 JUL 02:10 PM - Elizabeth Oval

ROUND 14 PREVIEW

Central District V South Adelaide



Saturday's contest between the Bulldogs and the Panthers will define both clubs' seasons, with South Adelaide vying to keep their season alive and Centrals sitting just percentage outside a finals position as we approach the pointy end of the season.

Following a thumping at the hands of Adelaide a fortnight ago, the Bulldogs responded in emphatic fashion, winning on the road against the Bloods on Saturday to keep their chances alive, especially after North Adelaide went down. Now, just 0.6% separates the Roosters and Bulldogs, and with North Adelaide hosting Norwood and a chance of an upset brewing, Centrals must take care of South this week and fifth spot is theirs. Contrastingly, South Adelaide's season seems all but done, with a 4-9 ledger keeping them two games outside the top five. Going without star Bryce Gibbs for a lengthy period hurt, but even since his return they have struggled to find some momentum, losing two on the trot to the Eagles and the Double Blues.

The Bulldogs earnt their road win last week on the back of stoppage work, registering 40 more hit outs, 7 more clearances and 19 more inside 50's, working the ball forward and creating chances for their forwards to get the game on their terms. These wins will come a lot harder this week, as stoppage work has actually been South's biggest asset, albeit their losses. Whoever can win the contested game and get the ball out to their users, will win this game.

South Adelaide have lacked consistency up forward, an overbearing theme across their most recent two disappointing losses. Their leaders must step up and drag them over the line. The Bulldogs haven't been convincing of late, so an upset is certainly on the cards. The Panthers have actually won the clearance battle in their two losses in as many weeks and have got the ball forward and created as many chances as their opponents both times. They have just lacked that spark inside their 50 - converting goals has been a recurring issue, as highlighted by their 3.12 performance a fortnight ago against the Roosters.

What can they muster this week against finals aspirants Centrals? An upset win would only just keep their season alive, but other results would also need to go their way. 2023 is hanging by a thread for South Adelaide; the Bulldogs can put their season to bed with a home win on Saturday.





tt

ARRANGE A FREE QUOTE TODAY CALL (08) 8363 6622

Adelaide leading Kitchens and **Bathroom Renovation Company**

- Clad over existing bench tops
- ⊘ Design & supply DIY flat pack kitchens
- ⊘ Replace old doors for new
- ⊘ Install Glass splash backs
- Ø 3d design and virtual demo before installation

rr

- Ø Bathroom renovations, laundries and Vanities

YOUR DREAM IS OUR CREATION

Granite Kitchen

Makeovers can:

🔀 info@granitekitchens.com.au 🌐 www.granitekitchenmakeovers.com.au



Port Adelaide



Sturt

The SANFL action heads to Alberton this weekend for the early Sunday game, with Port Austin Lane Adelaide Magpies taking on the second placed Sturt Double Blues. The game is a vital game for both clubs with it to have immediate ramifications on the top 4 with both teams in the top 4.

SUN 23 JUL 01:10 PM - Alberton Oval

In the previous round, Port Adelaide has a convincing win against North Adelaide, who are fighting it out in 5th position, hanging on dearly to a spot in the finals. Both sides entered the match with a 6-6 record, giving the match high anticipation and theatre.

The match began well for the Magpies, with AFL listed player Orazio Fantasia opening the scoring for the game with a goal, quickly followed by another from Francis Evans, establishing a quick 11-point lead before the first 5 minutes had been played. North Adelaide eventually got a goal on the board; however, it was little to cheer about as the Magpies went on to kick three more in the quarter to take a 21-point lead into the first break.

The second quarter was a stalemate for the first five minutes with the majority of play taking place between the two arches. It took until eight minutes into the quarter for North Adelaide to score the first goal through former AFL player Aaron Young. Hugh Jackson kicked his second goal of the match to lead all-comers at half time, while North Adelaide won the quarter by one point to cut the deficit to 20 points at half time.

Port Adelaide come out after half time and kept their foot on the pedal, with Orazio Fantasia once again kicking the opening goal of the half. Port Adelaide won the quarter three goals to zero with Fantasia kicking two in the quarter, taking his total to three for the day. Tom Scully kicked the final goal for the quarter, leaving the margin at 37 points heading into the final quarter.



Escape to the beautiful Western Fleurieu Peninsula and experience this wonderful hidden paradise.



Managing over 120 Holiday Rental Properties, <u>Fleurieu Accommodation</u> can offer the perfect coastal getaway suitable for every member of the family.

08 8558 3050 fleurieuaccommdation.com.au

Magpies eager to continue strong run of form (cont'd)

Port Adelaide



Sturt

AFL listed player Riley Bonner did all he could to earn a recall into the AFL side, finishing with gamehighs in disposals (32), marks (15) and rebound 50s (6) as well as 2 goals. Hugh Jackson also had a standout game with 26 disposals, 7 tackles, 9 inside 50s, 6 clearances and 3 goals. Nick Moore brought the pressure all day, finishing with a game-high 14 tackles, along with 19 disposals. AFL listed player Orazio Fantasia put his hand up for a recall, having 3 goals from his 9 disposals.

SUN 23 JUL 01:10 PM - Alberton Oval

Sturt also had a convincing win on the weekend against South Adelaide, who have been stuck down the bottom of the ladder all year. Sturt began the game in scintillating fashion, kicking the first two goals of the game before a quick reply from the Panthers. Sturt then kicked the next five goals in the quarter to run out with a huge seven goal quarter before Eamon Wilkinson kicked two quick goals at the end of the quarter to cut the margin to 24 points at the first break.

Lachlan Burrows opened the quarter by kicking his third goal of the match, before a south goal stood in between that and three other Sturt goals, including two from Joshua Hone who also had three goals for the match halfway through the second term. Ben Shillabeer kicked a late goal to end the quarter and cut the deficit to 39 points at the main break.

Again, Sturt started like a house on fire, kicking the first two goals in a matter of minutes including a first career goal from Chad Reschke in just his second league game. A Zac Sproule goal broke the run of goals for Sturt, before Lachlan Burrows and Joshua Hone kicked back-to-back goals, taking their tallies to 4 for the match.

A late South Adelaide goal again stopped the momentum for the home side, however another goal from Lachlan Burrows ensures Sturt had a comfortable lead of 60 points heading into the 4th quarter.





Enjoy A Laugh With Sturt and Carlton Legend on The Peter Motley Experience Podcast

Hosted by Paul Rowse from The Laughter Project

This podcast is so funny but most of all I just love my mate Peter Motley. He's my Brother Michael Graham (The Flash)

Michael Graf

What a great story, Peter is a true friend and champion. We were great team mates together and have so many good memories. Rick Davies (Jumbo Prince)

Link to podcast: pod.co/the-peter-motley-experience

What a great friend and a legend Motts is. Team mates and friends for life. **Craig Bradley(Braddles)**



Scan now and listen to the podcas

Magpies eager to continue strong run of form (cont'd)

Port Adelaide



Sturt

A goalless term did little damage for Sturt in terms of the victory, but two goals from Liam Fitt saw his match total double to 4 goals. Sturt ran out eventual 34-point winners to hold on to second spot.

SUN 23 JUL 01:10 PM - Alberton Oval

Tom Lewis was once again a standout for Sturt on gameday, having 31 disposals, 4 marks, 6 clearances and 6 tackles. Casey Voss continued his great run of form in the last month, collecting 24 disposals and having a game-high 11 marks. Lachlan Burrows kicked 5.1 from his 12 disposals, while Joshua Home kicked 4.0 from 19 disposals.

The game this weekend looks to be a tight one with both sides looking to stay in the top 5 heading into the pointy end of the season. Port are sitting in 4th position entering the game and a loss can see them drop down to 6th at worst.

While a loss for Sturt won't see them drop any ladder positions due to a two-game buffer to the third placed Crows, however it will mean they lose touch with the top of the table Glenelg side.

Port Adelaide had plenty of forced changes entering the weekend due to AFL players getting called up and the same may happen this weekend after a thumping from Carlton.

Sturt are almost underdogs entering the weekend with the Magpies having a hot run of form in the last month, they look to have found some consistent football when it matters late in the season.

Port Adelaide by 25-36.



PEDROSPIZZASOMERTON.COM.AU

TRADITIONAL, SPECIALTY and GOURMET PIZZAS| BURGERS | CHICKEN | PASTA



71 Oaklands Road Somerton Park

South Australian Footballer Magazine - Your weekly BIBLE of South Australian Football

ORDER NOW

08 8295 30[.]



HOUSE PAINTING ADELAIDE INTEREST FREE PAINTER

House Painting Services With No Deposit & No Interest

Interioir/exterior painting

Roof Restoration

Epoxy Flooring

Concrete Resurfacing

Render and texture coating

Paint Now Pay later are your local house painting specialist. Our Adelaide painters work with families to transform homes with interest-free interior and exterior painting services. With Paint Now Pay Later, you can get the look you love now and pay later with no deposit, no interest instalments.

Want to get your house looking amazing? Call Paint Now Pay Later home improvement experts for a free quote.



1300 150 725

Guaranteed Workmanship

We want you to love your home and our work, so we offer a 12-month workmanship warranty on all jobs we undertake.

paintnowpaylater.net.au



Crows soar higher than Eagles in Woodville

Woodville-West Torrens play host to the Adelaide Crows at Maughan Thiem Kia Oval in Round 14 of the SANFL season on Sunday.

Following an 11-point win over Norwood in Round 13, the Eagles will need to produce another strong performance at home against a Crows side that defeated top of the table Glenelg last Saturday. Despite trailing by 13-points at quarter time in their match against the Redlegs, the Eagles fought back to level the scores at half time 4.5-29 to 4.5-29.

A strong start to the third quarter saw the Redlegs kick back-to-back goals through forward Liam Robinson as the Redlegs threatened to run away with the game, however a goal to Zac Buck halted that momentum for the Eagles, bringing the margin back to six-points. Midfielder Luke Bogle kicked Norwood's third goal of the quarter before Woodville-West Torrens veteran Mark Goldsworthy made his mark on the game, kicking two goals from three scoring shots in the space of five minutes, as the Eagles carried a slender one-point lead into three quarter time.

The Redlegs had their opportunities at the beginning of the fourth quarter before goals to Will Pearce and former Crow James Rowe sealed a 9.9-63 to 7.10-52 win for the Eagles. Rowe (one goal, eight inside 50s) and Joseph Sinor (six tackles, seven clearances) both had 25 disposals. Matthew Goldsworthy and Will Pearce both kicked two goals in important contributions up forward.

The Eagles edged the Redlegs in disposals 299-281, won the tackle count 80-69 and dominated the clearances 39-22. It was a massive win for the Adelaide who put an end to Glenelg's 11-game winning streak at Stratarama Stadium in Round 13. The Crows led at every change, with a five-goal third quarter setting up their 11.15-81 to 15.11-101 win. The Crows got off to a strong start through Lachlan Gollant who kicked two first quarter goals, with the Crows taking a 16-point lead into quarter time.



Spisso Pools

Construction & Restoration

- Swimming Pool Construction
- Custom Pool Design
- Swimming Pool Restorations
- Glass Fencing
- Filtration and Cleaning Systems
- Landscaping and Surrounding Area

Contact: 0414 620 635 spissopools@gmail.com spissopools.wixsite.com/website

Crows soar higher than Eagles in Woodville (cont'd)

Eagles

A strong last quarter saw the Bays register 13 of the last 15 scoring shots of the match, bringing the margin back to 20-points as the Crows recorded their ninth win of the season.

Matt Crouch led the way for the Crows in the midfield with 34 disposals, 12 tackles and seven clearances, alongside Harry Schoenberg who had 29 disposals, 11 tackles and two goals. Jackson Hately (25 disposals, eight clearances, one goal) and Billy Dowling (24 disposals, 12 tackles, one goal) were also influential in the win.

SUN 23 JUL 02:10 PM - Woodville Oval

Adelaide

Elliott Himmelberg (four goals), Lachlan Gollant and Kieren Strachan (two goals) were also amongst the multiple goal kickers for the Crows.

The Crows controlled possession 296-339 and impressively went at 79% disposal efficiency. The Crows also had more inside 50s 37-58 and were more accurate than the Bays from the same amount of scoring shots (26).

Round 9 was the last clash between these two sides earlier this season at Adelaide Oval, where the Crows ran out 23-point winners. The margin could have been a lot bigger as well if the Crows had kicked straight, registering 13.17 on the day to the Eagles 11.6.

End result aside, the Eagles trailed by just four-points at three quarter time of that clash before the Crows broke away in the last quarter, and the Eagles can take confidence from elements of that game and last weekend's win over Norwood.

A win to the Eagles could see them back inside the top five at the conclusion of Round 14, but it is a huge task against an in-form Adelaide side that seems to be hitting its straps at the right time of year. The Crows will be too strong for the Eagles on Sunday.

FOOTBALLEF

Crows by 25-36





The ultimate location for Sports Wear, Club Merchandise & all Online Store needs.



www.sportscentre.com.au

AESS Australian Embroidery Screen Print & Sublimation

Provider of Corporate Wear & School Wear. All decoration completed In-House in our Australian Factory.

www.australianess.com.au



www.clubmedical.com.au







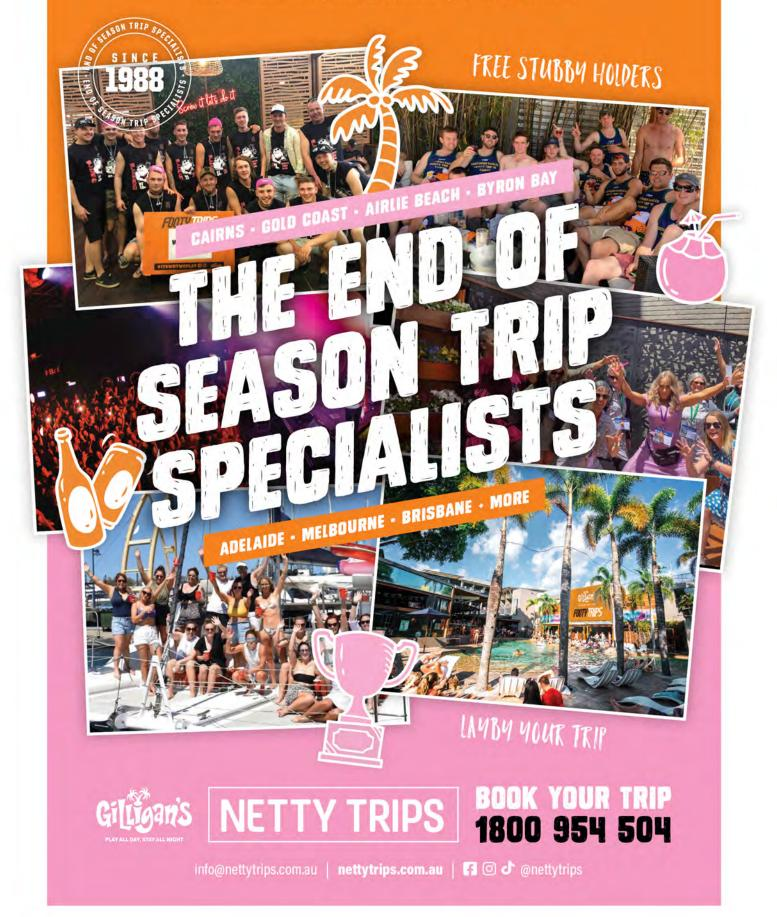
Custom made trophies,

awards, and medals

Email chris@scaess.com.au or jagdish@scaess.com.au to Enquire Today.



info@footytrips.com.au | footytrips.com.au | 🖪 🖸 J @footytrips





Bringing you all the up-to-date AFL and SANFL football stories from around South Australia and Australia



SANEL LEAGUE - PREMIERSHIP LADDER

#	Team	Р	PTS	%	W	L	D	BYE	FOR	AGST	FORF
1	Glenelg	13	22	60.08	11	2	0	0	1156	768	0
2	Sturt	13	22	52.44	11	2	0	0	911	826	0
3	Adelaide	13	18	60.23	9	4	0	0	1151	760	0
4	Port Adelaide	13	14	50.20	7	6	0	0	981	973	0
5	North Adelaide	13	12	46.35	6	7	0	0	782	905	0
6	Central District	13	12	45.74	6	7	0	0	758	899	0
7	Eagles	13	10	48.45	5	8	0	0	801	852	0
8	South Adelaide	13	8	44.11	4	9	0	0	772	978	0
9	West Adelaide	13	6	46.11	3	10	0	0	819	957	0
10	Norwood	13	6	43.37	3	10	0	0	697	910	0

This weekends big round of matches

ROUND 14 22-23 JUL 2023

Central District v South Adelaide	Elizabeth Oval	SAT 02:10 PM
Glenelg v West Adelaide	Glenelg Oval	SAT 02:10 PM
North Adelaide v Norwood	Prospect Oval	SAT 02:10 PM
Port Adelaide v Sturt	Alberton Oval	SUN 01:10 PM
Eagles v Adelaide	Woodville Oval	SUN 02:10 PM

SANFL LEAGUE - LEADING GOALKICKERS

#	Player	Team	Games	Goals
1	Lachie Hosie	Glenelg	13	39
2	Liam McBean	Glenelg	13	36
3	Joshua Hone	Sturt	13	29
4	Luke Reynolds	Glenelg	13	26
5	Private Player	Adelaide	10	23
6	Lachlan Burrows	Sturt	13	22
7	Zachary Sproule	South Adelaide	9	21
8	Connor Ballenden	Eagles	13	20
9	Liam Delahunty	West Adelaide	12	20
10	Private Player	Adelaide	12	20
11	Matthew Allen	Glenelg	13	17
12	Liam Fitt	South Adelaide	12	17
13	Private Player	Port Adelaide	10	17
14	Keenan Ramsey	North Adelaide	8	16
15	Joshua Gore	West Adelaide	13	15
16	Noah Casalini	North Adelaide	9	15
17	Jonathon Beech	West Adelaide	8	15
18	Eamon Wilkinson	South Adelaide	13	14
19	Dyson Hilder	North Adelaide	13	14
20	Thomas Scully	Port Adelaide	13	14
21	Aiden Grace	Central District	13	14
22	Connor McLean	Norwood	12	14
23	Damon Freitag	South Adelaide	10	14
24	Max Beattie	Eagles	13	13
25	Nicholas Lange	Central District	11	13
26	Will Pearce	Eagles	11	13



SERVICES:

www.powerwashpro.com.au

terry@powerwashpro.com.au

- PRESSURE CLEANING
- SOLAR PANEL CLEANING
- GUTTER CLEANING

SPECIALISING PRESSURE CLEANING OF NETBALL AND TENNIS COURTS



SANFL - LEAGUE THE EINAL SCOREBOARD

ROUND 13

West Adelaide 12.9-81

Central District 13.14-92

THE BLOODS

Goal Kickers: Nicholas Steele 4, Liam Delahunty 3, Jonathon Beech 2, Owen Mulady 2, Joel Stevens 1 Best Players: Nicholas Steele, Michael Mattingly, Liam Delahunty, Kobe Ryan, Owen Mulady BULLDOGS

Goal Kickers: Ethan East 4, Nicholas Lange 3, Marcus Barreau 2, Aiden Grace 2, Justin Hoskin 1, Luca Whitelum 1 Best Players: Mani Liddy, George Kendall, Billy McCormack, Aiden Grace, Ethan East

Glenelg 11.15-81

Adelaide 15.11-101

TIGERS Goal Kickers: Lachie Hosie 4, Liam McBean 4, Luke

Reynolds 2, Brett Turner 1 Best Players: Corey Lyons, Jonty Scharenberg, Lachie

Hosie, Liam McBean, Brett Turner ADELAIDE

Goal Kickers: Private player 4, Private player 3, Private

player 2, Private player 2, Riley Clamp 1, Hugh Haysman 1, Private player 1, Private player 1

Best Players: Private player, Private player, Private player, Private player, Private player, Patrick Parnell

Port Adelaide 14.7-91 North Adelaide 6.17-53

MAGPIES

Goal Kickers: Private player 3, Private player 3, Cody Szust 2, Private player 2, Jed Hagan 1, Thomas Scully 1, Private player 1, Private player 1 Best Players: Private player, Cam Sutcliffe, Private player, Private player, Private player ROOSTERS Goal Kickers: Aaron Young 3, Dyson Hilder 1, Andrew Moore 1, Jesse White 1

Best Players: Mitchell Harvey, Campbell Combe, Aaron Young, Reed van Huisstede, Jackson McCann





Escape to the beautiful Western Fleurieu Peninsula and experience this wonderful hidden paradise.

Managing over 120 Holiday Rental Properties, <u>Fleurieu Accommodation</u> can offer the perfect coastal getaway suitable for every member of the family.

08 8558 3050 fleurieuaccommdation.com.au

South Australian Footballer Magazine - Your weekly BIBLE of South Australian Football

Eagles 9.9-63 Norwood 7.10-52

EAGLES

Goal Kickers: Matthew Goldsworthy 2, Will Pearce 2, Luke Beecken 1, Zac Buck 1, Jesse Lonergan 1, Sam Nicholls 1, James Rowe 1

Best Players: James Rowe, Adam D'Aloia, David Brinker-Ritchie, Joseph Sinor, Sam Nicholls

REDLEGS

Goal Kickers: Baynen Lowe 2, Liam Robinson 2, Luke Bogle 1, Goy Lok 1, Izaak Twelftree Conor 1

Best Players: Baynen Lowe, Nikolaus Rokahr, Goy Lok, Alec Wright, Thomas Donnelly

Sturt 17.5-107

South Adelaide 11.7-73

DOUBLE BLUES

Goal Kickers: Lachlan Burrows 5, Joshua Hone 4, Patrick Wilson 2, Sam Breuer 1, Jared Dakin 1, Manguru Frederick 1, James Mathews 1, Charlie Molan 1, Chad Reschke 1 Best Players: Lachlan Burrows, Joshua Hone, Tom Lewis, Patrick Wilson, Guy Page PANTHERS

Goal Kickers: Liam Fitt 4, Zachary Sproule 2, Eamon Wilkinson 2, Aaron Douglass 1, Hayden Sampson 1, Ben Shillabeer 1

Best Players: Liam Fitt, Sid Draper, Kobe Mutch, Keegan Brooksby, Joseph Haines



Bringing you all the up-to-date AFL and SANFL football stories from around South Australia and Australia



	SANFL RE	SE	RV	ES - I	PRE	MI	ER	SHI	LA		R
#	Team	Р	PTS	%	W	L	D	BYE	FOR	AGST	FORF
1	Glenelg	13	22	61.09	11	2	0	0	1071	682	0
2	Central District	13	18	53.09	9	4	0	0	874	772	0
3	Sturt	13	16	58.10	8	5	0	0	961	693	0
4	South Adelaide	13	15	52.13	7	5	1	0	854	784	0
5	Eagles	13	12	50.05	6	7	0	0	926	924	0
6	Norwood	13	10	46.35	5	8	0	0	808	935	0
7	West Adelaide	13	7	40.07	3	9	1	0	656	981	0
8	North Adelaide	13	4	38.43	2	11	0	0	630	1009	0

THIS WEEKENDS BIG ROUND OF MATCHES

ROUND 14 - SAT 22 JUL 2023

North Adelaide v Norwood	Prospect Oval	11:30 AM
Central District v South Adelaide	Elizabeth Oval	11:30 AM
Glenelg v West Adelaide	Glenelg Oval	11:30 AM
Sturt v Eagles	Unley Oval	02:45 PM

SANFL Reserves - Leading Goalkickers

#	Player	Team	Games	Goals
1	Chad Reschke	Sturt	10	37
2	Nicholas Leck	Glenelg	12	31
3	Austin Kitschke	Glenelg	11	26
4	Daniel Sladojevic	Eagles	9	24
5	Lachlan Pascoe	Norwood	12	22
6	Koby Cockshell	South Adelaide	11	19
7	Mackinley Miller	Glenelg	13	18
8	Jack Yates	Glenelg	13	16
9	Lukas Cooke	Eagles	12	15
10	Nicolas Dunshea	South Adelaide	11	15
11	Joshua Byrne	North Adelaide	10	15
12	Beau Thomas	Central District	13	13
13	Daniel Menzel	Eagles	4	13
14	Tyson Richard	Central District	12	12
15	Izaak Twelftree Conor	Norwood	12	12
16	Jordan tippins	Central District	11	11
17	Kim Kantilla	South Adelaide	8	11
18	Brody Mair	Eagles	7	11
19	Liam Robinson	Norwood	6	11
20	Ned Stevens	West Adelaide	5	11
21	Luke Giacometti	Sturt	10	10
22	Blake Tabe	Sturt	10	10
23	Will Chandler	Glenelg	8	9
24	Blake Launer	Central District	7	9
25	Nicholas Steele	West Adelaide	11	8
26	Tye Bedford	Sturt	8	8

SANFL - RESERVES THE FINAL SCOREBOARD

ROUND 13

Glenelg 12.12-84 North Adelaide 5.8-38

TIGERS

Goal Kickers: Austin Kitschke 2, Darcy Scott 2, Hunter Window 2, Jack Yates 2, Angus Cole 1, Jared Deep 1, Nicholas Leck 1, Archie Lovelock 1 Best Players: Jared Deep, Hunter Window, Hugh Stagg,

Brady Searle, Archie Lovelock ROOSTERS

Goal Kickers: Noah Casalini 2, Blayne O'Loughlin 1, Joshua Byrne 1, Liam Hoy 1 **Best Players: James White, Karl Finlay, Liam Hoy,** Brodie Lake, Blayne O'Loughlin

West A	delaide	6.4-40
Central	District	14.6-90

THE BLOODS

Goal Kickers: Michael Laudato 3, Mitchell Hahn 2, Harrison **Barker 1**

Best Players: Jed Obst, Michael Laudato, Jordan White, **Bailey Chamberlain, Riley Corbett**

BULLDOGS

Goal Kickers: Tyson Richard 4, Beau Thomas 4, Jordan Tippins 2, Christopher Hooper 1, Blake Launer 1, Anzac Lochowiak 1, Christopher Olsson 1 **Best Players: Will Splann, Beau Thomas, Christopher Olsson, Fletcher Carroll, William McCabe**

Eagles	16.11-107
Norwood	11 /-70

EAGLES

Goal Kickers: Lukas Cooke 2, Brody Mair 2, Jay Watson 2, Patrick Weckert 2, Bailey Arthur 1, Jack Firns 1, Kade Herbert 1, Tyran Hill 1, Sebastian Menta 1, Troy Menzel 1, Oliver Siney 1, Private player 1 Best Players: Private player, Will Neumann, Jay Watson, Kade Herbert, Lachlan Hoile REDLEGS Goal Kickers: Beau Baldwin 2, noah hyde 2, Benjamin Jarvis 2, Lachlan Pascoe 2, Matthew Dnistriansky 1, Jayden Gale 1, Finn Heard 1 Best Players: Alex van Wyk, Harvey Pedler, Jayden Gale, Finn Heard, Isaac Saywell

Sturt	15.11-101
South Adelaide	7.7-49

DOUBLE BLUES

Goal Kickers: James Richards 3, Joshua Shute 2, Joel Thiele 2, Angus Anderson 1, William Crane 1, Daniel Fahey-Sparks 1, Jordan Hein 1, Hugo Kittel 1, Will Spain 1, Blake Tabe 1, Heath Wingard 1 Best Players: Joel Thiele, Angus Anderson, Rory Illman, Joshua Shute, Daniel Fahey-Sparks PANTHERS Goal Kickers: Oliver Megins 3, Koby Cockshell 1, Nicolas

Dunshea 1, Nicholas Kraemer 1, Sam Ramsay 1 Best Players: Lachlan Scott, Damon Freitag, Kyan Smith



Enjoy A Laugh With Sturt and Carlton Legend on **The Peter Motley Experience Podcast**

Hosted by Paul Rowse from The Laughter Project

This podcast is so funny but most of all I just love my mate Peter Motley. He's my Brother

 \approx

What a great story, Peter is a true friend and champion. We were great team mates together and have so many good memories. Michael Graham (The Flash) | Rick Davies (Jumbo Prince)

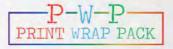
Link to podcast: pod.co/the-peter-motley-experience

What a great friend and a legend Motts is. Team mates and friends for life. Craig Bradley(Braddles)



Scan now and listen to the podca





0

89 South Road Hindmarsh SA 5007 www.printwrappack.com

If it comes in a bottle or a can we can label it. Add a personal touch to celebrate a significant milestone or corporate event

VEN FOO

00

PREMIERS 202

CONTACT

0

Birthdays Weddings Anniversaries Career milestones Corporate events

0

1



D

F 🞯

@printwrappack

____ ⊲ _

Please call Print Wrap & Pack on 08 7078 6186 or email your artwork to sales@printwrappack.com

for more information



Bringing you all the up-to-date AFL and SANFL football stories from around South Australia and Australia



	SANFL	U1	8 - 1	REM	IE:	SH	P	LAI	DEF		
#	Team	Р	PTS	%	W	L	D	BYE	FOR	AGST	FORF
1	Eagles	14	20	58.11	10	4	0	0	1106	797	0
2	Central District	14	18	58.56	9	5	0	0	1050	743	0
3	South Adelaide	14	16	55.04	8	6	0	0	1053	860	0
4	Sturt	14	16	53.68	8	6	0	0	1027	886	0
5	Glenelg	14	14	50.95	7	7	0	0	907	873	0
6	North Adelaide	14	14	50.42	7	7	0	0	895	880	0
7	Norwood	14	12	39.78	6	8	0	0	719	1088	0
8	West Adelaide	14	2	33.94	1	13	0	0	666	1296	0

THIS WEEKENDS BIG ROUND OF MATCHES

ROUND 15 22-23 JUL 2023

West Adelaide v Glenelg	Richmond Oval	SAT 11:00 AM
Sturt v Eagles	Unley Oval	SAT 12:10 PM
Norwood v North Adelaide	Norwood Oval	SUN 11:00 AM
South Adelaide v Central District	Flinders Uni Oval	SUN 11:00 AM

SANFL U18 - LEADING GOALKICKERS

#	Player	Team	Games	Goals
1	Liam Fawcett	Central District	11	27
2	Jack Delean	South Adelaide	9	26
3	Evan Bradley	North Adelaide	14	22
4	Charlie Nicholls	Central District	14	21
5	Jay PolKinghorne	Norwood	8	17
6	Joshua Capogreco	Eagles	14	16
7	Izaac Niemann	Eagles	12	16
8	William O'Brien	Central District	11	16
9	Kalan Caputo	North Adelaide	13	15
10	Cohen Shortridge	South Adelaide	10	15
11	George Pope	Sturt	13	13
12	Thomas Cochrane	Central District	12	13
13	Sam Waltham	Sturt	10	13
14	William Rowlands	Norwood	8	13
15	Phoenix Hargrave	South Adelaide	13	12
16	Jonty Koehne	West Adelaide	10	12
17	Zac Earl	Glenelg	9	12
18	Isaiah Faddoul	Sturt	8	12
19	Declan Gladigau	Sturt	11	11
20	Wil Thomas	Sturt	10	11
21	Charlie McAuliffe	Gleneig	9	11
22	Conor Gluyas	Glenelg	9	11
23	Patrick Toole	Eagles	9	11
24	Harrison Francis	Glenelg	8	11
25	Ashton Moir	Glenelg	5	11
26	Judd Hansen	West Adelaide	14	10



· General plumbing and gas fitting contractors

- Hot water service and replacement
- Drain cleaning and cctv
- Domestic and commercial plumbing



gavin.brennan@hotmail.com



SANFL - U18 THE FINAL SCOREBOARD

ROUND 14

North A	delaide	8.5-53
Glenelg		14.12-96

ROOSTERS

Goal Kickers: Evan Bradley 3, Toby Turner 2, Harrison Dallimore 1, Owen Kalic 1, Angus Tully 1 Best Players: Hunter Press, Jed Dignan, Kalan Caputo, **Darcy Kelly, Evan Bradley** TIGERS

Goal Kickers: Harrison Francis 3, Conor Gluyas 3, Benjamin Camporeale 2, Angus Clarke 1, Mitchell Cornolo 1, Benjamin Dewhirst 1, Charlie McAuliffe 1, Anders McShane 1, Ashton Moir 1 Best Players: Tom Corcoran, Benjamin Camporeale, Benjamin Ridgway, Lucas Camporeale, Harrison Francis

South Adelaide 12.10-82

Sturt 9.6-60

PANTHERS

895T H

Goal Kickers: Jake Agnew 4, Jack Delean 2, Kaleel Ross 2, Ryan Borlace 1, Taylor Goad 1, Sebastian Oliver 1, Cohen Shortridge 1 Best Players: Taylor Goad, Tom Wheaton, Jake Agnew,

Phoenix Hargrave, Nicholas Schroder DOUBLE BLUES

Goal Kickers: Isaiah Faddoul 2, Jasper Maher 2, Luca Slade 2, Kobe McEntee 1, Loch Rawlinson 1, Wil Thomas 1 Best Players: Wil Thomas, Declan Gladigau, Loch **Rawlinson, Ned Atkinson, Thomas McCourt**

Norwood	6.7-43
Eagles	8.16-64

REDLEGS

Goal Kickers: Darci Best 1, Cody Duncan 1, Jake Hill 1, William Prescott 1. William Rowlands 1. Olly Sellen 1 Best Players: Connor Butcher, Jacob Newton, William **Rowlands, Matt Williams, Anthony Mustaca** EAGLES

Goal Kickers: Joshua Capogreco 2, Izaac Niemann 2, Tyler Welsh 2, Charlie West 2, Jett Hasting 1 Best Players: Charlie West, Jake Andrews, Tate Delmenico, Jett Hasting, Brodie Harris

Central District	7.10-52
West Adelaide	10.12-72

BULLDOGS

Goal Kickers: Liam Fawcett 2, Brody Wilton 2, Riley McDonald 1, William O'Brien 1, Trent Tattoli 1 Best Players: Lachie Giles, Samuel Sibbick, James Noack. Beau Ryan, Brody Wilton THE BLOODS

Goal Kickers: Kade Hilton 4, Max Downs 2, Jordan Brown 1, Charlie Haysman 1, Jonty Koehne 1, Caleb McCormick 1 **Best Players: Kade Hilton, Carter Wright, Padrick** O'Donoghue, Jonty Koehne, Max Downs



If it comes in a bottle > Birthdays or a can we can label > Weddings it. Add a personal touch to celebrate a > Career milestones significant milestone > Corporate events or corporate event

- - > Anniversaries

4

- O

0

Please call Print Wrap & Pack on 08 7078 6186 or

email your artwork to sales@printwrappack.com

7



Bringing you all the up-to-date AFL and SANFL football stories from around South Australia and Australia



	SANFL U	16	- P	REMI	ERS	HI		AD	DER		
#	Team	Р	PTS	%	W	L	D	BYE	FOR	AGST	FORF
1	Sturt	14	22	62.69	11	3	0	0	1025	610	0
2	Glenelg	14	16	51.61	8	6	0	0	945	886	0
3	Central District	14	16	50.52	8	6	0	0	966	946	0
4	North Adelaide	14	14	50.67	7	7	0	0	974	948	0
5	Eagles	14	14	49.31	7	7	0	0	934	960	0
6	West Adelaide	14	14	47.94	7	7	0	0	839	911	0
7	South Adelaide	14	8	45.06	4	10	0	0	804	980	0
8	Norwood	14	8	43.66	4	10	0	0	848	1094	0

THIS WEEKENDS BIG ROUND OF MATCHES

ROUND 15 22-23 JUL 2023

Sturt v Eagles	Unley Oval	SAT 10:00 AM
West Adelaide v Glenelg	Richmond Oval	SAT 01:30 PM
South Adelaide v Central District	Noarlunga Oval	SUN 11:00 AM
Norwood v North Adelaide	Norwood Oval	SUN 01:30 PM

SANFL U16 - LEADING GOALKICKERS

#	Player	Team	Games	Goals
1	Douglas Cochrane	Central District	11	38
2	Gill Wakelin	Sturt	7	23
3	Robert Varcoe	Norwood	13	22
4	Jacob McGarry	South Adelaide	14	20
5	Jay Saunders	North Adelaide	14	19
6	Hamish Collins	North Adelaide	11	18
7	Lachlan Faulkhead	North Adelaide	9	17
8	Ned McCarthy	Glenelg	9	17
9	Jonty Klemm	West Adelaide	8	17
10	Jevan Phillipou	Eagles	11	16
11	Mitchell Stevenson	Norwood	10	16
12	Private Player	Glenelg	9	16
13	William Prescott	Norwood	7	16
14	Noah Kliems Carlaw	South Adelaide	12	15
15	Jamie Russell	Eagles	14	14
16	Aidan Schubert	Central District	4	14
17	Zanen Syrokos	West Adelaide	14	13
18	Reed Francis-Nia Nia	Glenelg	13	13
19	Hudson Voigt	South Adelaide	14	12
20	Charlie Dickeson	North Adelaide	13	12
21	Memphis Webb	North Adelaide	13	12
22	Cain Florance	South Adelaide	13	12
23	Ryan Davies	Sturt	12	12
24	Cameron Nairn	Central District	14	11
25	Patrick Carman	South Adelaide	14	11
26	Mitchell Marsh	West Adelaide	13	11



SANFL - U16 The Einal Scoreboard

ROUND 14

Central District 10.7-67 West Adelaide 9.3-57

BULLDOGS

Goal Kickers: Aidan Schubert 5, Matthew LeRay 2, Douglas Cochrane 1, Cameron Nairn 1, Dyson Sharp 1 Best Players: Aidan Schubert, Hayden Henke, Dyson Sharp, Jermaine Miller, Cameron Nairn THE BLOODS

Goal Kickers: Jonty Klemm 4, Patrick Amber 1, Diego Bueti 1, Gus Downs 1, Lukas Eagleton 1, Archie Walsh 1 Best Players: Patrick Amber, Archie Walsh, Lucas White, Jaylen Sochacki, Joshua Goldie

South Adelaide 3.6-24 Sturt 10.13-73

PANTHERS

Goal Kickers: Patrick Carman 1, Cain Florance 1, Jacob McGarry 1

Best Players: Jesse Nye, Jake Wigzell, Brady McDonald, Kodah Edwards, Joshua Viney

DOUBLE BLUES

Goal Kickers: Noah Roberts-Thomson 2, Harley Barker 1, Tadhg Brophy 1, Jett Dahlitz 1, Ryan Huddy 1, Louis Kellaway 1, Noah Mennillo 1, Curtis Mundy 1, Harry White 1 Best Players: Sam White, Jett Dahlitz, Noah Roberts-Thomson, Blake Thredgold, Kale Matthews-Hampton

North Adelaide	14.6-90
Glenela	9.10-64

ROOSTERS

Goal Kickers: Lachlan Faulkhead 5, Charlie Dickeson 3, Hamish Collins 1, Ben Francou 1, Harry Maxwell 1, Blake Oudshoorn-Bennier 1, Jay Saunders 1, Memphis Webb 1 Best Players: Jayden Hawkins, Sam Cumming, Blake Oudshoorn-Bennier, Charlie Dickeson, Lachlan Faulkhead TIGERS

Goal Kickers: Timothy Alver 2, Ned McCarthy 2, Alexander Vonarx 2, Kobe Gibson 1, Travis Wilson 1, Private player 1 Best Players: Patrick Hutchins, Timothy Alver, Kobe Gibson, Isaiah Clothier, Alexander Vonarx

Norwood	8.8-56
Eagles	14.17-101

REDLEGS

Goal Kickers: Mitchell Stevenson 5, Robert Varcoe 2, Jack Hayter 1

Best Players: Mitchell Stevenson, Jeff Rozenbilds, Darcy Speyer, Jim Kelly, Patrick Bowden EAGLES

Goal Kickers: Jevan Phillipou 6, Khye Maddern 2, James Chalubek 1, Wil Fiegert 1, Brock Jamieson 1, Jamie Russell 1, Lachlan Sands 1, Mitchell Scholes 1 Best Players: Jevan Phillipou, Elliot Stubing, Jack Cook, Lachlan Sands, Hayden Willmott



ndis

REGISTERED NDIS PROVIDER

Specialist Disability Accomodation

- Group/Centre Activities
- Participate community
- Household Tasks
- Development Life Skills
- Daily Task/Shared Living
- Assist–Travel/Transport
- Assist–Personal Activities
 - Accommodation/Tenancy

We'd Love To hear From You

Contact Us

€ 0450 041 420
 ■ caringsa@outlook.com
 ⊕ www.caringsa.com.au

GO 2 COACH[®] Training made easy!

> For Clubs, School & individual coaches

1.

2.

3.

4.

U8 - U18s, 20+ weeks of suggested training programs. Developed & endorsed by professional athletes & coaches

Focus on FUNdamentals with videos & animations to engage players

Clubs & schools ability to create their own unique training programs & allocate these directly to coaches

5. Monthly & Annual subscription, starting from \$2.70 per user per week

Have a look around

GO 2 COACH



Abbey

Holmes

www.go2coach.com.au





SA Family-owned business operating for 20 years now. We cater to the services below, where we tailor your needs to suit your requirements and budget. Call us today to discuss how we can help you, for your home or business

- Network cabling and certification on all data products
- Optical fibre cabling systems
- Security & Access control
- CCTV systems for the home and business
- MATV systems for the home and business
 - Nurse call systems





sales@mrcomms.com.au

2023 ADELAIDE CROWS - TACKLES PER GAME LEADERS

Rank	Name	Games	Average
1	Rory Laird	17	7.76
2	Jordan Dawson	17	6.24
3	Rory Sloane	17	5.18
4	Sam Berry	4	4.75
5	Ben Keays	17	4.41
6	Max Michalanney	17	3.53
7	Izak Rankine	17	3.24
7	Josh Rachele	17	3.24
9	Jake Soligo	16	3.19
10	Chayce Jones	15	3.00
10	Tyler Brown	1	3.00
12	Reilly O'Brien	17	2.88
13	Lachlan Murphy	16	2.75
14	Brodie Smith	16	2.62
15	Josh Worrell	6	2.33
16	Luke Pedlar	16	2.31
17	Matt Crouch	1	2.00
18	Lachlan Sholl	16	1.94
19	Wayne Milera	16	1.88
20	Darcy Fogarty	15	1.73
21	Mitchell Hinge	16	1.69
22	Lachlan Gollant	3	1.67
22	Riley Thilthorpe	15	1.67



2023 ADELAIDE CROWS - EFFECTIVE DISPOSALS PER GAME LEADERS

Rank	Name	Games	Average
1	Rory Laird	17	21.18
2	Jordan Dawson	17	20.06
3	Brodie Smith	16	16.69
4	Wayne Milera	16	15.00
5	Mitchell Hinge	16	14.31
6	Rory Sloane	17	14.29
7	Chayce Jones	15	13.53
8	Ben Keays	17	13.29
9	Lachlan Sholl	16	13.06
10	Josh Worrell	6	12.50
11	Tom Doedee	11	12.27
12	Josh Rachele	17	11.12
13	Jake Soligo	16	10.62
14	Matt Crouch	1	10.00
15	Lachlan Murphy	16	9.81
16	Izak Rankine	17	9.71
17	Reilly O'Brien	17	9.47
18	Ned McHenry	11	9.09
		a second second second	

GARDEN MASTER THE HOME OF QUALITY SHEDS (08) 8297 3666

www.gardenmaster.net.au admin@gardenmaster.net.au 7 Lindfield Ave, Edwardstown

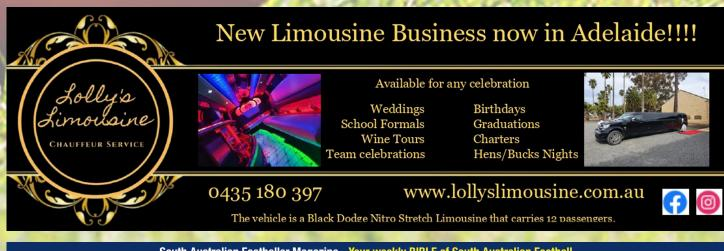


Rank	Name	Games	Average
1	Taylor Walker	16	7.38
2	Rory Laird	17	6.82
3	Izak Rankine	17	6.59
3	Jordan Dawson	17	6.59
5	Ben Keays	17	6.24
6	Josh Rachele	17	5.82
7	Darcy Fogarty	15	5.53
8	Reilly O'Brien	17	5.00
8	Lachlan Murphy	16	5.00
10	Rory Sloane	17	4.94
11	Luke Pedlar	16	4.75
12	Lachlan Gollant	3	4.33
12	Riley Thilthorpe	15	4.33
14	Chayce Jones	15	4.27
15	Jake Soligo	16	4.12
15	Lachlan Sholl	16	4.12
17	Wayne Milera	16	3.69
18	Ned McHenry	11	3.64
19	Mitchell Hinge	16	3.62
20	Shane McAdam	2	3.50
21	Brodie Smith	16	3.06
22	Harry Schoenberg	5	2.80
23	Sam Berry	4	2.75




2023 ADELAIDE CROWS - CLEARANCES PER GAME LEADERS

Rank	Name	Games	Average
1	Rory Laird	17	6.65
2	Rory Sloane	17	3.88
3	Jordan Dawson	17	3.59
4	Reilly O'Brien	17	3.35
5	Ben Keays	17	2.82
6	Jake Soligo	16	2.62
7	Chayce Jones	15	2.47
8	Lachlan Murphy	16	2.19
9	Sam Berry	4	2.00
10	Izak Rankine	17	1.88
11	Josh Rachele	17	1.65
12	Luke Pedlar	16	1.44
13	Lachlan Sholl	16	1.38
14	Brodie Smith	16	1.25
15	Harry Schoenberg	5	1.20
15	Riley Thilthorpe	15	1.20
17	Matt Crouch	1	1.00
18	Taylor Walker	16	0.81



2023 ADELAIDE CROWS - CONTESTED POSSESSIONS PER GAME LEADERS

Rank	Name	Games	Average
1	Rory Laird	17	14.12
2	Jordan Dawson	17	9.53
3	Rory Sloane	17	8.88
4	Reilly O'Brien	17	8.00
5	Ben Keays	17	7.88
6	Izak Rankine	17	7.59
7	Josh Worrell	6	7.00
8	Jake Soligo	16	6.88
9	Riley Thilthorpe	15	6.87
10	Chayce Jones	15	6.47
11	Taylor Walker	16	6.19
12	Lachlan Murphy	16	6.00
13	Josh Rachele	17	5.76
14	Luke Pedlar	16	5.69
14	Mitchell Hinge	16	5.69
16	Brodie Smith	16	5.44
17	Wayne Milera	16	5.38
18	Sam Berry	4	5.25
19	Lachlan Sholl	16	4.94
20	Tom Doedee	11	4.55
21	Darcy Fogarty	15	4.40
22	Elliott Himmelberg	3	4.33
23	Lachlan Gollant	3	4.00



2023 ADELAIDE CROWS - METRES GAINED PER GAME LEADERS

Rank	Name	Games	Average
1	Brodie Smith	16	531.25
2	Jordan Dawson	17	521.76
3	Mitchell Hinge	16	397.69
4	Chayce Jones	15	361.20
5	Josh Worrell	6	343.00
6	Josh Rachele	17	312.94
7	Rory Laird	17	293.06
8	Lachlan Sholl	16	289.00
9	Wayne Milera	16	284.00
10	Taylor Walker	16	279.88
11	Izak Rankine	17	273.06
12	Rory Sloane	17	269.24
13	Jake Soligo	16	266.88
14	Lachlan Murphy	16	248.50
15	Ben Keays	17	245.18
16	Luke Pedlar	16	232.00
17	Lachlan Gollant	3	211.67
18	Nick Murray	16	205.44
			and the second second



Inclusion Management 0451 090 970 Shop 4-5, 61 Beach Rd Christies Beach SA 5169 www.inclusion-management.com enquiries@inclusion-management.com

Have an NDIS Plan and need assistance?

Inclusion Management is the disability service that puts you first and aims to create opportunity, promote independence and progression in a safe, non-discriminative environment.

Our direction is led by your choice, needs and goals by providing key disability services to those who seek support.

• Support Coordination

A support coordinator will work with you to ensure a mix of supports are used to increase your capacity to maintain relationships, manage service delivery tasks, live more independently and be included in your community.

Support Services

Support workers can assist you with social and community outings and inclusion, daily living assistance, shopping, cooking, cleaning and gardening,

 SLES (School Leaver Employment Support)
 SLES is designed to support you to become prepared for work. This means you are ready to enter the world of work. Being prepared gives you the best chance of success in finding, and keeping a job.



everywhere at home?

Fur

The Game Changing Deshedding Brush

Take $\frac{10\%}{0}$ OFF

PROMO CODE : SAFOOTBALLREFURESH

Expiration date: October 31st, 2023



Refuresh



@refuresh



🙆 @refuresh_australia

www.refuresh.com.au




Refuresh

Refuvesh



Rank	Name	Games	Average
1	Jordon Butts	15	86.47
2	Nick Murray	16	86.38
3	Matt Crouch	1	83.33
4	Tom Doedee	11	81.80
5	Wayne Milera	16	81.34
6	Max Michalanney	17	80.83
7	Josh Worrell	6	78.96
8	Brodie Smith	16	78.76
9	Shane McAdam	2	78.57
10	Patrick Parnell	4	78.05
11	Ned McHenry	11	76.32
12	Mitchell Hinge	16	76.08
13	Lachlan Sholl	16	75.97
14	Lachlan Gollant	3	75.00
15	Rory Laird	17	74.24
16	Chayce Jones	15	73.25
17	Elliott Himmelberg	3	73.01
18	Rory Sloane	17	72.95
19	Harry Schoenberg	5	72.92
20	Jordan Dawson	17	71.49
21	Reilly O'Brien	17	70.30
22	Jake Soligo	16	69.91
23	Riley Thilthorpe	15	69.45




2023 ADELAIDE CROWS - DISPOSALS PER GAME LEADERS

R	ank	Name	Games	Average
	1	Rory Laird	17	28.53
	2	Jordan Dawson	17	28.06
	3	Brodie Smith	16	21.19
	4	Ben Keays	17	19.82
	5	Rory Sloane	17	19.59
	6	Mitchell Hinge	16	18.81
	7	Chayce Jones	15	18.47
	8	Wayne Milera	16	18.44
	9	Lachlan Sholl	16	17.19
	10	Josh Rachele	17	16.18
	11	Josh Worrell	6	15.83
	12	Izak Rankine	17	15.71
1	13	Jake Soligo	16	15.19
11	14	Tom Doedee	11	15.00
and the second	15	Lachlan Murphy	16	14.75
-	16	Reilly O'Brien	17	13.47
	17	Taylor Walker	16	12.06
(18	Matt Crouch	11	12.00



2023 ADELAIDE CROWS - KICKS PER GAME LEADERS

Rank	Name	Games	Average
1	Jordan Dawson	17	18.12
2	Brodie Smith	16	15.25
3	Mitchell Hinge	16	13.56
4	Chayce Jones	15	12.80
5	Josh Worrell	6	11.50
6	Rory Laird	17	11.41
7	Lachlan Sholl	16	10.94
8	Josh Rachele	17	10.24
9	Wayne Milera	16	10.19
10	Rory Sloane	17	10.18
11	Izak Rankine	17	10.00
12	Ben Keays	17	9.88
13	Taylor Walker	16	9.25
14	Jake Soligo	16	9.06
15	Lachlan Murphy	16	8.69
16	Tom Doedee	11	8.36
17	Luke Pediar	16	8.31
18	Patrick Parnell	4	7.75
19	Darcy Fogarty	15	7.60
20	Max Michalanney	17	6.94
21	Ned McHenry	11	6.82
22	Sam Berry	4	6.75
23	Nick Murray	16	6.62



2023 ADELAIDE CROWS - GOALS PER GAME LEADERS

Rank	Name	Games	Average
1	Taylor Walker	16	3.12
2	Izak Rankine	17	1.88
3	Darcy Fogarty	15	1.80
4	Luke Pedlar	16	1.31
5	Riley Thilthorpe	15	1.13
6	Lachlan Gollant	3	1.00
6	Shane McAdam	2	1.00
6	Josh Rachele	17	1.00
9	Ben Keays	17	0.82
10	Lachlan Murphy	16	0.50
11	Chayce Jones	15	0.47
12	Jake Soligo	16	0.44
13	Ned McHenry	11	0.36
14	Elliott Himmelberg	3	0.33
15	Jordan Dawson	17	0.29
15	Rory Sloane	17	0.29
17	Lachlan Sholl	16	0.25
18	Reilly O'Brien	17	0.24





Rank	Name	Games	Average
1	Jordan Dawson	17	116.94
2	Rory Laird	17	107.76
3	Reilly O'Brien	17	91.24
4	Brodie Smith	16	82.06
5	Ben Keays	17	80.71
6	Rory Sloane	17	78.12
7	Izak Rankine	17	74.76
8	Josh Rachele	17	73.82
9	Taylor Walker	16	73.50
10	Chayce Jones	15	72.13
11	Mitchell Hinge	16	70.81
12	Wayne Milera	16	67.88
13	Lachlan Sholl	16	67.75
14	Josh Worrell	6	64.50
15	Jake Soligo	16	62.94
16	Darcy Fogarty	15	60.40
17	Lachlan Murphy	16	60.31
18	Luke Pedlar	16	58.19
19	Riley Thilthorpe	15	56.80
20	Tom Doedee	11	55.55
21	Max Michalanney	17	51.29
22	Sam Berry	4	49.25
23	Elliott Himmelberg	3	46.00



2023 ADELAIDE CROWS - SUPERCOACH SCORE PER GAME LEADERS

Rank	Name	Games	Average
1	Jordan Dawson	17	117.76
2	Rory Laird	17	116.12
3	Reilly O'Brien	17	98.29
4	Brodie Smith	16	83.44
5	Taylor Walker	16	83.00
6	Rory Sloane	17	82.29
7	Izak Rankine	17	81.65
7	Ben Keays	17	81.65
9	Chayce Jones	15	79.60
10	Josh Worrell	6	79.50
11	Mitchell Hinge	16	79.06
12	Josh Rachele	17	76.06
13	Wayne Milera	16	75.19
14	Jake Soligo	16	69.75
15	Darcy Fogarty	15	69.13
16	Tom Doedee	11	68.09
17	Lachlan Sholl	16	67.44
18	Riley Thilthorpe	15	65.07





A conversation could change a life. Ask R U OK?

ruok.org.au/sport

Backed by **Backed by Backed by**

WE WONT MISS THE MARK

With access to a wide range of insurance covers, let MGA keep you ahead of the game with sourcing and comparing policies

> MGA Offices Australia wide

www.mga.com

MGA Insurance Brokers Pty Ltd ABN: 29 008 096 277 AFSL: 244601

- Property Business Motor Strata Marine
- Livestock Farm Crop General Liability
- Management Liability Professional Indemnity
- Crime Cyber Liability + many more risks covered

Call us for a quote 8291 2300



STANDING BY YOU



2023 PORT ADELAIDE - TACKLES PER GAME LEADERS


Rank	Name	Games	Average
1	Willem Drew	17	6.53
2	Sam Hayes	1	6.00
3	Connor Rozee	17	4.76
4	Oliver Wines	17	3.76
5	Brynn Teakle	4	3.50
6	Scott Lycett	11	3.45
7	Darcy Byrne-Jones	16	3.25
8	Sam Powell-Pepper	17	3.24
8	Zak Butters	17	3.24
10	Jason Horne-Francis	16	3.19
11	Dan Houston	17	3.12
12	Travis Boak	14	3.07
13	Jed McEntee	14	2.79
14	Jackson Mead	6	2.67
15	Willie Rioli	12	2.58
16	Miles Bergman	17	2.47
17	Ryan Burton	14	2.29
18	Charlie Dixon	11	2.27
19	Todd Marshall	14	2.21
20	Kane Farrell	15	2.07
21	Tom Clurey	1	2.00
22	Francis Evans	5	1.80
23	Xavier Duursma	8	1.75



2023 PORT ADELAIDE - EFFECTIVE DISPOSALS PER GAME LEADERS

Rank	Name	Games	Average
1	Dan Houston	17	19.12
2	Zak Butters	17	18.59
3	Connor Rozee	17	17.41
4	Oliver Wines	17	16.06
5	Kane Farrell	15	13.53
6	Dylan Williams	14	13.43
7	Travis Boak	14	12.36
8	Willem Drew	17	12.06
8	Jason Horne-Francis	16	12.06
10	Xavier Duursma	8	11.50
11	Ryan Burton	14	10.50
12	Lachlan Jones	8	9.62
13	Aliir Aliir	17	9.12
14	Riley Bonner	10	9.00
15	Darcy Byrne-Jones	16	8.88
16	Sam Powell-Pepper	17	8.82
17	Miles Bergman	17	8.76
18	Trent McKenzie	14	8.64
	CLOSED DOMESTIC	100 C 10 A 10	

myoh



credencebookkeepingservices.com.au

2/370 Main South Road, Morphett Vale

 Payroll services including STP, superannuation, Workcover

- reconciliations
- BAS quarterly and IAS monthly lodgements
- Setting up new cloud based accounting systems
- Maintaining all records to Profit & Loss and Trial Balance reporting

08 8384 4279 Or 0408 486 117 📞 linda@credencebookkeepingservices.com.au 📷 Get in touch for a free no obligation discussion to see how I can assist your business.

@ quickbooks



2023 PORT ADELAIDE - SCORE INVOLVEMENTS PER GAME LEADERS

Rank	Name	Games	Average
1	Jeremy Finlayson	15	6.93
2	Connor Rozee	17	6.76
3	Zak Butters	17	6.53
4	Mitch Georgiades	2	6.50
5	Charlie Dixon	11	6.36
6	Darcy Byrne-Jones	16	5.62
7	Sam Powell-Pepper	17	5.47
8	Willie Rioli	12	5.33
9	Dan Houston	17	5.00
10	Jason Horne-Francis	16	4.94
11	Todd Marshall	14	4.79
12	Willem Drew	17	4.71
13	Quinton Narkle	3	4.33
14	Travis Boak	14	4.14
15	Oliver Wines	17	4.12
16	Scott Lycett	11	4.09
17	Ollie Lord	7	3.86
18	Jed McEntee	14	3.71
19	Riley Bonner	10	3.60
20	Brynn Teakle	4	3.50
21	Kane Farrell	15	3.33
22	Orazio Fantasia	3	3.00
22	Lachlan Jones	8	3.00



2023 PORT ADELAIDE - CLEARANCES PER GAME LEADERS

	Rank	Name	Games	Average
1 A A	1	Jason Horne-Francis	16	5.06
\sim	2	Scott Lycett	11	4.36
	3	Zak Butters	17	4.18
	4	Willem Drew	17	3.94
	4	Oliver Wines	17	3.94
	6	Connor Rozee	17	3.76
	7	Dan Houston	17	2.71
	8	Sam Hayes	1	2.00
	8	Travis Boak	14	2.00
	10	Xavier Duursma	8	1.88
	11	Jeremy Finlayson	15	1.87
	12	Brynn Teakle	4	1.75
	13	Sam Powell-Pepper	17	1.41
	13	Miles Bergman	17	1.41
	15	Charlie Dixon	11	1.27
	16	Dante Visentini	1	1.00
V	16	Tom Clurey	1	1.00
2.8	18	Willie Rioli	12	0.92





2023 PORT ADELAIDE - CONTESTED POSSESSIONS PER GAME LEADERS

Rank	Name	Games	Average
1	Zak Butters	17	10.24
1	Oliver Wines	17	10.24
3	Jason Horne-Francis	16	9.25
4	Connor Rozee	17	8.94
5	Charlie Dixon	11	8.73
6	Willem Drew	17	8.12
7	Dan Houston	17	8.00
8	Scott Lycett	11	7.45
9	Sam Hayes	1	7.00
10	Xavier Duursma	8	6.88
11	Sam Powell-Pepper	17	6.82
12	Travis Boak	14	6.50
13	Aliir Aliir	17	6.35
14	Jeremy Finlayson	15	6.13
15	Lachlan Jones	8	5.88
16	Brynn Teakle	4	5.75
17	Miles Bergman	17	5.59
18	Dylan Williams	14	4.71
19	Darcy Byrne-Jones	16	4.62
20	Ollie Lord	7	4.57
21	Mitch Georgiades	2	4.50
22	Kane Farrell	15	4.33
22	Willie Rioli	12	4.33



2023 PORT ADELAIDE - METRES GAINED PER GAME LEADERS

Rank	Name	Games	Average
1	Connor Rozee	17	511.82
2	Dan Houston	17	485.53
3	Kane Farrell	15	438.80
4	Zak Butters	17	427.12
5	Dylan Williams	14	413.29
6	Ryan Burton	14	352.57
7	Miles Bergman	17	310.18
8	Jeremy Finlayson	15	278.73
9	Jason Horne-Francis	16	270.81
10	Oliver Wines	17	264.29
11	Riley Bonner	10	246.00
12	Travis Boak	14	237.64
13	Willem Drew	17	234.24
14	Trent McKenzie	14	233.00
15	Xavier Duursma	8	229.88
16	Lachlan Jones	8	229.62
17	Darcy Byrne-Jones	16	220.25
18	Sam Powell-Pepper	17	218.35
			and the second





VICEROY

WORLD FLAVOURS

FOR CHEFS

Mixed Herbs Blend	\$13.99
Cajun Seasoning	\$24.95
Zaatar	\$15.99
Clove Pods	\$23.99
Rosemary Leaves	\$15,99
Garlic Powder	\$2.95
Oregano	\$2.95

Curry Powder Mild 51	5.9
Portuguese Seasoning 💲	3.7
Greek Lamb Seasoning 💲	
Moroccan Seasoning 💲	
Italian Herbs Seasoning 💲	
Lebanese 7 Spices 💲	
Chinese Five Spice 🖇	2.9

Coriander Seeds	\$12.95
Onion Granules	\$14.99
Mint	\$10.99
Cumin Seeds	\$15.99
Garlic Herb	\$22,99
Ginger Ground	\$15.99
Paprika Sweet	\$12.99

Avoid the same old same old, and sprinkle a little something special into your routine. Life is truly what you make it. So make it full of flavour. And enjoy!

APPETITE FOR CREATIVITY. ENDLESS FLAVOUR EXCITEMENT.

Add Viceroy to Your Everyday.

viceroynetou



2023 PORT ADELAIDE - EFFECTIVE DISPOSALS % PER GAME LEADERS

Rank	Name	Games	Average
1	Dante Visentini	1	100.00
1	Tom Clurey	1	100.00
3	Jase Burgoyne	4	86.21
4	Trent McKenzie	14	85.21
5	Kane Farrell	15	81.85
6	Dan Houston	17	80.47
7	Lachlan Jones	8	79.37
8	Dylan Williams	14	79.00
9	Aliir Aliir	17	76.38
10	Thomas Jonas	9	76.14
11	Xavier Duursma	8	75.41
12	Josh Sinn	3	75.05
13	Ryan Burton	14	75.00
14	Travis Boak	14	73.31
15	Scott Lycett	11	72.38
16	Riley Bonner	10	72.00
17	Zak Butters	17	71.01
18	Francis Evans	5	70.37
19	Willem Drew	17	70.20
20	Oliver Wines	17	70.19
21	Sam Hayes	1	70.00
22	Jason Horne-Francis	16	69.67
23	Quinton Narkle	3	68.70



2023 PORT ADELAIDE - DISPOSALS PER GAME LEADERS

Rank	Name	Games	Average
1	Zak Butters	17	26.18
2	Connor Rozee	17	25.41
3	Dan Houston	17	23.76
4	Oliver Wines	17	22.88
5	Jason Horne-Francis	16	17.31
6	Willem Drew	17	17.18
7	Dylan Williams	14	17.00
8	Travis Boak	14	16.86
9	Kane Farrell	15	16.53
10	Xavier Duursma	8	15.25
11	Sam Powell-Pepper	17	14.12
12	Ryan Burton	14	14.00
13	Mitch Georgiades	2	13.50
14	Miles Bergman	17	13.47
14	Jeremy Finlayson	15	13.47
16	Darcy Byrne-Jones	16	13.25
17	Riley Bonner	10	12.50
18	Charlie Dixon	11	12.36



116 Commercial Road, Salisbury
 rejuvenatemassageandfitness@outlook.com
 www.rejuvenatemassageandfitness.com.au

Call us anytime **0432 402 <u>577</u>**

We're Here to Help You Feel Good, All The Time



2023 PORT ADELAIDE - KICKS PER GAME LEADERS

Rank	Name	Games	Average
1	Dan Houston	17	15.76
2	Connor Rozee	17	15.53
3	Zak Butters	17	13.82
4	Dylan Williams	14	12.86
5	Kane Farrell	15	12.47
6	Ryan Burton	14	11.21
7	Jason Horne-Francis	16	11.00
8	Jeremy Finlayson	15	9.93
9	Miles Bergman	17	9.53
10	Darcy Byrne-Jones	16	9.19
11	Mitch Georgiades	2	9.00
12	Riley Bonner	10	8.70
13	Oliver Wines	17	8.53
14	Travis Boak	14	8.43
14	Trent McKenzie	14	8.43
16	Aliir Aliir	17	8.41
17	Xavier Duursma	8	8.38
18	Sam Powell-Pepper	17	8.00
19	Willem Drew	17	7.82
20	Charlie Dixon	11	7.55
21	Todd Marshall	14	7.36
22	Lachlan Jones	8	6.88
23	Willie Rioli	12	6.50



2023 PORT ADELAIDE - GOALS PER GAME LEADERS

10 10 10 10 10 10 10 10 10 10 10 10 10 1	Rank	Name	Games	Average
CHERREN AND A STREET	1	Jeremy Finlayson	15	2.13
and the second sec	2	Todd Marshall	14	1.86
	3	Charlie Dixon	11	1.73
	4	Quinton Narkle	3	1.33
	4	Willie Rioli	12	1.33
	6	Sam Powell-Pepper	17	1.12
	7	Connor Rozee	17	1.00
	7	Mitch Georgiades	2	1.00
	9	Jed McEntee	14	0.86
	9	Ollie Lord	7	0.86
	11	Darcy Byrne-Jones	16	0.75
	12	Orazio Fantasia	3	0.67
	13	Zak Butters	17	0.65
	14	Ryan Burton	14	0.57
	15	Jason Horne-Francis	16	0.56
	16	Lachlan Jones	8	0.50
	17	Dan Houston	17	0.41
	18	Francis Evans	5	0.40





2023 PORT ADELAIDE - AFL FANTASY SCORE PER GAME LEADERS

Rank	Name	Games	Average
1	Connor Rozee	17	104.29
2	Zak Butters	17	96.00
3	Dan Houston	17	91.82
4	Oliver Wines	17	78.76
5	Willem Drew	17	74.65
6	Jeremy Finlayson	15	74.40
7	Charlie Dixon	11	72.18
8	Jason Horne-Francis	16	66.19
9	Scott Lycett	11	65.55
10	Travis Boak	14	65.07
11	Kane Farrell	15	64.93
12	Dylan Williams	14	64.14
13	Sam Hayes	1	64.00
14	Darcy Byrne-Jones	16	62.75
15	Sam Powell-Pepper	17	61.53
16	Mitch Georgiades	2	61.50
17	Ryan Burton	14	60.43
18	Todd Marshall	14	60.00
19	Miles Bergman	17	59.88
20	Brynn Teakle	4	58.75
21	Xavier Duursma	8	58.25
22	Lachlan Jones	8	50.75
23	Aliir Aliir	17	50.24



2023 PORT ADELAIDE - SUPERCOACH SCORE PER GAME LEADERS

Rank	Name	Games	Average
1	Dan Houston	17	108.12
2	Connor Rozee	17	107.94
3	Zak Butters	17	107.06
4	Jeremy Finlayson	15	88.53
5	Charlie Dixon	11	88.18
6	Oliver Wines	17	84.00
7	Willem Drew	17	83.18
8	Sam Hayes	1	79.00
9	Scott Lycett	11	78.73
10	Kane Farrell	15	78.40
11	Jason Horne-Francis	16	77.62
12	Aliir Aliir	17	74.94
13	Ryan Burton	14	70.14
14	Dylan Williams	14	70.07
15	Travis Boak	14	69.50
16	Darcy Byrne-Jones	16	68.94
17	Lachlan Jones	8	68.12
18	Sam Powell-Pepper	17	67.82
		100 A 100 A 100	

Cobber Your delivery mates!

 \succ

AUSTRALIA'S FIRST PEER-TO-PEER DELIVERY PLATFORM FOR BULKY SECOND-HAND GOODS.

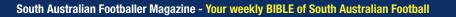
We connect people who need to transport large second-hand items with verified local drivers with suitable vehicles.

www.cobber.app

Join the Cobber Community today and experience a smarter, economical and more suitable way to move your goods!

(f)

Cobber



hello@cobber.app

OPTUS **Business Centre Adelaide South**



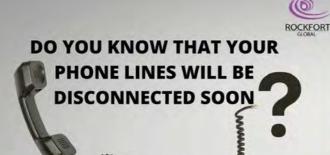
Local small to medium business specialists, committed to helping Adelaide businesses say 40.3 more often.





obcadelaidesouth@optus.com.au

www.optus.com.au/business/business-centre/south-adelaide



All PSTN lines will be disconnected if not migrated to IP as part of "nbn managed disconnection"

For more info Google "nbn" managed disconnection

Rockfort Team can

Save your Business from Disruption Embark your Business to latest Technology Reduce your Telecom Bills

f) 🙆 in



RALIA

& +61884640485

PROUD TO BE A PART OF SOUTH AUSTRALIAN FOOTY

CONTACT US TODAY!

WE HAVE A MAJOR PRESENCE IN THE HOSPITALITY INDUSTRY WITH OUR KEPS WHICH FACILITATE FAST, HANDS-FREE, SIGN ON AND SIGN OFF CAPABILITIES TO POS SOFTWARE.

ROCKFORT GLOBAL Group Of Companies

Address: Head Office: Unit 1A, 188 Carrington Street, Adelaide, SA 5000 Tel: 1300 00 RFIT (7348)

LEGAL DISCLAIMERS COVERING ALL MATTERS

Stralia Sports.Com Pty Ltd it's directors and staff respect the work of photographers and will never knowingly publish photos that are Copyright © We request and demand that any photos sent in, are not subject to Copyright ©. None of the above mentioned employees, directors or staff, will be held legally accountable for any photos sent to us for Copyright © breaches, as it is impossible to know to exact origins of any photo unless marked accordingly or with a watermark. If any photos are Copyright © then advise our office, and we will remove them immediately from our publications.

This entire publication is totally independent of each football league featured. All writers have their photos with the stories they write and they alone take full legal responsibility for any slanderous or defaming content. Stralia Sports.Com Pty Ltd its owners and editor will not be held legally responsible for any such legal claims. The responsibility lies with the writer concerned.

Copyright © No part of this publication may be reproduced, copied, printed or stored in a retrieval system, without the "written permission" of the publisher. Opinions expressed in "The South Australian Footballer" "The South Australian Adelaide Footballer" and "The South Australian Country Footballer" "The South Australian Women's Footballer" are not necessarily those of Stralia Sports.Com Pty Ltd the staff, owners, director or publisher. We believe all information and material produced in these publications is accurate, but gives no warranty in relation thereto and disclaims all liability for claims against the staff, owner, editor, media manager, directors, of "Stralia Sports.Com Pty Ltd or it's employees, agents, or any other person, which may rise from any person acting on the material contained herein.

DO NOT OPEN OR READ THIS MAGAZINE OR USE THE WEBSITE AT www.safootballer.com.au UNLESS YOU HAVE THE CORRECT SOFTWARE AND APPROPRIATE PRECAUTIONS IN PLACE TO PREVENT ANY SOFTWARE OR HARDWARE DAMAGE TO ANY COMPUTER, TABLET, MOBILE PHONE OR ANY DEVICE, FROM ANY SOFTWARE DAMAGE DUE TO DESTRUCTIVE VIRUSES, DESTRUCTIVE WORMS OR SIMILAR.

Stralia Sports.Com Pty Ltd or its directors, owners, managers and writers, disclaim all responsibility and all liability without limitation for all expenses, losses, damages and costs that any person, or any company or business may incur, as a result of the material published in this publication, or on the website, or from any direct linking which occurs in the publication or on the website.