# THE SOUTH AUSTRALIAN BALLER

THURSDAY, JULY 27th, 2023

Volume 16/11

# REAL LOCAL FOOTY LIVES HERE





#### YOUR LOCAL TRUSTED BUSINESS ADVISORS

At Optus Business Centre Adelaide South we tailor the right solutions to support your business needs. As local business owners ourselves, we're committed to helping your business grow. We understand your business, offering professional advice, technology expertise and comprehensive whole of business solutions.

+61 1300 860 460 www.optus.com.au/obcadelaidesouth





### **WORLD FLAVOURS**

#### **FOR CHEFS**

<b>Mixed Herbs Blend</b>	\$13.99	Curry Powder Mild	\$13.99	<b>Coriander Seeds</b>	\$12.95
Cajun Seasoning	\$24.95	Portuguese Seasoning	\$3.75	Onion Granules	\$14.99
Zaatar	\$15.99	Greek Lamb Seasoning	\$3.75	Mint	\$10.99
Clove Pods	\$23.99	Moroccan Seasoning	\$3.75	Cumin Seeds	\$15.99
Rosemary Leaves	\$15.99	Italian Herbs Seasoning	\$3.75	Garlic Herb	\$22.99
<b>Garlic Powder</b>	\$2.95	Lebanese 7 Spices	\$3.95	Ginger Ground	\$15,99
Oregano	\$2.95	Chinese Five Spice	\$2.95	Paprika Sweet	\$12.99

Good Health

Avoid the same old same old, and sprinkle a little something special into your routine. Life is truly what you make it. So make it full of flavour. And enjoy!

APPETITE FOR CREATIVITY. ENDLESS FLAVOUR EXCITEMENT.

Add Viceroy to Your Everyday.

vicerounetou



THE SOUTH AUSTRALIAN FOOTBALLER WORKS WITH THE FINEST JOURNALISTS AND WRITERS IN AUSTRALIA AND SOUTH AUSTRALIA EACH WEEK. WE ALSO HAVE THE BEST MEDIA TALENT, FILM MAKERS, VIDEOGRAPHERS AND PHOTOGRAPHERS IN THE STATE. IN 2023, WE HAVE SOME OF THE FINEST AND MOST KNOWLEDGEABLE PEOPLE IN AUSTRALIAN FOOTBALL BRINGING YOU OUR DIVERSE RANGE OF MEDIA PLATFORMS.

# THE SOUTH AUSTRALIAN TBALLER

**Aidan Oliver** Blake Flanagan **Carla Rooke Chris Knapp Donald Andrews Grace Smallacombe** Jesse Miller **Jordan McKenna Kate Vollebregt Kristie McDonald Liam Sheedy Mike Teakle Peter Woolford** Ross Brokensha Samantha Field **Tyler Maund** 

**Annette Alvey Brad Bowman Catherine Salcedo Craig Smith Eliza Montgomery Jakob Matheson** Jo Franklin **Juan Pablo Kayla Hamilton Lachy Jones Madison McCarthy Nick Cosmai Poppy Moyle-Read** Sabrina Scuteri Samuel Cannadine Wilson McShane

Stralia Sports.Com Pty Ltd
ACN 601 562 289

www.safootballer.com.au

**Austinn Lane Bradley Poole Chook Greer** Dave Jordan **Fraser Edginton Jamie Edwards** Jo McPharlin **Justin White** Kira Aswegen **Lochie Evans Madison Stanley Nicholas Smith Rod Hicks** Sam Furler **Tania Nicholas Zalia Page** 

#### **MANAGING EDITOR** Luke Hosie

**Editor in Chief Samuel Cannadine** 

**Office Manager and Accounts** Website/Communications Lyka Ituralba

#### **Graphic Design/Artists**

**Luke Hosie April Basubas** Jo Elmer Roldan

Social Media Content and Marketing Luke Hosie, Jo Elmer Roldan, Leslie Ituralba, Rejoice dela Pena **Team of Students from the University** 

#### **Photographers**

Thanking the myriad of amateur photographers from around South Australia, plus our professional photographers: Ursula Montgomerie, Matthew Long, Bron Pahl, Grant Schwartzkopff, Kyran Cocks, Steve Walters, Hannah Howard, On-the-ball Media, Kate Carraill, **K8 Photographics, Simon Passehl** 

ALL LEGAL DISCLAIMERS ARE ON THE BACK COVER



#### 💌 CONTACT US 💌



**Managing Director Luke Hosie** 

Phone: 0404 846 412 Email: straliasports.com@adam.com.au























































A Frames Flags **Banners Window Signage Vehicle Graphics** Shop Signage 3D Lettering **Light Boxes Posters Exhibition Stands Pull Up Banners General Signage** 



Adelaide leading **Kitchens and Bathroom Renovation Company** 

ARRANGE A FREE QUOTE TODAY (08) 8363 6622

# AFI COACHES

# Records and Statistics

	Coach	Games	Wins	Losses	Draws	Win %
1	Alastair Clarkson	400	230	166	4	57.50%
2	Chris Scott	304	209	92	3	68.80%
3	John Longmire	301	185	113	3	61.50%
4	Ross Lyon	323	182	136	5	56.30%
5	Ken Hinkley	242	145	97	0	59.90%
6	Adam Simpson	221	117	103	1	52.90%
7	Brad Scott	229	115	114	0	50.20%
8	Luke Beveridge	201	114	87	0	56.70%
9	Simon Goodwin	153	89	63	1	58.20%
10	Chris Fagan	154	86	68	0	55.80%
11	Michael Voss	148	63	83	2	42.60%
12	Justin Longmuir	79	38	40	1	48.10%
13	Craig McRae	43	33	10	0	76.70%
14	Matthew Nicks	78	26	<b>52</b>	0	33.30%
15	Sam Mitchell	40	13	27	0	32.50%
16	Adam Kingsley	18	10	8	0	55.60%
17	Andrew McQualter	8	6	2	0	75.00%
18	Steven King	2	1	1	0	50.00%





# GARDEN MASTER

THE HOME OF QUALITY SHEDS

(08) 8297 3666

www.gardenmaster.net.au admin@gardenmaster.net.au 7 Lindfield Ave. Edwardstown

# at a Glance

#### AFL THIS WEEK'S GAMES - VENUES - LOCAL TIMES

Venue Date **Competing teams** MCG Fri 28 Jul 7:50pm **Collingwood v Carlton Mars Stadium** Sat 29 Jul 1:45pm **Western Bulldogs v GWS** Sat 29 Jul 1:45pm **Geelong v Fremantle GMHBA Stadium** Sat 29 Jul 4:35pm **Gold Coast v Brisbane Heritage Bank Stadium Adelaide Oval** Sat 29 Jul 7:10pm Adelaide v Port Adelaide **Marvel Stadium** Sat 29 Jul 7:25pm **Essendon v Sydney** Sun 30 Jul 1:10pm **Hawthorn v St Kilda Marvel Stadium** Sun 30 Jul 2:40pm **West Coast v North Melbourne Optus Stadium** Sun 30 Jul 3:20pm **Richmond v Melbourne** MCG

Get your FREE copy of the SA Footballer emailed to you each week

CLICK HERE TO SUBSCRIBE FOR FREE

#### 2023 AFL - Premiership Table

		MI L	TREN		III IA		
	Team	Pts	P	W	L	D	%
1	Magpies	64	18	16	2	0	136.50
2	Power	56	18	14	4	0	113.68
3	Lions	52	18	13	5	0	130.04
4	Demons	48	18	12	6	0	123.65
5	Bulldogs	40	18	10	8	0	106.38
6	Saints	40	18	10	8	0	104.70
7	Giants	40	18	10	8	0	102.18
8	Cats	38	18	9	8	1	121.03
9	Blues	38	18	9	8	- 1	116.15
10	Tigers	38	18	9	8	- 1	99.86
- 11	Bombers	36	18	9	9	0	98.44
12	Swans	34	18	8	9	- 1	111.81
13	Crows	32	18	8	10	0	113.53
14	Suns	32	18	8	10	0	92.33
15	Dockers	28	18	7	11	0	88.14
16	Hawks	20	18	5	13	0	78.52
17	Kangaroos	8	18	2	16	0	66.59
18	Eagles	4	18	1	17	0	48.86

#### 2023 AFL - LEADING GOALKICKERS - TOP 15

Rank	Player	Team	Goals	Total
1	Charlie Curnow	Blues	10	61
2	Taylor Walker	Crows	4	54
3	Nick Larkey	Kangaroos	3	48
4	Tom Hawkins	Cats	0	45
5	Toby Greene	Giants	3	44
6	Joe Daniher	Lions	2	43
6	Jeremy Cameron	Cats	3	43
8	Oscar Allen	Eagles	0	41
9	Charlie Cameron	Lions	1	40
10	Aaron Naughton	Bulldogs	1	36
11	Kyle Langford	Bombers	2	35
11	Izak Rankine	Crows	3	35
13	Jack Lukosius	Suns	3	34
13	Brody Mihocek	Magpies	2	34
15	Eric Hipwood	Lions	2	33

#### 2023 AFL 'MOST DISPOSALS PER GAME' LEADERS BOARD

Rank	Player	Team	Games	Disposals for Last Game	Average
1	Clayton Oliver	Demons	10	30 v Port Adelaide, Round 10	33.00
2	Nick Daicos	Magpies	18	25 v Port Adelaide, Round 19	32.89
3	Darcy Parish	Bombers	13	24 v Western Bulldogs, Round 19	31.38
4	Tom Green	Giants	15	17 v Hawthorn, Round 17	31.13
5	Caleb Serong	Dockers	17	32 v Sydney, Round 19	30.71
6	Tim Taranto	Tigers	18	23 v Hawthorn, Round 19	30.44
7	Adam Treloar	Bulldogs	14	25 v Essendon, Round 19	29.07
8	Jack Sinclair	Saints	18	29 v North Melbourne, Round 19	28.78
9	Andrew Brayshaw	Dockers	18	26 v Sydney, Round 19	28.61
10	Stephen Coniglio	Giants	18	29 v Gold Coast, Round 19	28.56

# Spisso Pools

#### **Construction & Restoration**

- Swimming Pool Construction
- Custom Pool Design
- Swimming Pool Restorations
- Glass Fencing
- Filtration and Cleaning Systems
- Landscaping and Surrounding Area

Contact: 0414 620 635
spissopools@gmail.com
spissopools.wixsite.com/website

Desc	Date	Opponent	Venue
Round 1	Sun 19 Mar 1:10pm	Giants	Giants Stadium
Round 2	Sat 25 Mar 4:05pm	Tigers	Adelaide Oval
Round 3	Sat 1 Apr 7:00pm	Power	Adelaide Oval
Round 4	Sat 8 Apr 1:15pm	Dockers	Adelaide Oval
Round 5	Thu 13 Apr 7:10pm	Blues	Adelaide Oval
Round 6	Sun 23 Apr 1:10pm	Hawks	UTAS Stadium
Round 7	Sun 30 Apr 4:10pm	Magpies	Adelaide Oval
Round 8	Sat 6 May 2:10pm	Cats	GMHBA Stadium
Round 9	Sun 14 May 12:40pm	Saints	Adelaide Oval
Round 10	Sat 20 May 2:10pm	Bulldogs	Mars Stadium
Round 11	Sun 28 May 4:10pm	Lions	Adelaide Oval
Round 12	Sat 3 Jun 7:00pm	Suns	TIO Stadium
Round 13	Sat 10 Jun 4:05pm	Eagles	Adelaide Oval
Round 15	Sun 25 Jun 1:10pm	Magpies	MCG
Round 16	Sat 1 Jul 1:15pm	Kangaroos	Adelaide Oval
Round 17	Sun 9 Jul 3:20pm	Bombers	Marvel Stadium
Round 18	Sat 15 Jul 7:10pm	Giants	Adelaide Oval
Round 19	Sun 23 Jul 3:20pm	Demons	MCG
Round 20	Sat 29 Jul 7:10pm	Power	Adelaide Oval
Round 21	Sat 5 Aug 1:40pm	Suns	Adelaide Oval
Round 22	Sat 12 Aug 4:35pm	Lions	Gabba
Round 23	Sat 19 Aug 7:10pm	Swans	Adelaide Oval
Round 24	Fri 25 Aug 12:00pm	Eagles	Optus Stadium
THE	SOUTH	AUSTR	ALIAN

TBALLER



# 2023 SEASON GAMES

Rank	Name	Games	Average
1	Rory Laird	17	28.53
2	Jordan Dawson	18	27.72
3	<b>Brodie Smith</b>	17	21.12
4	Ben Keays	18	19.78
5	Rory Sloane	18	19.61
6	Mitchell Hinge	17	19.00
7	Wayne Milera	17	18.47
8	Chayce Jones	16	18.25
9	Lachlan Sholl	16	17.19
10	Matt Crouch	2	17.00
11	Josh Rachele	17	16.18
12	Luke Nankervis	1	16.00
12	Brayden Cook	1	16.00
14	Izak Rankine	18	15.94
15	Josh Worrell	7	15.29
16	Jake Soligo	16	15.19
17	Tom Doedee	11	15.00
18	Lachlan Murphy	17	14.65
19	Reilly O'Brien	18	13.22
20	Ned McHenry	11	11.91
21	Taylor Walker	17	11.88
22	Harry Schoenberg	6	11.83
23	Luke Pedlar	17	11.71
24	Riley Thilthorpe	16	11.12
25	<b>Darcy Fogarty</b>	16	10.75
26	Patrick Parnell	4	10.25
26	Patrick Parnell	4	10.25

# THE SOUTH AUSTRALIAN FORTBALLER





#### SERVICES:

- PRESSURE CLEANING
- SOLAR PANEL CLEANING
- GUTTER CLEANING

SPECIALISING PRESSURE CLEANING OF NETBALL AND TENNIS COURTS

www.powerwashpro.com.au terry@powerwashpro.com.au





# HOUSE PAINTING ADELAIDE INTEREST FREE PAINTER

# House Painting Services With No Deposit & No Interest

Interioir/exterior painting

Roof Restoration

**Epoxy Flooring** 

Concrete Resurfacing

Render and texture coating

Paint Now Pay later are your local house painting specialist. Our Adelaide painters work with families to transform homes with interest-free interior and exterior painting services. With Paint Now Pay Later, you can get the look you love now and pay later with no deposit, no interest instalments.

## Want to get your house looking amazing?

Call Paint Now Pay Later home improvement experts for a free quote.

**CALL OUR ADELAIDE PAINTERS:** 

1300 150 725



# **Guaranteed Workmanship**

We want you to love your home and our work, so we offer a 12-month workmanship warranty on all jobs we undertake.

paintnowpaylater.net.au

# П

# 2023 SEASON GAMES

Desc	Date	Opponent	Venue
Round 1	Sat 18 Mar 4:05pm	Lions	Adelaide Oval
Round 2	Sat 25 Mar 1:45pm	Magpies	MCG
Round 3	Sat 1 Apr 7:00pm	Crows	Adelaide Oval
Round 4	Sat 8 Apr 7:30pm	Swans	SCG
Round 5	Sat 15 Apr 7:20pm	Bulldogs	Adelaide Oval
Round 6	Sat 22 Apr 1:15pm	Eagles	Adelaide Oval
Round 7	Fri 28 Apr 7:50pm	Saints	Marvel Stadium
Round 8	Sun 7 May 12:40pm	Bombers	Adelaide Oval
Round 9	Sat 13 May 2:10pm	Kangaroos	Blundstone Arena
Round 10	Fri 19 May 7:20pm	Demons	Adelaide Oval
Round 11	Sun 28 May 1:10pm	Tigers	MCG
Round 12	Sat 3 Jun 1:15pm	Hawks	Adelaide Oval
Round 13	Fri 9 Jun 7:50pm	Bulldogs	Marvel Stadium
Round 14	Thu 15 Jun 7:10pm	Cats	Adelaide Oval
Round 16	Sat 1 Jul 7:25pm	Bombers	MCG
Round 17	Sat 8 Jul 7:10pm	Suns	Adelaide Oval
Round 18	Sat 15 Jul 4:35pm	Blues	Marvel Stadium
Round 19	Sat 22 Jul 7:10pm	Magpies	Adelaide Oval
Round 20	Sat 29 Jul 7:10pm	Crows	Adelaide Oval
Round 21	Sat 5 Aug 7:25pm	Cats	GMHBA Stadium
Round 22	Sun 13 Aug 4:10pm	Giants	Adelaide Oval
Round 23	Sun 20 Aug 2:40pm	Dockers	Optus Stadium
Round 24	Fri 25 Aug 12:00pm	Tigers	Adelaide Oval
THE	SOUTH A	AUSTR	RALIAN
		BAL	LER



## 2023 SEASON GAMES

Rank	Name	Games	Average
1	Zak Butters	18	26.44
2	Connor Rozee	18	25.56
3	Dan Houston	18	23.83
4	Oliver Wines	18	22.33
5	Jason Horne-Francis	17	17.35
6	Willem Drew	18	17.11
7	Travis Boak	15	16.93
8	Kane Farrell	16	16.44
9	Dylan Williams	15	16.07
10	Xavier Duursma	9	15.11
11	Ryan Burton	15	14.53
12	Sam Powell-Pepper	18	14.28
13	Jeremy Finlayson	16	13.56
14	Miles Bergman	18	13.50
14	Mitch Georgiades	2	13.50
16	Darcy Byrne-Jones	16	13.25
17	Riley Bonner	10	12.50
18	Charlie Dixon	12	12.33
19	Lachlan Jones	9	11.89
20	Aliir Aliir	18	11.83
21	Scott Lycett	12	11.00
22	Quinton Narkle	3	10.67
23	Willie Rioli	13	10.62
24	Brynn Teakle	4	10.25
25	Sam Hayes	1	10.00
25	Trent McKenzie	15	10.00

# THE SOUTH AUSTRALIAN FOOTBALLER







#### **REGISTERED NDIS PROVIDER**

Contact Us

- **4** 0450 041 420
- = caringsa@outlook.com
- www.caringsa.com.au

## **Specialist Disability Accomodation**

- Group/Centre Activities
- Participate community
- Household Tasks
- □ Development Life Skills
- Daily Task/Shared Living
- Assist-Travel/Transport
- Assist-Personal Activities
- Accommodation/Tenancy

We'd Love To hear From You

# **ADELAIDE CROWS IN 2023**

**ALL THE STATISTICS FOR EVERY CROWS PLAYER ON THE LIST IN 2023** 

No	Player Name	Games	Age	DOB	Height	Weight	Position
1	Jones, Chayce	58	23vr 2mth	14 Jan 2000	180cm	82kg	Defender
2	Keays, Ben	90	26vr	23 Feb 1997	186cm	89kg	Midfield
3	Berry, Sam	35	21yr 1mth	12 Feb 2002	182cm	86kg	Midfield
4	Murphy, Lachlan	76	24yr 3mth	4 Dec 1998	175cm	81kg	Forward
5	Crouch, Matt	136	27yr 10mth	21 Apr 1995	182cm	80kg	Midfield
6	Hately, Jackson	27	22vr 4mth	21 Oct 2000	191cm	85kg	Midfield
7	Thilthorpe, Riley	25	20vr 8mth	7 Jul 2002	202cm	105kg	Forward
8	Rachele, Josh	13	19yr 11mth	11 Apr 2003	180cm	80kg	Forward
9	Sloane, Rory	233	33yr	17 Mar 1990	183cm	82kg	Midfield
10	Pedlar. Luke	5	20yr 10mth	17 May 2002	184cm	84kg	Forward
11	Seedsman, Paul R	132	31vr 1mth	22 Jan 1992	190cm	84kg	Midfield
12	Dawson, Jordan	86	25yr 11mth	9 Apr 1997	192cm	86kg	Defender
13	Walker, Taylor	238	32yr 10mth	25 Apr 1990	194cm	102kg	Forward
14	Soligo, Jake	16	20yr 1mth	25 Jan 2003	180cm	77kg	Midfield
15	Cook, Brayden	11	20vr 7mth	18 Jul 2002	190cm	87kg	Midfield
16	Michalanney, Max	0	19yr	26 Feb 2004	190cm	78kg	Defender
17	Hamill, Will	38	22yr 4mth	17 Nov 2000	185cm	81kg	Defender
19	Taylor, Zac	0	20vr 1mth	31 Jan 2003	182cm	79kg	Midfield
20	Hinge, Mitchell	21	24vr 8mth	26 Jun 1998	189cm	91ka	Defender Midfield
21	Brown, Tyler R	27	23vr 3mth	9 Dec 1999	192cm	84kg	Midfield Forward
22	Rankine, Izak	48	22yr 10mth	23 Apr 2000	181cm	81kg	Forward
23	McAdam, Shane	43	27yr 9mth	28 May 1995	183cm	82kg	Forward
24	Worrell, Josh	5	21vr 11mth	11 Apr 2001	194cm	88kg	Defender
25	McHenry, Ned	49	22vr 8mth	13 Jul 2000	178cm	74kg	Forward
26	Schoenberg, Harry	46	22yr oman 22yr	21 Feb 2001	183cm	83kg	Midfield
27	Nankervis, Luke	0	19yr 9mth	25 May 2003	191cm	77kg	Midfield Forward
28	Murray, Nick R	29	22vr 2mth	18 Dec 2000	194cm	98kg	Defender
29	Laird, Rory	202	29vr 2mth	29 Dec 1993	178cm	78kg	Midfield
30	Milera, Wayne	74	25yr 6mth	14 Sep 1997	184cm	86kg	Forward
31	Dowling, Billy	0	18yr 8mth	1 Jul 2004	187cm	80kg	Midfield
32	Fogarty, Darcy	58	23vr 5mth	25 Sep 1999	194cm	99ka	Forward
33	Smith, Brodie	225	31yr 2mth	14 Jan 1992	189cm	88kg	Defender
34	Himmelberg, Elliott	38	24vr 9mth	4 Jun 1998	200cm	99kg	Forward
35	Borlase, James R	0	20yr 7mth	18 Jul 2002	192cm	100kg	Defender
36	McPherson, Andrew R	28	23yr 8mth	20 Jun 1999	187cm	86kg	Defender
37	Parnell. Patrick R	11	21yr	4 Mar 2002	177cm	71kg	Defender
38	Sholl, Lachlan	38	23yr	7 Mar 2000	186cm	82kg	Midfield
39	Doedee, Tom	71	26yr	1 Mar 1997	187cm	90kg	Defender
40	Bond, Hugh	0	18yr 5mth	25 Sep 2004	185cm	81kg	Midfield
41	Butts. Jordon	43	23vr 2mth	31 Dec 1999	198cm	97kg	Defender
42	Newchurch, Tariek R	0	20yr 7mth	21 Jul 2002	182cm	79kg	Forward
42	O'Brien, Reilly	77	27vr 6mth	20 Aug 1995	203cm	105kg	Ruck
43 44	Gollant, Lachlan	8	21yr 6mth	12 Sep 2001	192cm	85kg	Forward
44	Strachan, Kieran	5	27yr 5mth	5 Oct 1995	204cm	103kg	Ruck
48	Keane, Mark R	5 5	27yr 5iliul 23yr	17 Mar 2000	194cm	96kg	Defender
40	Keane, Walk n	9	Zəyi	17 IVIAI ZUUU	1940111	SOKY	Detelluel



#### Inclusion Management 0451 090 970 Shop 4-5, 61 Beach Rd

Christies Beach SA 5169 www.inclusion-management.com enquiries@inclusion-management.com



# Have an NDIS Plan and need assistance?

Inclusion Management is the disability service that puts you first and aims to create opportunity, promote independence and progression in a safe, non-discriminative environment.

Our direction is led by your choice, needs and goals by providing key disability services to those who seek support.

#### Support Coordination

A support coordinator will work with you to ensure a mix of supports are used to increase your capacity to maintain relationships, manage service delivery tasks, live more independently and be included in your community.

#### Support Services

Support workers can assist you with social and community outings and inclusion, daily living assistance, shopping, cooking, cleaning and gardening.

SLES (School Leaver Employment Support)
 SLES is designed to support you to become prepared for work. This means you are ready to enter the world of work. Being prepared gives you the best chance of success in finding, and keeping a job.





# Adelaide

#### P

# **Port Adelaide**



SAT 29 JUL 7:10PM - Adelaide Oval

#### A Showdown for the ages



As I write, the rain is falling in Manchester. It is the only sense of excitement I have had all day. I continue to hope the English rain falls for a few more hours yet, and the terracotta urn remains at Cricket Australia headquarters for a few more years.

by Nick Smith

I don't want to hear the words brave, or great last quarter, or pushed Melbourne right to the end. Poor goal kicking once again cost the Crows. Twelve scoring shots for a return of 3 goals nine behinds is not good enough or a half of football.

The Crows were never out of the game, the way they Crows play, they were always close enough to trouble Melbourne, and in the end, only four points separated both teams. Despite being 24 points behind at the last change, the last quarter reaffirmed Adelaide's ability to keep fighting, to try and get a positive result. It was too little too late and their third loss in a row means that finals are virtually impossible. Matthew Nicks and his players will be disappointed to miss the finals once again.

With only five rounds to go, the Crows would need to win every game and rely on other results to go their way, to have a sneaky chance of qualifying. Whilst this is possible, reality is, beating Port Adelaide this week, will take a huge amount of effort and focus.

Showdowns are always big games regardless of where each team Is on the ladder. For the second time this season, both sides come into a Showdown having lost the previous week. Port Adelaide has lost two matches in a row, for the first time this season.

To make Saturday night even more difficult for the Crows, Izak Rankine and Nick Murray will join Josh Rachelle on the sidelines. Rankine and Murray have hamstring and knee injuries respectively. It really opens up the possibility for James Borlase, to make his senior debut, if Max Michalanney needs a longer break.





Protect Your Solar Investment! Contact Your Experienced, Local Solar Care Professionals.

Regular visual inspections can identify:

- excess soiling, droppings and vegetation
- broken glass, micro cracks and snail trails
- burn marks, yellowing and delamination
- shading, corrosion and pest infestation
- loose wiring and component failure.







ı

# **Port Adelaide**



SAT 29 JUL 7:10PM - Adelaide Oval

#### A Showdown for the ages (cont'd)

by Nick Smith

Port Adelaide have decided to challenge Wille Rioli's two match suspension. If the suspension is upheld, he will need to be replaced in the side. The Crows can make

Port Adelaide's push for a top two finish more difficult. After the showdown, Port Adelaide head to Geelong to play the reigning premiers. Geelong would start favorites and a loss to both the Cros and Cats, could see the Power relinquish second spot to Brisbane.

I have no doubt the Crows will be keen to make Port Adelaide's push for a top two spot as difficult as possible. We all know that anything can happen in Showdown's. The Crows were victories back in round three. All Australian midfielder Rory Laird may be available for selection which will help the Crows midfield.

For me, Saturday night is about not wasting the last five weeks of the season. The Crows need to continue to play their fast, play on football. Continue to display plenty of pressure and get back to having strong overlap run from their defensive fifty. There are no wasted games in the AFL and the Crows will continue to refine their game plan and invest in their players.

Despite the Crows being down on personal on Saturday night, Showdowns are not just a football game, they are an event. Showdowns are the biggest event in Australian football. I am sure Saturday night won't disappoint. The Showdown tally is Port Adelaide 27 wins and Adelaide 26 wins. Let's hope the tri colours can level the score and paint the town blue, red and yellow.

#### **Highlight of the week:**

This week's highlight is Mitch Hinge's mark in the second quarter. It was a critical intercept mark which has become a trademark of Hinge's game as a key back for the Crows.

MY TIP - Port Adelaide: 7 - 19 Points.







THELOCALGUYSTESTANDTAG.COM.AU

13 11 05

# **2023 Round 19 LEAD**

Disposals				
T. Liberatore	36			
J. Steele	33			
L. D-Uniacke	33			
C. Serong	32			
S. Flanders	31			

Kicks				
J. Ridley	23			
M. Bontempelli	21			
J. Sinclair	21			
H. Sheezel	21			
A. Witherden	21			

Handballs	
J. Newcombe	23
T. Liberatore	21
A. Gaff	19
J. Dunkley	18
S. Coniglio	18

Tackl	es	
W. Drew	16	
J. Dawson	11	
W. Phillips	11	
J. Caldwell	11	
L. Parker	9	

Marks	
J. Kelly	16
J. Laverde	15
J. Ridley	14
N. Balta	14
J. Sicily	13

Goals		
C. Curnow	10	
M. Lewis	4	
L. Schultz	4	
T. Walker	4	
T. Taranto	3	

<b>Contested Possessions</b>		
L. D-Uniacke	23	
T. Liberatore	22	
J. Steele	17	
C. Serong	17	
A. Brayshaw	16	

Contested Marks		
J. Sicily	6	
C. Curnow	5	
N. Balta	4	
S. Taylor	4	
J. Ridley	3	

Clearances		
T. Liberatore	12	
L. D-Uniacke	12	
C. Serong	10	
G. Hewett	10	
L. Neale	10	

# Podcast City is a full podcast and video studio automation service that takes the stress out of podcasting, we can do it all for you. Audio/Video Podcasts - Multi-Camera Studio - Live-Streaming - Radio. Planning - Producing - Recording - Editing - Distribution - Promoting. Podcast City Podcas

# 2023 Round 19 LEADERS

Goal Assists		
J. Graham	3	
M. Frederick	3	
S. Walsh	3	
N. Long	3	
S. Flanders	2	

Inside 50s		
S. Docherty	12	
L. D-Uniacke	9	
M. Bontempelli	8	
T. Adams	8	
P. Dow	8	

Rebound 50s	
K. Amon	10
A. Witherden	9
H. Sheezel	9
S. May	9
R. Atkins	8

Marks In	side 50	
C. Curnow	7	7
T. Greene	5	
T. Taranto	4	
M. Lewis	4	
J. Cameron	4	

One Percenters	
N. Murphy	16
S. Taylor	15
B. Z-Thatcher	12
D. Moore	11
J. Hamling	11

jers
13
8
7
7
7

Metres Gained		
R. Burton	742	
R. Atkins	730	
K. Amon	720	
L. D-Uniacke	668	
M. Bontempelli	647	

Score Involvements		
C. Curnow	15	
S. Coniglio	12	
K. Pickett	11	
G. Hewett	10	
J. Graham	10	

Intercepts		
J. Sicily	15	
S. Collins	14	
T. Stewart	13	
A. Witherden	12	
J. Buckley	11	



**IS SMOKING HOLDING YOU BACK** FROM YOUR FULL POTENTIAL COME SEE US AT ONE OF OUR TWO **LOCATIONS ASCOTT PARK OR LONSDALE FEEL FREE TO CALL US ON 1300 174 638** 

**TO RECEIVE 10% OFF YOUR ORDER** 

**USE ONLINE DISCOUNT CODE #SAFOOTBALLER** 



# **PORT ADELAIDE IN 2023**

**ALL THE STATISTICS FOR EVERY CROWS PLAYER ON THE LIST IN 2023** 



· · · · · · · · · · · · · · · · · · ·	efender orward
2 Powell Penney Com 114 25 yr 2mth 9 lon 1000 107 m OCky Fo	orward
2 Powell-Pepper, Sam 114 25yr 2mth 8 Jan 1998 187cm 96kg Fo	
3 Burton, Ryan 117 26yr <mark>1 mth 31 Jan 1997</mark> 191cm 90kg De	efender
	orward
	efender
	/lidfield
7 Duursma, Xavier 57 22yr 8mth 7 Jul 2000 186cm 81kg Mi	/lidfield
8 Sinn, Josh 1 20yr 2mth 7 Jan 2003 187cm 78kg M	Midfield Forward
9 Butters, Zak 68 22yr 6mth 8 Sep 2000 181cm 78kg M	Midfield Forward
10 Boak, Travis 327 34yr 7mth 1 Aug 1988 183cm 85kg M	/lidfield
11 Finlayson, Jeremy 86 27yr 1mth 9 Feb 1996 197cm 94kg Fo	orward Ruck
12 McKenzie, Trent 146 30yr 11mth 3 Apr 1992 191cm 90kg De	efender
	orward
	<b>Nidfield</b>
	Midfield Forward
	/lidfield
17 Clurey, Tom 123 28yr 11mth 23 Mar 1994 193cm 95kg De	efender
18 Horne-Francis, Jason 17 19yr 8mth 21 Jun 2003 185cm 81kg Mi	Midfield Forward
	orward
20 Rozee, Connor         81         23yr 1mth         22 Jan 2000         185cm         80kg         Mi	Midfield Forward
21 Aliir, Aliir 107 28yr 6mth 5 Sep 1994 194cm 96kg De	efender
22 Dixon, Charlie 189 32yr 5mth 23 Sep 1990 200cm 107kg Fo	orward
	orward
	efender
	luck
	efender
	Ruck
	/lidfield
	luck
	efender Forward
	orward
	orward
	efender
	efender Forward
	efender
	efender
	orward Ruck
	Midfield Forward
	efender
	orward
	/lidfield
	Midfield Forward
45 Barkla, Nathan <mark>R</mark> 0 18yr 11mth 30 Mar 2004 190cm 79kg M	<b>Nidfield</b>



Looking for a new way to fundraise with a community focus?

No Upfront Fees

Fun, Great Prizes for ALL Participants
High Returns back to your organisation
Education & Training about our products
Supporting Zoos SA and Endangered Species.





Child Care Centres | Kindergartens | Schools | Sporting Clubs | Social Groups

australiannativefoodco.com.au

**1300 4 NATIVE** 

Scan to view our proposal



# **Port Adelaide**

# Collingwood

SAT 22 JUL - Adelaide Oval



#### Pies pip brave Power

It was predicted to be one of the games of the season. Port Adelaide & Collingwood certainly delivered in a pulsating clash last Saturday night at Adelaide Oval in front of 47,965 fans.



by Liam Sheedv

Collingwood ultimately won the contest by two points in typical Collingwood fashion, coming from behind at three quarter time but both teams will take plenty of positives out of the match played under high intensity and finals like pressure. The margin was tight for essentially the whole contest, The Magpies leading by three points at quarter time with Port holding a slender seven point lead into the main break.

The Power were superb in the third term but wasteful in front of goal, kicking 3. to 2.1. Failure to capitalise on some golden opportunities kept the door ajar for the Magpies who certainly didn't need a second invitation. For Port, Connor Rozee was superb finishing with 2 disposals, two goals, six score involvements and three clearances. Charlie Dixon and Sam Powell Pepper also kicked two goals, Powell Pepper having a superb season.

Both teams deserve great credit for providing such a great spectacle and you must tip the hat to Collingwood who again found a way to get the job done. Jamie Elliott with ice in his veins kicked the matchwinner with a magnificent set shot from the boundary line. The Power finished with 13 more inside s and three more scoring shots but the Magpies especially in the last term looked cleaner from stoppage as they got their running game going and finished with 6 to 44 clearances for the match. There is not much time to dwell on the result for Por Adelaide with the Showdown this week.

A massive clash as Port looking to shore up second position on the ladder while Adelaide must win to keep its own finals chances alive. Saturday night at Adelaide val the place to be.

PORT ADELAIDE 4.0 6.4 9.9 12.11 (83) COLLINGWOOD 4.3 5.3 7.4 13.7 (85)

#### **GOALS**

**Port Adelaide:** Rozee 2, Dixon 2, Powell-Pepper 2, Rioli, Marshall, Horne-Francis, Finlayson, Evans, Duursma **Collingwood:** Elliott 3, McStay 2, Mihocek 2, Sidebottom, McCreery, Hill, N.Daicos, J.Daicos, Adams

#### **BEST**

**Port Adelaide:** Rozee, Powell-Pepper, Butters, Houston, Horne-Francis **Collingwood:** Adams, Sidebottom, J.Daicos, Moore, Pendlebury, Elliott

#### INJURIES SUBSTITUTES

Port Adelaide: Nil

Collingwood: Nil

Port Adelaide: Dylan Williams replaced Scott Lycett in the fourth quarter

Collingwood: leg Markov replaced Tom Mitchell in the third quarter





# **SERVICES OFFERED:**

- Fencing Repairs
- Pool Safety Inspections
- Noise Reduction Fencing
- Gate Installations
- Feature Fencing

- Boundary Fencing
- Housing Estate Fencing
- Insurance Fencing Services

YOUR FENCING NEEDS

- Pool Fencing
- Plus more

We are also looking for franchisees and provide full training to get you started in you're own business





131 546 https://jimsfencing.com.au/



OR VISIT US : WWW.ISPORTS.NET.AU



# **North Adelaide**

**Glenelg** 

SUN 30 JUL 02:10 PM - Prospect Oval



#### **Tumultuous Tigers to finish on top**

North Adelaide will play top of the ladder Glenelg this week, in a clash crucial in determining the top five. Both sides are in the top five and have been impressive this season. In fact, both sides have arguably been the most dominant teams in the



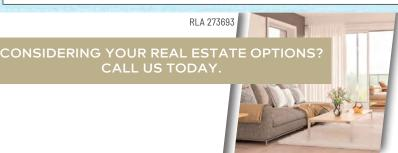
competition in the past seasons. As such, this game will likely be no aberration as the Roosters are fighting to secure their finals position, while the Tigers will attempt to establish a home final and double chance.

Glenelg have been near perfect this season. They are ranked second in offence, and more importantly, first in defence. If all the other teams this season are like a 2001 ford laser, Glenelg have been like a Ferrari. Explosive. Structurally sound. And unbeatable; the Tigers have been unbelievable. So good, they have only lost two matches this season. Like a Ferrari they have been mechanical in the way they have overcome teams, through winning key areas. In the past six weeks, Glenelg has lost disposals, marks, contested marks, tackles, clearances and inside 50's only once.

Arguably, the number of tackles the Tigers have laid is the most impressive of these stats. Despite having more possession than the opposition most weeks, their pressure is relentless. In their victory against West Adelaide, over half the team laid six or more tackles. This is nearly double the AFL average (3.2 tackles per person).

Further, this pressure has made them a difficult side to score against, hence their defensive ranking. In combination with this, the Tiger's ability to control the play through their marking has made them a threatening side when transferring the ball forward. Through their tall targets of Reynolds, Hosie and McBean, Glenelg has scored fluently in the past month. Therefore, if the Rooster's are to upset Glenelg, they will not only have to match their elite pressure but also counter the Tiger's premier forward line.





• RESIDENTIAL SALES SOUTHCOAST PROPERTY MANAGEMENT

• COMMERCIAL PROPERTY

HOLIDAY HOME MANAGEMENT

08 8556 6001 161 ESPLANADE, ALDINGA BEACH

#### 08 7521 9600

207 FROME STREET, ADELAIDE

#### **NORTHEAST**

08 7521 9600 1/504 GRAND JUNCTION RD. NORTHFIELD

SouthCoast / City / NorthEast

professionals operating across our three offices

from a family owned business with the same trusted

# SANFL



# **North Adelaide**

Glenelg

SUN 30 JUL 02:10 PM - Prospect Oval



#### **Tumultuous Tigers to finish on top**

While North Adelaide have not yet reached last years prolific best, where they finished top of the ladder and narrowly lost in the grand final, they have been a relatively formidable side this season. However, they sit fifth and only . per cent above Central Districts, therefore this match is crucial for them.



by Nilson McShane

In the past four weeks, the Roosters have revitalised their season as they have won three of their past four games. In this period, the Roosters have dominated clearances as well as marks. Through Combe (who is averaging 26.2 disposals), Wigg (who is averaging 24.2 disposals) and Gowers, who is having a breakout year, the Roosters strength is undoubtably their midfield.

At last season's prolific best, this midfield dominance allowed them to overcome sides through their clearances, however; they were able to convert these clearances more effectively into scores, as they were ranked second in offence in 2022, whereas they are ranked only seventh this year. As such, they will need major goal kicking performances from Young, Moore and White if they are to upset the Tigers.

The last time these teams met, Glenelg were 7 point victors. If they are allowed to take excessive uncontested marks and apply their elite pressure, history will repeat itself. Similarly, if Glenelg's forward line is given the opportunity to overpower that of the Roosters, the Tigers will win. Conversely, if Combe and North Adelaide's midfield brigade can simulate some of last seasons form they will be difficult to beat. Nonetheless, Glenelg are the in form side and cannot be tipped against.

Glenelg by 24-36.







- For Clubs, School & individual coaches
- U8 U18s, 20+ weeks of suggested training programs. Developed & endorsed by professional athletes & coaches
- Focus on FUNdamentals with videos & animations to engage players
- Clubs & schools ability to create their own unique training programs & allocate these directly to coaches
- Monthly & Annual subscription, starting from \$2.70 per user per week



Have a look around

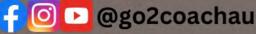
Day access

www.go2coach.com.au









Contact Us



admin@go2coach.com.au

1300 744 844



# Sturt

# **Eagles**

SAT 29 JUL 02:10 PM - Unley Oval



#### Adelaide consolidate top-three with the defeat of Woodville



A career-best six-goal haul to Lachlan Gollant gave the Adelaide Crows their 10th win of the season as they put the Eagles to the sword in a 17.9 111 to 6.6 42 thumping, running away with the 69 point victory at Maughan Thiem ia val at the weekend.

The Crows were in the box seat from the get-go booting 7 goals to 1 in the first term to set up the percentage-boosting victory as they strengthen their position inside the top-three.

Led by ruckman Kieran Strachan (25 possessions, one goal and a game-high 13 marks) and midfielder Tyler Brown (35 disposals, two goals and eight clearances), the visitors were way too strong for the home side, who were held to just 1.5 at the main break whilst conceding 11 goals themselves to trail by 60 points.

Despite the heavy defeat, it wasn't all bad news for the Eagles, as former Crow, James Rowe, continued his impressive season amassing a game high 3 possessions including eight marks, eleven tackles and six clearances.

ff season recruit, Connor Ballenden booted two goals from 1 disposals while also taking six marks, for the Eagles, who now fall to five and nine from 14 games and must win all of their remaining fixtures as well as hope the teams above them slip up, if they are to have any chance of playing in September.







## CRUISING

#### **Our Services**



#### Personalised Matching

Cruising Australia is a personalised matching service for cruise holidays, providing tailored experiences to ensure your trip is as stress-free and enjoyable as possible.



#### VIP Assistance

VIP Assistance from Cruising Australia offers an unbeatable level of quality service and dedicated personal attention to make your cruise experience extra special.



Custom Booking service for your next cruise with Cruising Australia is the perfect way to make sure that your journey is stress-free and tailored to your individual needs

# Contact Us enquiries@cruisingaustralia.au 1800 CRUISN Visit Us



m cruisingaustralia.au



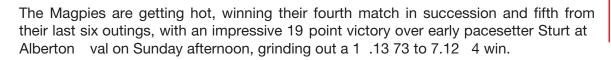
Sturt

**Eagles** 

SAT 29 JUL 02:10 PM - Unley Oval



#### Four on the trot for the Mighty Magpies





After a very even opening term which saw both sides kick two goals each, Port Adelaide booted a further three goals in the second quarter to take a very slim 3 point advantage into the main break, that lead would then extend out to 14 points at the final change thanks to goals from uinton Narkle and Tom Scully, with the formers coming at the 1 minute mark of that quarter, which was Port's first goal since the 2 minute mark of the second quarter. Riley Bonner was extremely important in the middle of the ground, as he racked up 22 disposals including a game high 1 marks for the Magpies. llie Lord 2 goals from 7 disposals, Tom Scully 2 goals from disposals, Cody Szust 2 goals from 7 disposals, and Nick Moore 2 goals from 11 disposals, and nine tackles combined for eight of Port Adelaide's ten goals, as they now improve to and 6 and sit in fourth place, two games outside of the top three.

Sturt were well led by the usual suspects of Tom Lewis 26 possessions, 13 tackles and six clearances and Casey oss 27 possessions, seven marks, as well as two goals each from Joshua Hone and Chad Reschke. After kicking 17 goals across three quarters in Round 13 versus South Adelaide, to only manage 7 throughout the entirety of this match, must be a little bit disappointing for coach Marty Mattner, who's team, despite the defeat, is still sitting in 2nd place with an 11 and 3 win loss record. With both Woodville and Sturt coming off of disappointing defeats last time out, they will be equally looking to prove a point as the Hostplus SANFL season reaches the pointy end, and with five games remaining, each one is just as important as the other. The Double Blues can all but certainly lock up the top two with a victory over the Eagles when the two teams meet at Wigan val next weekend. This is a must win for both sides and could go either way, but with Sturt returning home, they will prove too strong in this one.

The Eagles on the other hand, can improve to 6 9, keeping their slim finals hopes alive, and, assuming results go their way, could sneak into the top five if they are to cause an upset on the road.

Prediction: Sturt by 15-25.







L LOCAL FOOTY LIVES HE



# Enjoy A Laugh With Sturt and Carlton Legend on The Peter Motley Experience Podcast

Hosted by Paul Rowse from The Laughter Project

This podcast is so funny but most of all I just love my mate Peter Motley. He's my Brother Michael Graham (The Flash) What a great story, Peter is a true friend and champion.

We were great team mates together and have so many good memories. **Rick Davies (Jumbo Prince)** 

What a great friend and a legend Motts is. Team mates and friends

Craig Bradley(Braddles)



listen to the podcast



Link to podcast: pod.co/the-peter-motley-experience



A conversation could change a life. Ask R U OK?

ruok.org.au/sport

Backed by **QBE** Foundation

# SANFL



# **Central District**

**South Adelaide** 



**SAT 22 JUL - Elizabeth Oval** 

#### **ROUND 14 REVIEW**

Central District 8.10 (58) def South Adelaide 4.9 (33)



by Lachy Jones

A fast start secured a much-needed win for the Bulldogs on Saturday, as the wet conditions played a massive part in the 25-point win. Due to other results, Centrals still find the machine into a good position beading into

find themselves just percentage outside the five, but are in a good position heading into the final few weeks of the home and away season, while the Panthers probably ended their finals hopes with the loss on the weekend.

The Bulldogs shot out to a four goal lead by quarter time, with goals by Lewis Cowham, Luca Whitelum and Beau Thomas within the first ten minutes setting the tone for the contest. Another goal to Whitelum at the 16-minute mark meant a 25-2 start, threatening to put South away early. A Keegan Brooksby goal stopped the rout, and three unanswered goals in the second term brought the margin back to seven points by half time. Unfortunately, Bryce Gibbs' goal to end the second quarter was the last goal the Panthers would kick for the game, as they managed just five behinds in the second half as the weather got worse. Whitelum's two first quarter goals meant he was the sole multi-goalkicker for the contest.

South Adelaide won most counting stats, from disposals (302-255) to marks (94-85), and even held their own at stoppages, doubling Centrals' hitout count and recording five more clearances. But the 47-35 inside 50 win for the Bulldogs was the telling stat, as the ball was just around Centrals' goal more than South Adelaide. For large portions of the contest, however, the game felt neutral, with the Panthers on top at several stages around the ground, but Centrals' opening term proved too much of a mountain for the Panthers to climb.

For the Bulldogs, Billy Iles led the disposals with 2, with all of them being kicks, to go with marks, 3 inside 's and 6 rebound 's as he sent Centrals forward out of half back. Harry Grant was also influential, and although he didn't win loads of the footy 19 disposals, he pressured hard 11 tackles and won the ball out of the stoppage 6 clearances on several occasions. Jarrod Schiller also had one of his more impactful games for the club, adding 6 clearances and 6 inside 's to give his forwards plenty of opportunity.

The Panthers were led by liver Davis 26 disposals, 9 marks, 6 tackles who battled hard all day, while eegan Brooksby 1 goal, 41 hitouts, 6 clearances dominated his ruck duel with Billy McCormack and Hugo Munn. eteran Gibbs was also among the best with 21 disposals and a goal but couldn't carry his side to a win. The season is all but over for South Adelaide, two games back from the top five with four games to go.









# **South Adelaide**

## **West Adelaide**

SUN 30 JUL 02:10 PM - Noarlunga Oval



#### **ROUND 15 PREVIEW**

South Adelaide v West Adelaide Flinders University Stadium



The Panthers host the Bloods in a match that will mean little for the upper echelon of the ladder, but lots for the participating clubs. A little bit of confidence and positivity is all both clubs desire after disappointing 2023 campaigns for the respective sides see them outside the top five, and with little hope of getting back in, with four games remaining.

South Adelaide battled hard for large portions of the contest against Central District last week, but were faulted by a poor start and a goalless second half, costing them a vital upset win. West Adelaide were surprisingly competitive against the ladder leading Tigers, leading for three quarters and holding Glenelg to just one major in the first half, before ultimately running out of gas as the premiership hopefuls showed why they should be where they are in the fourth. Lots of positives can come out of both camps after their efforts on the weekend, but the lack of a full four quarter performance was the overbearing theme for both sides.

South Adelaide controlled the possession game and were the better side out of the stoppages for most of their clash with the Bulldogs, but they lacked any real threat going forward and were unable to score goals for a majority of the game. They will need their attack to step up against the Bloods, who also struggled to score goals. Their intensity and pressure must also be at a high level, as West Adelaide recorded 12 tackles and forced countless stoppages, taking advantage of the conditions to make a scrap of their contest with Glenelg. The game may come down to who wants it more, as clich as it sounds, and while the skill level may not be at the level of the top clubs, the pressure will be high.

This game could go either way based on recent results, with just one win separating the two sides on the season. Looking ahead to 2 24, some wins to end this season could do wonders to the morale of each side, and this matchup is a perfect way to start.





Looking for a new way to fundraise

High Returns back to your organisation **Education & Training about our products** Supporting Zoos SA and Endangered Species.





Child Care Centres | Kindergartens | Schools | Sporting Clubs | Social Groups

australiannativefoodco.com.au

**1300 4 NATIVE** 





# Your special events all wrapped up

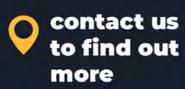
Add a personal touch to celebrate a significant milestone or corporate event.

**BIRTHDAYS** WEDDINGS SPORTS CLUBS **ANNIVERSARIES CAREER MILESTONES CORPORATE EVENTS** CORPORATE GIFTS **CHRISTMAS GIFTS** 





birthday







Print Wrap Pack 89 South Road Hindmarsh SA 5007 printwrappack.com







# Norwood

# **Central District**



SUN 30 JUL 02:10 PM - Norwood Oval

#### Norwood to continue run of form



SANFL action continues this weekend at Coopers Stadium with Norwood hosting Central Districts. Both teams played in low-scoring matches last weekend, however only one came away with a win. Norwood played out a hard-fought loss to North

by Austinn Lane

Adelaide while Central Districts had the wood over South Adelaide. With both sides sitting outside the finals picture entering round 1, they are both hungry for a convincing victory to keep their finals dreams alive.

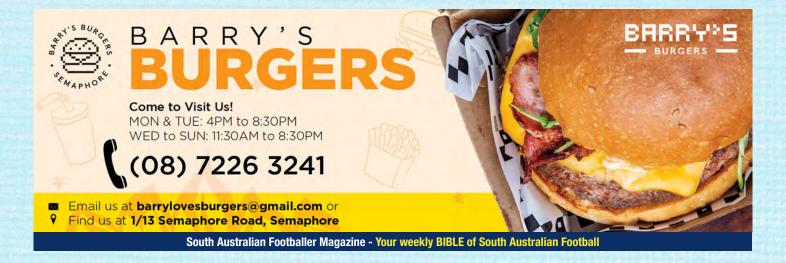
Norwood have had a strong run of form in the last 6 weeks, winning 3 games and losing 3 others by respectable margins. This week, Norwood come up against a North Adelaide side that had one equation – win the game or you are at risk of missing finals. The opening minutes of the game saw the ball fly from end to end with no score, putting on full display the hunger and desperation both sides possessed to get a win today. The rapid pace soon saw holes from in the defence of Norwood, who let one slip through and saw North Adelaide kick the opening goal of the game. North Adelaide then doubled their goal tally minutes before the quarter time siren, taking their lead to 11 points at the first change of ends.

The start of the second quarter was again a stalemate, with no side scoring for minutes before two quickfire Norwood goals proved that there was a scoring end on the day. The second half of the term was opposite to the first with the game being controlled by North Adelaide, who also kicked two goals of their own in the quarter to maintain a 9 point lead at the main break. The third quarter was underway, and Norwood come out of the break firing, kicking the opening goal within two minutes to strike fear into their opponents. After plenty of back and forth kicking in the middle part of the quarter, North Adelaide once again broke through the Norwood defence and scored the most crucial of goals just minutes before three quarter time to steady the ship, much like what occurred in the dying stages of the first, with the goal also extending the lead to 11 points heading into the last.

To begin the fourth quarter, North Adelaide controlled the game however couldn't pile on the scoreboard pressure, getting a return of three behinds from their constant repeat inside s, taking the margin to 14 points. The ball eventually made its way down the Norwood end of the ground where at the halfway stage of the quarter, they capitalised on the missed opportunities from the Roosters.

The South Australian Footballer group of companies are celebrating our 30th birthday in business in 2023





# SANFL



# Norwood

# **Central District**



SUN 30 JUL 02:10 PM - Norwood Oval

#### Norwood to continue run of form (cont'd)



Back to back goals from the Redlegs saw the lead cut to just two points, and with a world of momentum behind them, they looked destined for another upset win and their fourth of the season. Just minutes later, a clutch goal from Nigel Lockyer saw North Adelaide hit the front with less than five minutes to play, giving the Roosters an point victory, breaking Norwood's hearts in the process.

Despite the loss, Norwood put up a fantastic fight and this was highlighted in some of their players. Nik Rokahr had a game high 33 disposals, while Jacob ennerley had 2 disposals, 6 marks and 7 tackles to put his hand up as the best player on field for Norwood. Matthew Nunn made his presence felt in the middle, having 29 disposals and clearances.

Central Districts entered their game needing a win and provided just that, with a convincing 2 point win over South Adelaide all but keeping them in the fight for the final five, while making the equation all the more difficult for South Adelaide to make finals. The game couldn't have started on a better note for Centrals, kicking the first 3 goals of the game to rocket out to an 1 point lead in the first five minutes, including a first career goal to Beau Thomas in just his second game. Luca Whitelum kicked his second goal of the quarter at the 17 minute mark, before a quick reply saw the first South Adelaide goal of the game from eegan Brooksby, leaving the quarter time margin at 2 points. He second quarter sparked a response from South Adelaide as they controlled the entire quarter, kicking 3 goals to in the term to bring themselves right back into the game, only trailing by 7 points at the main break.





# SANFL



# Norwood

# **Central District**



SUN 30 JUL 02:10 PM - Norwood Oval

#### Norwood to continue run of form (cont'd)



The second half saw minimal scoring take place however Central District did kick two goals in the third term to really steady the ship heading into the last quarter, entering the final term with a handy 2 point lead.

A lone goal in the fourth to Centrals player Mani Liddy saw South Adelaide have a goalless second half, as well as Centrals running away with a convincing 2 point victory. Harry Grant put together a complete performance, having 19 disposals and 11 tackles in the midfield. Luce Whitelum finished as the only multiple goal scorer for the game, finishing with 2 goals from his 13 disposals, as well as 6 marks. Billy lles was prolific down back, having 2 disposals, all kicks, as well as a team high marks.

Looking ahead to the weekend, Centrals look to be the favourites heading into the match after winning their last two games, while Norwood are currently on a 3 game losing streak after winning their only 3 games for the year all in a row. They have been highly competitive in recent weeks, and despite losing they have taken it up to some of the better teams in the competition.

Centrals will have to dig deep and fight hard away from home to ensure they come away with the victory, however they do look to be the better side. This one promises to be one that shapes the finals race dramatically, making it one of the must watch games for the weekend.

Norwood by 13-24.





Escape to the beautiful Western Fleurieu Peninsula and experience this wonderful hidden paradise.



Managing over 120 Holiday Rental Properties, Fleurieu Accommodation can offer the perfect coastal getaway suitable for every member of the family.

08 8558 3050 fleurieuaccommdation.com.au



SA Family-owned business operating for 20 years now. We cater to the services below, where we tailor your needs to suit your requirements and budget. Call us today to discuss how we can help you, for your home or business

- Network cabling and certification on all data products
- Optical fibre cabling systems
- Security & Access control
- CCTV systems for the home and business
- MATV systems for the home and business
- Nurse call systems









# SANF Adelaide v

# **Port Adelaide**



SAT 29 JUL 03:30 PM - Adelaide Oval

#### **Crows mitigate Magpies challenge in SANFL Showdown**



A compelling SANFL showdown awaits, as the third-placed Crows host the fourth-placed Magpies at Adelaide Oval on Saturday.

by Tyler Maund

The Crows have rediscovered their best form in recent weeks to win three in a row, including a statement win over league leaders Glenelg, whilst the Magpies have won four consecutive games, capped off by an impressive 19 point win over second placed Sturt. It looms as a massive day at Adelaide val for both the Crows and Port, with the SANFL Showdown shortly followed by the AFL Showdown under lights at 7:1 pm ACST.

An onslaught of 12 unanswered goals saw Adelaide put Woodville-West Torrens to the sword in Sunday's Round 14 clash at Woodville. The Crows kicked the opening goal through Lachlan Gollant, before the Eagles responded with their first goal courtesy of Luke Beecken. Gollant kicked his second of three first quarter goals in the eighth minute of the first term, igniting a run of six consecutive goals that would hand the Crows a 38-point lead at quarter time. Adelaide's momentum continued into the second quarter, kicking another four unanswered goals as the Eagles failed to fire, registering four behinds and staring down the barrel of a 60-point deficit at the main break. Elliott Himmelberg and Tyler Brown added to the Eagles pain early in the third term kicking majors to extend the margin to a game-high 72-points. Two quarters of football had passed to the minute, when finally Daniel Sladojevic kicked the Eagles' elusive second goal, sparking a mini-revival of sorts for the Eagles as they kicked four goals in-a-row to close out the third quarter, reducing the margin to 49-points at three quarter time. Eagle Sam Nicholls kicked his second consecutive goal six minutes into the final term, however it would be the Eagles last score of the afternoon, with the Crows kicking the final four goals to close out a 69-point thumping, 17.9-111 to 6.6-42.

The Crows won the disposal count 36 32, clearances 4 23 and inside s 1 34. They also converted well inside , operating at 6 efficiency from their shots on goal. Former Collingwood player Tyler Brown starred for the Crows, amassing 3 disposals and kicking two goals, along with young gun Jake Soligo 27 disposals, one goal and ruckman ieran Strachan 2 disposals, 2 hit outs, one goal . Lachlan Gollant was outstanding in front of goal, kicking six goals, alongside Elliott Himmelberg three .









# Adelaide

**Port Adelaide** 



SAT 29 JUL 03:30 PM - Adelaide Oval

## **Crows mitigate Magpies challenge in SANFL Showdown**



Port Adelaide found itself entangled in an arm wrestle with Sturt at Alberton va on Sunday, before breaking free in the second half to score its eighth win of the SANFL season.

Dy Tyler Maund

Both sides exchanged goals in the opening term, with scores locked at 2.2 14 to 2.2 14 at quarter time. Sturt got off to the fast start in the second quarter, with Steven Slimming converting to push the Double Blues out to a six point lead within the opening 3 seconds. Goals to Cody Szust and Ilie Lord saw the Magpies wrestle back momentum, before Chad Reschke slotted his second goal of the afternoon to hand the Double Blues back a three point lead.

The swift response game from Port Adelaide's Nick Moore however, as he goaled to help lift the Magpies to a three point lead of their own at half time, they would not be headed from there. Goals quickly became scarce as both sides struggled to hit the scoreboard with great impact in the third term. After Magpie Hugh Jackson missed an opportunity in the opening 3 seconds of the third quarter, four consecutive behinds to the Double Blues saw them only able to level the scores, before Magpie dynamo uinton Narkle and forward Thomas Scully converted to give Port Adelaide a 14 point margin at three quarter time. A see sawing fourth term saw Josh Hone spark the Double Blues back to life, the forward kicking two goals to bring the deficit back to eight points. Port Adelaide responded to register the last six scoring shots of the match, including a match sealing goal, on its way to a 19 point, 1 .13 73 to 7.12 4 win.

Sturt owned more possession, winning the disposal count 26 296, however Port Adelaide levelled the clearance battle 31 apiece, and won the inside count 44 37. Jase Burgoyne 24 disposals, Narkle 23 disposals, one goal and Riley Bonner 22 disposals, 19 kicks were the major ball winners for the Magpies, whilst Lord, Moore, Scully and Szust all kicked two goals each. Sam Hayes and Dante isentini formed a valuable partnership in ruck, with 21 hitouts each.

Saturday's SANFL Showdown is an enticing one, with two of the form sides of the SANFL competition clashing on South Australia's biggest stage, Adelaide val. Port Adelaide's strong performance over Sturt last weekend is enough to suggest that they defeating them will be no easy feat for the Crows, however the depth and talent of Adelaide's SANFL line up will be a handful for the Magpies to counter. The Crows produced a stirring 2 point win over competition pacesetters Glenelg two weeks ago away from home, and continued that form with their obliteration of Woodville West Torrens last weekend. Back on their home deck this weekend, they will be too strong for the Magpies, but only just. **Crows by 11-points** 





# 2023 SPONSOR PARTNERSHIPS

BRAND SPORTS DESIGNS ARE A LEADER IN SPORTS
PHOTOGRAPHY AND DESIGN AND WILL CREATE A GENEROUS
SPONSORSHIP PACKAGE THAT CAN BE MONETARY, GOODS OR BOTH.
WE WANT TO HELP YOUR CLUB IN ANYWAY WE CAN.

## ALL OF CLUB POSTER



Complimentary (valued \$500) for 2023 if you sign on for a sponsor partnership.

Created with individual photos to create a fantastic poster.

## **CLUB PRODUCTS**


















lt's a partnership with the most generous sponsorship packages in the market with agreed fixed amounts paid and not tied into sales volumes.

# www.brandsportsdesigns.com.au

admin@brandsportsdesigns.com.au

mobile 0439364437



# **WWW.DANDRVAPE.COM.AU**

WELCOME TO D&R VAPE, YOUR ONE-STOP SHOP FOR ALL YOUR VAPING NEEDS.
WE OFFER A WIDE RANGE OF PRODUCTS, FROM STARTER KITS TO HIGH-END MODS,
AT AFFORDABLE PRICES. OUR TEAM OF KNOWLEDGEABLE STAFF IS DEDICATED
TO HELPING YOU FIND THE PERFECT DEVICE FOR YOUR NEEDS.
WHETHER YOU'RE NEW TO VAPING OR AN EXPERIENCED VAPER.

# **ASCOTT PARK**



685 MARION ROAD, ASCOT PARK

# LONSDALE



61 O'SULLIVAN BEACH ROAD, LONSDALE

FEEL FREE TO CALL US ON 1300 174 638
TO RECEIVE 10% OFF YOUR ORDER
USE ONLINE DISCOUNT CODE #SAFOOTBALLER

# SANFL LEAGUE

Bringing you all the up-to-date AFL and SANFL football stories from around South Australia and Australia





















	SANFL L	ΕA	GUI	- Pr	REN	IIE	181	IIP I	LAD	DER	
#	Team	P	PTS	%	W	L	D	вуЕ	FOR	AGST	FORF
1	Glenelg	14	24	59.94	12	2	0	0	1200	802	0
2	Sturt	14	22	51.77	11	3	0	0	965	899	0
3	Adelaide	14	20	61.14	10	4	0	0	1262	802	0
4	Port Adelaide	14	16	50.64	8	6	0	0	1054	1027	0
5	North Adelaide	14	14	46.76	7	7	0	0	830	945	0
6	<b>Central District</b>	14	14	46.68	7	7	0	0	816	932	0
7	Eagles	14	10	46.67	5	9	0	0	843	963	0
8	South Adelaide	14	8	43.72	4	10	0	0	805	1036	0
9	West Adelaide	14	6	46.00	3	11	0	0	853	1001	0
10	Norwood	14	6	43.48	3	11	0	0	737	958	0

THIS WEEKENDS BIG ROUND 15 29	<b>ROUND OF 1</b> 0-30 JUL 2023	MATCHES
Sturt v Eagles	Unley Oval	SAT 02:10 PM
Adelaide v Port Adelaide	Adelaide Oval	SAT 03:30 PM
Norwood v Central District	Norwood Oval	SUN 02:10 PM
South Adelaide v West Adelaide	Noarlunga Oval	SUN 02:10 PM
North Adelaide v Glenelg	Prospect Oval	SUN 02:10 PM

8	ANFL LEAGUE - I	LEADING GOAL	KICK	ERS
#	Player	Team	Games	Goals
1	Lachie Hosie	Glenelg	14	40
2	Liam McBean	Glenelg	14	37
3	Joshua Hone	Sturt	14	31
4	Private Player	Adelaide	11	29
5	Luke Reynolds	Glenelg	14	28
6	Lachlan Burrows	Sturt	14	22
7	Connor Ballenden	Eagles	14	22
8	Zachary Sproule	South Adelaide	10	22
9	Liam Delahunty	West Adelaide	13	21
10	Private Player	Adelaide	13	21
11	Keenan Ramsey	North Adelaide	9	18
12	Matthew Allen	Glenelg	14	17
13	Liam Fitt	South Adelaide	13	17
14	Private Player	Port Adelaide	10	17
15	Thomas Scully	Port Adelaide	14	16
16	Aiden Grace	<b>Central District</b>	14	15
17	Joshua Gore	West Adelaide	13	15
18	Damon Freitag	South Adelaide	11	15
19	Cody Szust	Port Adelaide	11	15
20	Jonathon Beech	West Adelaide	9	15
21	Noah Casalini	North Adelaide	9	15
22	Eamon Wilkinson	South Adelaide	14	14
23	Dyson Hilder	North Adelaide	14	14
24	Connor McLean	Norwood	13	14
25	Private Player	Adelaide	13	14
26	Luca Whitelum	<b>Central District</b>	14	13



# THE SUBURBAN BREW

We are a small batch craft brewery that is all about bringing people together through sharing a beer.

Come have a beer with us at one of our great taprooms.

www.suburbanbrew.com.au

© 

@ thesuburbanbrew



# SANFL - LEAGUE THE FINAL SCOREBOARD

## **ROUND 14**

 Central District
 8.10-58

 South Adelaide
 4.9-33

**Central District** 

Goal Kickers: Luca Whitelum 2, Lewis Cowham 1, Aiden Grace 1, Mani Liddy 1, Hugo Munn 1, Jarrod Schiller 1, Beau Thomas 1 Best Players: George Kendall, Billy Iles, Brinn Little,

Jarrod Schiller, Lewis Cowham

**South Adelaide** 

Goal Kickers: Keegan Brooksby 1, Damon Freitag 1, Bryce

Gibbs 1, Zachary Sproule 1

Best Players: Joseph Haines, Oliver Davis, Mitchell O'Neill,

**Jake Summerton, Sam Skinner** 

Glenelg ...... 6.8-44 West Adelaide ...... 5.4-34

Glenela

**Goal Kickers: Luke Reynolds 2, James Bell 1, Will Chandler** 

1, Lachie Hosie 1, Liam McBean 1

Best Players: Max Proud, Darcy Bailey, Riley Holder,

**Private player, Brett Turner** 

**West Adelaide** 

Goal Kickers: Owen Mulady 2, Liam Delahunty 1, Mitchell

Maguire 1, Nicholas Steele 1

Best Players: Kobe Ryan, Michael Mattingly, Callum Park,

**Ned Stevens, Harvey Bock** 

**Port Adelaide** 

Goal Kickers: Nicholas Moore 2, Thomas Scully 2, Cody Szust 2, Private player 2, Private player 1, Private player 1 Best Players: Private player, Private player, Private player, Private player, Harper Montgomery Sturt

**Goal Kickers: Joshua Hone 2, Chad Reschke 2, Jared Dakin 1, Josh Rentsch 1, Steven Slimming 1** 

Best Players: Tom Lewis, Patrick Wilson, Casey Voss, James Battersby, Henry Carey

Eagles ...... 6.6-42 Adelaide ...... 17.9-111

Eagle

**Goal Kickers: Connor Ballenden 2, Sam Nicholls 2,** 

Luke Beecken 1, Daniel Sladojevic 1

Best Players: James Rowe, Zane Williams, Sam Nicholls, Sam Rowland, Connor Ballenden

Goal Kickers: Private player 6, Private player 3, Tyler Brown 2, Matthew Wright 1, Private player 1, Private player 1, Private player 1

Best Players: Private player, Private player, Tyler

Brown, Private player, Private player

North Adelaide ...... 6.12-48 Norwood ...... 5.10-40

**North Adelaide** 

**Goal Kickers: Nigel Lockyer 2, Keenan Ramsey 2, Mitchell Harvey 1, Alexander Spina 1** 

Best Players: William Gowers, Keenan Ramsey, Jackson McCann, Lee Minervini, Mitchell Harvey

Norwood

Goal Kickers: Goy Lok 1, Matthew Nunn 1, Liam Robinson 1, Xavier Tranfa 1, Izaak Twelftree Conor 1
Best Players: Nikolaus Rokahr, Baynen Lowe, Harry Boyd, Matthew Nunn, Thomas Donnelly



# WE WONT MISS THE MARK

With access to a wide range of insurance covers, let MGA keep you ahead of the game with sourcing and comparing policies



MGA Offices Australia wide

www.mga.com

MGA Insurance Brokers Pty Ltd ABN: 29 008 096 277 AFSL: 244601

- Property Business Motor Strata Marine
- Livestock Farm Crop General Liability
- Management Liability Professional Indemnity
- Crime Cyber Liability + many more risks covered

INSURANCE GROUP
STANDING BY YOU

Call us for a quote 8291 2300

# SANFL RESERVES

Bringing you all the up-to-date AFL and SANFL football stories from around South Australia and Australia















18 Jordan tippins

**Brody Mair** 

21 Liam Robinson

**Blake Launer** 

**Harry Williams** 

26 Nicholas Kraemer

20 Kim Kantilla

22 Ned Stevens

24 Will Chandler







## SANFL RESERVES - PREMIERSHIP LADDER

ı	#	Team	P	PTS	%	W	L	D	BYE	FOR	AGST	FORF
ı	1	Glenelg	14	24	62.12	12	2	0	0	1168	712	0
	2	<b>Central District</b>	14	20	53.9	10	4	0	0	946	809	0
	3	Sturt	14	18	59.87	9	5	0	0	1067	715	0
	4	South Adelaide	14	15	51.00	7	6	1	0	891	856	0
ı	5	Eagles	14	12	47.92	6	8	0	0	948	1030	0
	6	Norwood	14	10	46.56	5	9	0	0	875	1004	0
	7	West Adelaide	14	7	38.88	3	10	1	0	686	1078	0
	8	North Adelaide	14	6	39.38	3	11	0	0	699	1076	0

# THIS WEEKENDS BIG ROUND OF MATCHES

**ROUND 15 29-30 JUL 2023** 

Sturt v Eagles	Unley Oval	SAT 11:30 AM
North Adelaide v Glenelg	Prospect Oval	SUN 11:30 AM
Norwood v Central District	Norwood Oval	SUN 11:30 AM
South Adelaide v West Adelaide	Noarlunga Ova	SUN 11:30 AM

SA	NFL RESERVES	- Leading Go	ALKIC	(ERS
#	Player	Team	Games	Goals
1	Chad Reschke	Sturt	10	37
2	Nicholas Leck	Glenelg	13	31
3	Austin Kitschke	Glenelg	11	26
4	Lachlan Pascoe	Norwood	13	25
5	Daniel Sladojevic	Eagles	9	24
6	Jack Yates	Glenelg	14	20
7	Mackinley Miller	Glenelg	14	19
8	Koby Cockshell	South Adelaide	12	19
9	Tyson Richard	Central District	13	17
10	Nicolas Dunshea	South Adelaide	12	16
11	Joshua Byrne	North Adelaide	11	16
12	Lukas Cooke	Eagles	13	15
13	Beau Thomas	<b>Central District</b>	13	13
14	Daniel Menzel	Eagles	4	13
15	Izaak Twelftree Conor	Norwood	12	12
16	Luke Giacometti	Sturt	11	12
17	Blake Tabe	Sturt	11	12

**Central District** 

**South Adelaide** 

**West Adelaide** 

**Central District** 

**North Adelaide** 

**South Adelaide** 

**Eagles** 

Norwood

Glenelg

12

6

5

13

12

11

11

11

11

11

10

9

8

8



# SANFL - RESERVES

# THE FINAL SCOREBOARD

## **ROUND 14**

North Adelaide ...... 10.9-69 Norwood ...... 9.13-67

**North Adelaide** 

Goal Kickers: Noah Casalini 3, Harrison Elbrow 2, Joshua Byrne 1, Kane McAuliffe 1, Connor Nutting 1, Ethan Smith 1, **Harry Williams 1** 

**Best Players: Harrison Elbrow, Ethan Smith, Kane** McAuliffe, Hughen Wissman, Brodie Lake Norwood

**Goal Kickers: Lachlan Pascoe 3, Jackson Callow 2, Jake Cresswell 1, Finn Heard 1, Benjamin Jarvis 1, Oliver** 

**Best Players: Alex Van Wyk, Jackson Callow, Thomas Graham, Lachlan Pascoe, Jake Cresswell** 

Central District ...... 10.12-72 South Adelaide ...... 5.7-37

**Central District** 

Goal Kickers: Tyson Richard 5, Cooper Dahms 1,

Christopher Hooper 1, Blake Launer 1, Darcy McDonald 1, **Wyatt Ryan 1** 

Best Players: Tyson Richard, Cooper Dahms, Ryan **Pickering, Jack Carpenter, Private player** 

**South Adelaide** 

Goal Kickers: Nicholas Kraemer 3, Nicolas Dunshea 1,

**Best Players: Nicholas Kraemer, Jacob Collins, Kyan** 

Smith, Jack Flett, Dylan Brown

West Adelaide ...... 4.6-30

**Goal Kickers: Jack Yates 4, Darcy Scott 2, Hayden Brokensha 1, Angus Cole 1, Jared Deep 1, Mackinley** Miller 1, Ashton Moir 1, Hugh Stagg 1, Hunter Window 1 Best Players: Hugh Stagg, Nathaniel Paredes, Jared

Deep, Jack Yates, Cooper Horsnell

**West Adelaide** 

**Goal Kickers: Jack Cottrell 1, Judd Hansen 1, Jamie** 

**Kovacic 1, Jordan White 1** 

Best Players: Jordan White, Dylan White, Bailey **Chamberlain, Riley Corbett, Judd Hansen** 

Sturt ...... 16.10-106 Eagles ...... 3.4-22

Sturt

Goal Kickers: James Richards 3, Luke Giacometti 2, Oliver Grivell 2, Brad Jefferies 2, Hugo Kelly 2, Joshua

Shute 2, Blake Tabe 2, Heath Wingard 1

Best Players: Joel Thiele, Brad Jefferies, James

Richards, Rory Illman, Will Spain

**Goal Kickers: Tyran Hill 2, Charlie West 1** 

**Best Players: Harrison Dawkins, Troy Menzel, Tyran** 

Hill, Lachlan Hoile, Jake Andrews



# Refuresh

The Best for Your Pet

Fur everywhere at home?

The Game Changing Deshedding Brush

Take
10% OFF

PROMO CODE:

**SAFOOTBALLREFURESH** 

Expiration date: October 31st, 2023



- f @refuresh
- @refuresh\_australia

www.refuresh.com.au



# SANFL U18

Bringing you all the up-to-date AFL and SANFL football stories from around South Australia and Australia





















	SANFL U	18	- P	REMI	ER8	HI	L	ADL	ER		
#	Team	P	PTS	%	W	L	D	ВУЕ	FOR	AGST	FORF
1	Eagles	15	20	57.24	10	5	0	0	1130	844	0
2	<b>Central District</b>	15	18	57.24	9	6	0	0	1082	808	0
3	South Adelaide	15	18	55.62	9	6	0	0	1118	892	0
4	Sturt	15	18	54.13	9	6	0	0	1074	910	0
5	Glenelg	15	16	53.04	8	7	0	0	1044	924	0
6	North Adelaide	15	14	49.29	7	8	0	0	950	977	0
7	Norwood	15	14	41.65	7	8	0	0	816	1143	0
Ω	West Adelaide	15	2	33 34	1	1/1	0	0	717	1/122	n

## THIS WEEKENDS BIG ROUND OF MATCHES

**ROUND 16 01-02 AUG 2023** 

Eagles v Sturt	Woodville Oval	TUE 07:15 PM
Glenelg v North Adelaide	Glenelg Oval	WED 07:15 PM
Central District v Norwood	Elizabeth Oval	WED 07:15 PM
West Adelaide v South Adelaide	Richmond Oval	WED 07:15 PM

5	ANFL U18 - LE.	ADING GOALKI	CKERS	
#	Player	Team	Games	Goals
1	Jack Delean	South Adelaide	10	30
2	Liam Fawcett	Central District	12	27
3	Evan Bradley	North Adelaide	15	25
4	Charlie Nicholls	Central District	15	22
5	Jay PolKinghorne	Norwood	9	22
6	Joshua Capogreco	Eagles	15	16
7	Izaac Niemann	Eagles	13	16
8	William O'Brien	Central District	12	16
9	Kalan Caputo	North Adelaide	14	15
10	Cohen Shortridge	South Adelaide	11	15
11	William Rowlands	Norwood	9	15
12	George Pope	Sturt	14	14
13	Charlie McAuliffe	Glenelg	10	14
14	Conor Gluyas	Glenelg	10	14
15	Zac Earl	Glenelg	10	14
16	Thomas Cochrane	Central District	13	13
17	Jonty Koehne	West Adelaide	11	13
18	Sam Waltham	Sturt	11	13
19	Phoenix Hargrave	South Adelaide	14	12
20	Wil Thomas	Sturt	11	12
21	Benny Barrett	South Adelaide	10	12
22	Isaiah Faddoul	Sturt	9	12
23	Harrison Francis	Glenelg	9	12
24	Declan Gladigau	Sturt	12	11
25	Patrick Toole	Eagles	10	11
26	Tyler Welsh	Eagles	6	11





- Carpet Cleaning
- Upholstery Cleaning
- Rug Cleaning
- Mattress Cleaning
- Leather Furniture Cleaning
- Pet Urine Odour RemovalCommercial Cleaning

The Natural Way

to Cleaner Carpets

- Protection & Sanitisation
- Specialty Stain Removal
- Tile & Grout Cleaning

© 0475 555 470 chemdrylocals.com.au





Independently owned & operated

# SANFL - U18 THE FINAL SCOREBOARD

#### **ROUND 15**

West Adelaide ...... 8.3-51 Glenelg ...... 21.11-137

**West Adelaide** 

**Goal Kickers: Jack Hutton 2, Max McKenzie 2, Noah Baker** 1, Samuel Burbridge 1, Max Downs 1, Jonty Koehne 1 **Best Players: Bailee Gilbert, Jack Hutton, Samuel Burbridge, Carter Wright, Ayden Hodgson** Glenela

Goal Kickers: Conor Gluyas 3, Charlie McAuliffe 3, **Anders McShane 3, Kallan Bevan 2, Benjamin Camporeale** 2, Zac Earl 2, Benjamin Ridgway 2, Mitchell Cornolo 1, Harrison Francis 1, Eli Redman 1, Beau Symonds 1 Best Players: Benjamin Ridgway, Kallan Bevan, Conor Gluyas, Anders McShane, Benjamin Camporeale

Sturt ...... 5.17-47 Eagles ..... 2.12-24

Sturt

**Goal Kickers: Ayden Herter 1, Felix Katsaros 1, George** 

Pope 1, Luca Slade 1, Wil Thomas 1

**Best Players: Kobe McEntee, Henry Maerschel, Ned** 

**Atkinson, Brodie Maloney, Sam Waltham** 

**Eagles** 

**Goal Kickers: Tom Luck 1, Tyler Welsh 1** 

**Best Players: Darcy Hudson, Callum Fairall, Tate** Delmenico, Zac Schwarz, Joshua Capogreco

Norwood ...... 14.13-97 North Adelaide ...... 7.13-55

Norwood

Goal Kickers: Jay PolKinghorne 5, William Prescott 3, Jacob Newton 2, William Rowlands 2, Cody Duncan 1, Kade Maddigan 1

**Best Players: Noah Daw, Jacob Newton, Jay** PolKinghorne, Darci Best, Jack Michalannev **North Adelaide** 

Goal Kickers: Evan Bradley 3, William Blair 2, Jed

Dignan 1, Max Flowers 1

**Best Players: Jed Dignan, Thomas Stevens, Tom** 

Tasker, Evan Bradley, Hugh Payze

South Adelaide ...... 9.11-65 Central District ...... 4.8-32

**South Adelaide** 

Goal Kickers: Jack Delean 4, Benny Barrett 2, Sebastian Oliver 1, Dakota Sterzl 1, Tom Wheaton 1 **Best Players: Tom Wheaton, Jacob Sheean, Taylor** 

Goad, Phoenix Hargrave, Zak Keir

**Central District** 

Goal Kickers: Jayden Matz 2, Charlie Nicholls 1,

**Trent Tattoli 1** 

**Best Players: Nathan Johnson, Samuel Sibbick,** Liam Fawcett, Noah McDonald, Jayden Matz

# Cobber Your delivery mates!

Australia's first peer-to-peer delivery PLATFORM FOR BULKY SECOND-HAND GOODS.

We connect people who need to transport large second-hand items with verified local drivers with suitable vehicles.

Join the Cobber Community today and experience a smarter, economical and more suitable way to move your goods!



www.cobber.app



hello@cobber.app



Cobber

# SANFL U16

Bringing you all the up-to-date AFL and SANFL football stories from around South Australia and Australia





















								_			
	SANFL	Ule	- F	REM	IER	SHI	P	_AD	DER		
#	Team	Р	PTS	%	W	L	D	вуЕ	FOR	AGST	FORF
1	Sturt	15	22	60.94	11	4	0	0	1089	698	0
2	<b>Central District</b>	15	18	50.66	9	6	0	0	1028	1001	0
3	Glenelg	15	16	51.10	8	7	0	0	990	947	0
4	North Adelaide	15	16	50.73	8	7	0	0	1029	999	0
5	Eagles	15	16	49.95	8	7	0	0	1022	1024	0
6	West Adelaide	15	16	48.49	8	7	0	0	900	956	0
7	South Adelaide	15	8	45.18	4	11	0	0	859	1042	0
8	Norwood	15	8	43.89	4	11	0	0	899	1149	0

THIS WEEKENDS BIG ROUND 16 01	<b>ROUND OF 1</b> -02 aug 2023	MATCHES
Eagles v Sturt	Woodville Oval	TUE 05:00 PM
Glenelg v North Adelaide	Glenelg Oval	WED 05:00 PM
Central District v Norwood	Elizabeth Oval	WED 05:00 PM
West Adelaide v South Adelaide	Richmond Oval	WED 05:00 PM

	SANFL U16 - LE	ADING GOALK	ICKER	5
#	Player	Team	Games	Goals
1	Douglas Cochrane	<b>Central District</b>	11	38
2	Gill Wakelin	Sturt	8	25
3	Robert Varcoe	Norwood	14	22
4	Jacob McGarry	South Adelaide	15	21
5	Jevan Phillipou	Eagles	12	20
6	Jay Saunders	North Adelaide	15	19
7	Lachlan Faulkhead	North Adelaide	10	19
8	Jonty Klemm	West Adelaide	9	19
9	Hamish Collins	North Adelaide	12	18
10	Mitchell Stevenson	Norwood	11	18
11	Ned McCarthy	Glenelg	10	18
12	Aidan Schubert	Central District	5	17
13	Private Player	Glenelg	9	16
14	William Prescott	Norwood	7	16
15	Noah Kliems Carlaw	South Adelaide	13	15
16	Jamie Russell	Eagles	15	14
17	Zanen Syrokos	West Adelaide	15	13
18	Charlie Dickeson	North Adelaide	14	13
19	Cain Florance	South Adelaide	14	13
20	Reed Francis-Nia Nia	Glenelg	14	13
21	<b>Hudson Voigt</b>	South Adelaide	15	12
22	Mitchell Marsh	West Adelaide	14	12
23	Memphis Webb	North Adelaide	13	12
24	Ryan Davies	Sturt	12	12
25	Logan Hughes	Eagles	7	12
26	Cameron Nairn	Central District	15	11



# Enjoy A Laugh With Sturt and Carlton Legend on The Peter Motley Experience Podcast

Hosted by Paul Rowse from The Laughter Project

This podcast is so funny but most of all I just love my mate Peter Motley. He's my Brother Michael Graham (The Flash) What a great story, Peter is a true friend and champion.

We were great team mates together and have so many good memories. Rick Davies (Jumbo Prince) What a great friend and a legend Motts is.

Team mates and friends for life.

**Craig Bradley(Braddles)** 



Scan now and listen to the podcast



Link to podcast: pod.co/the-peter-motley-experience

# SANFL - U16 THE EINAL SCOREBOARD

## **ROUND 15**

Sturt

Goal Kickers: Noah Roberts-Thomson 2, Gill Wakelin 2, Jett Dahlitz 1, Louis Kellaway 1, Fergus Kempe 1, Noah Mennillo 1, Jackson Moody 1

Best Players: Harley Barker, Noah Roberts-Thomson, Blake Thredgold, Louis Kellaway, Jackson Moody Eagles

Goal Kickers: Jevan Phillipou 4, Logan Hughes 3, William Rayner 2, Jack Cook 1, Zane Peucker 1, Mitchell Scholes 1, Hayden Willmott 1

Best Players: Brock Jamieson, Hayden Willmott, Logan Hughes, Jevan Phillipou, Zane Peucker

West Adelaide ...... 8.13-61 Glenelg ...... 5-15-45

**West Adelaide** 

Goal Kickers: Diego Bueti 2, Lukas Eagleton 2, Jonty Klemm 2, Fletcher Dillon 1, Mitchell Marsh 1 Best Players: Gus Downs, Archie Walsh, Lucas White, Diego Bueti, Edward Wilson Glenelo

Goal Kickers: Campbell Will 2, Harry Hosking 1, Ned

McCarthy 1, Flynn Whelan 1

**Best Players: Ned McCarthy, Patrick Hutchins, Travis** 

Wilson, Timothy Alver, Reuben Brookes

South Adelaide ...... 8.7-55 Central District ...... 9.8-62

**South Adelaide** 

Goal Kickers: Benjamin Dittmar 2, Brodie Bretones 1, Cain Florance 1, Lucas Gordon 1, Jacob McGarry 1, Thomas Renshaw 1, Cameron Woods 1

Best Players: Jesse Nye, Thomas Renshaw, Joshua

Viney, Thomas Simpson, Lewis Bird Central District

Goal Kickers: Bailey Blacker 3, Aidan Schubert 3,

Matthew LeRay 2, Mackye Williams 1

Best Players: Blake Mcphedran, Hayden Henke, Jaden Pasin, Jed Laycock, Caleb Kemp

Norwood

Goal Kickers: Harry Lake 2, Mitchell Stevenson 2, Majoor Ackland 1, Jack Hayter 1, Jeff Rozenbilds 1 Best Players: Jim Kelly, Darcy Speyer, Jeff Rozenbilds,

Micah Kretschmer, Cody Minervini North Adelaide

**Goal Kickers: Lachlan Faulkhead 2, Charlie Dickeson 1,** Ben Francou 1, Jayden Hawkins 1, Blake Oudshoorn-

Bennier 1, Zackariah Young 1

Best Players: Sam Cumming, Ben Francou, Hugh Marshall, Jayden Hawkins, Caleb Donaldson

# Refuesh The Best for Your Pet www.refuresh.com.au





# The award winning team at Ray White Craigmore are the premiers in their league

When it comes to real estate, we're kicking goals for you

**Joseph Cirillo** 0413 115 489

Dominic Cirillo 0419 484 131

#### Ray White Craigmore

8284 0055

craigmore.sa@raywhite.com Shop 1, 4 Main North Road Blakeview, SA 5114

raywhitecraigmore.com.au



The ultimate location for Sports Wear, Club Merchandise & all Online Store needs.



www.sportscentre.com.au



# **AESS**

Australian Embroidery Screen Print & Sublimation

Provider of Corporate Wear & School Wear. All decoration completed In-House in our Australian Factory.

www.australianess.com.au

# CLUB MEDICAL

sports tape. injury management. hydration. recovery.

Seller of Sport
Equipment and
Medical Supplies from
Australia's largest
brands.



www.clubmedical.com.au



Email chris@scaess.com.au or jagdish@scaess.com.au to Enquire Today.

#### 2023 ADELAIDE CROWS - TACKLES PER GAME LEADERS

Rank	Name	Games	Average
1	Rory Laird	17	7.76
2	Jordan Dawson	17	6.24
3	Rory Sloane	17	5.18
4	Sam Berry	4	4.75
5	Ben Keays	17	4.41
6	Max Michalanney	17	3.53
7	Izak Rankine	17	3.24
7	Josh Rachele	17	3.24
9	Jake Soligo	16	3.19
10	Chayce Jones	15	3.00
10	Tyler Brown	1	3.00
12	Reilly O'Brien	17	2.88
13	Lachlan Murphy	16	2.75
14	Brodie Smith	16	2.62
15	Josh Worrell	6	2.33
16	Luke Pedlar	16	2.31
17	Matt Crouch	1	2.00
18	Lachlan Sholl	16	1.94
19	Wayne Milera	16	1.88
20	Darcy Fogarty	15	1.73
21	Mitchell Hinge	16	1.69
22	Lachlan Gollant	3	1.67
22	Riley Thilthorpe	15	1.67



#### 2023 ADELAIDE CROWS - EFFECTIVE DISPOSALS PER GAME LEADERS

	Rank	Name	Games	Average
	1	Rory Laird	17	21.18
	2	Jordan Dawson	18	19.89
	3	Brodie Smith	17	16.65
	4	Wayne Milera	17	15.00
	4	Matt Crouch	2	15.00
	6	Mitchell Hinge	17	14.53
	7	Rory Sloane	18	14.28
	8	Brayden Cook	1	14.00
	9	Ben Keays	18	13.44
	10	Chayce Jones	16	13.12
	11	Lachlan Sholl	16	13.06
	12	Tom Doedee	11	12.27
	13	Josh Worrell	7	12.14
	14	Josh Rachele	17	11.12
v.	15	Jake Soligo	16	10.62
N	16	Luke Nankervis	1	10.00
	17	Izak Rankine	18	9.83
	18	Lachlan Murphy	17	9.71
		CONTRACTOR OF THE PARTY OF	20000	N. BURNEY CO.



#### 2023 ADELAIDE CROWS - SCORE INVOLVEMENTS PER GAME LEADERS

Rank	Name	Games	Average
1	Taylor Walker	17	7.24
2	Rory Laird	17	6.82
3	Izak Rankine	18	6.72
4	Jordan Dawson	18	6.56
5	Ben Keays	18	6.33
6	Brayden Cook	1	6.00
7	Josh Rachele	17	5.82
8	Darcy Fogarty	16	5.56
9	Matt Crouch	2	5.50
10	Lachlan Murphy	17	5.06
11	Luke Nankervis	1	5.00
11	Reilly O'Brien	18	5.00
11	Rory Sloane	18	5.00
14	Luke Pedlar	17	4.71
15	Shane McAdam	3	4.67
16	Riley Thilthorpe	16	4.44
17	Lachlan Gollant	3	4.33
18	Chayce Jones	16	4.25
19	Jake Soligo	16	4.12
19	Lachlan Sholl	16	4.12
21	Wayne Milera	17	4.00
22	Harry Schoenberg	6	3.83
23	Mitchell Hinge	17	3.71



**CROWS CHAMPS OF THE PAST** 

#### 2023 ADELAIDE CROWS - CLEARANCES PER GAME LEADERS

	Rank	Name	Games	Average
	1	Rory Laird	17	6.65
	2	Matt Crouch	2	4.00
	3	Rory Sloane	18	3.83
	4	Jordan Dawson	18	3.67
	5	Reilly O'Brien	18	3.17
	6	Ben Keays	18	2.83
	7	Jake Soligo	16	2.62
	8	Chayce Jones	16	2.38
	9	Lachlan Murphy	17	2.12
	10	Brayden Cook	1	2.00
	10	Sam Berry	4	2.00
	12	Izak Rankine	18	1.94
	13	Harry Schoenberg	6	1.83
	14	Josh Rachele	17	1.65
ø.	15	Lachlan Sholl	16	1.38
1	16	Luke Pedlar	17	1.35
	17	Brodie Smith	17	1.18
	18	Riley Thilthorpe	16	1.12



New Startup? Need a Website??

We Help Your Business To Grow at

# Gfixi.com

We Are Creative Website Designer & Mobile App Developer



✓ sales@gfixi.com




**+61** 08 7082 9399



Website **Mobile Apps SEO & Cloudhosting Social Media Marketing #OneStopSolution** 

#### 2023 ADELAIDE CROWS - CONTESTED POSSESSIONS PER GAME LEADERS

Rank	Name	Games	Average
1	Rory Laird	17	14.12
2	Jordan Dawson	18	9.50
3	Rory Sloane	18	8.89
4	Ben Keays	18	7.94
5	Reilly O'Brien	18	7.78
6	Izak Rankine	18	7.56
7	Jake Soligo	16	6.88
7	Riley Thilthorpe	16	6.88
9	Chayce Jones	16	6.44
10	Josh Worrell	7	6.43
11	Lachlan Murphy	17	6.18
12	Taylor Walker	17	6.12
13	Josh Rachele	17	5.76
14	Mitchell Hinge	17	5.65
15	Luke Pedlar	17	5.53
16	Matt Crouch	2	5.50
17	Wayne Milera	17	5.47
18	Brodie Smith	17	5.35
19	Sam Berry	4	5.25
20	Lachlan Sholl	16	4.94
21	Tom Doedee	11	4.55
22	Darcy Fogarty	16	4.44
23	Elliott Himmelberg	3	4.33



#### 2023 ADELAIDE CROWS - METRES GAINED PER GAME LEADERS

	Rank	Name	Games	Average
	1	Brodie Smith	17	532.76
	2	Jordan Dawson	18	514.89
	3	Mitchell Hinge	17	406.94
	4	Chayce Jones	16	361.00
	5	Brayden Cook	1	320.00
	6	Josh Worrell	7	318.86
	7	Josh Rachele	17	312.94
	8	Rory Laird	17	293.06
	9	Luke Nankervis	1	293.00
	10	Lachlan Sholl	16	289.00
	11	Wayne Milera	17	284.65
	12	Izak Rankine	18	279.44
	13	Taylor Walker	17	277.12
	14	Rory Sloane	18	275.61
v.	15	Jake Soligo	16	266.88
N	16	Lachlan Murphy	17	243.35
	17	Ben Keays	18	241.22
	18	Luke Pedlar	17	228.18
		ALTERNATION OF THE PARTY AND ADDRESS OF THE PA		ALCOHOL: NAME OF



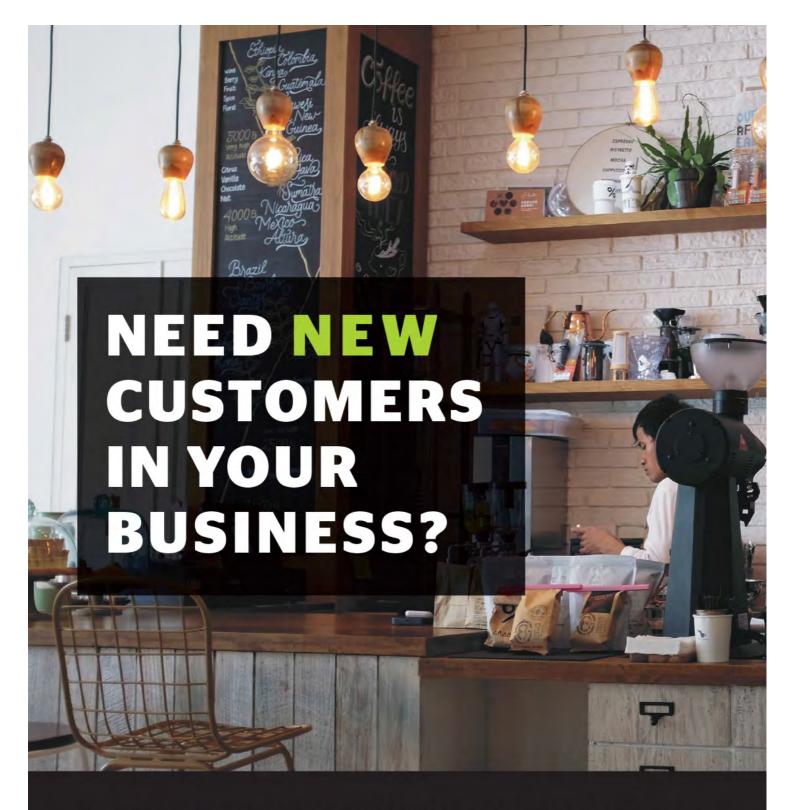
#### SERVICES:

- PRESSURE CLEANING
- SOLAR PANEL CLEANING
- GUTTER CLEANING

SPECIALISING PRESSURE CLEANING OF NETBALL AND TENNIS COURTS

www.powerwashpro.com.au terry@powerwashpro.com.au





Attracting new customers is one of the main reasons why businesses are choosing to join Bartercard each year. We open up a whole new market of buyers all around the country and assist businesses to save cash.

If you would like to know more about how Bartercard can assist your business, contact us today!

**1300 227 837 bartercard**.com.au



## 2023 ADELAIDE CROWS - EFFECTIVE DISPOSALS % PER GAME LEADERS

Rank	Name	Games	Average
1	Jackson Hately	1	100.00
2	Matt Crouch	2	88.24
3	Brayden Cook	1	87.50
4	Nick Murray	17	86.17
5	Jordon Butts	16	85.81
6	Tom Doedee	11	81.80
7	Wayne Milera	17	81.21
8	Max Michalanney	17	80.83
9	Josh Worrell	7	79.40
10	Brodie Smith	17	78.84
11	Patrick Parnell	4	78.05
12	Mitchell Hinge	17	76.47
13	Ned McHenry	11	76.32
14	Shane McAdam	3	75.99
15	Lachlan Sholl	16	75.97
16	Lachlan Gollant	3	75.00
17	Harry Schoenberg	6	74.64
18	Rory Laird	17	74.24
19	Elliott Himmelberg	3	73.01
20	Rory Sloane	18	72.82
21	Chayce Jones	16	71.89
22	Jordan Dawson	18	71.75
23	Reilly O'Brien	18	70.57



#### 2023 ADELAIDE CROWS - DISPOSALS PER GAME LEADERS

	Rank	Name	Games	Average
	1	Rory Laird	17	28.53
	2	Jordan Dawson	18	27.72
	3	Brodie Smith	17	21.12
	4	Ben Keays	18	19.78
	5	Rory Sloane	18	19.61
	6	Mitchell Hinge	17	19.00
	7	Wayne Milera	17	18.47
	8	Chayce Jones	16	18.25
	9	Lachlan Sholl	16	17.19
	10	Matt Crouch	2	17.00
	11	Josh Rachele	17	16.18
	12	Luke Nankervis	1	16.00
	12	Brayden Cook	1	16.00
w	14	Izak Rankine	18	15.94
v.	15	Josh Worrell	7	15.29
	16	Jake Soligo	16	15.19
	17	Tom Doedee	11	15.00
	18	Lachlan Murphy	17	14.65
		COLUMN TO THE RESIDENCE OF THE PARTY OF THE	100000	N. BURNEY, THE CO.

# T-PORTS

# **BUILDING PORTS, COMMODITY STORAGE FACILITIES.**





"Bringing the Port closer to the Product."

VISIT TPORTS.COM

#### 2023 ADELAIDE CROWS - KICKS PER GAME LEADERS

Rank	Name	Games	Average
1	Jordan Dawson	18	17.78
2	Brodie Smith	17	15.18
3	Mitchell Hinge	17	13.88
4	Luke Nankervis	1	13.00
5	Chayce Jones	16	12.62
6	Rory Laird	17	11.41
7	Josh Worrell	7	11.29
8	Lachlan Sholl	16	10.94
9	Rory Sloane	18	10.39
10	Josh Rachele	17	10.24
11	Izak Rankine	18	10.22
12	Wayne Milera	17	10.12
13	Brayden Cook	1	10.00
14	Ben Keays	18	9.72
15	Taylor Walker	17	9.12
16	Jake Soligo	16	9.06
17	Lachlan Murphy	17	8.59
18	Tom Doedee	11	8.36
19	Luke Pedlar	17	8.18
20	Patrick Parnell	4	7.75
21	Darcy Fogarty	16	7.38
22	Max Michalanney	17	6.94
23	Ned McHenry	11	6.82



#### 2023 ADELAIDE CROWS - GOALS PER GAME LEADERS

	Rank	Name	Games	Average
	1	Taylor Walker	17	3.18
	2	Izak Rankine	18	1.94
	3	Darcy Fogarty	16	1.75
	4	Luke Pedlar	17	1.24
	5	Riley Thilthorpe	16	1.06
	6	Lachlan Gollant	3	1.00
	6	Shane McAdam	3	1.00
	6	Josh Rachele	17	1.00
	9	Ben Keays	18	0.89
	10	Lachlan Murphy	17	0.53
	11	Jake Soligo	16	0.44
	11	Chayce Jones	16	0.44
	13	Ned McHenry	11	0.36
	14	Elliott Himmelberg	3	0.33
ø.	15	Rory Sloane	18	0.28
и	15	Jordan Dawson	18	0.28
	17	Lachlan Sholl	16	0.25
	18	Brodie Smith	17	0.24

# **HYDROFLÔW**

#### PLUMBING AND GAS

- · General plumbing and gas fitting contractors
- · Hot water service and replacement
- · Drain cleaning and cctv
- Domestic and commercial plumbing

















gavin.brennan@hotmail.com

#### 2023 ADELAIDE CROWS - AFL FANTASY SCORE PER GAME LEADERS

Rank	Name	Games	Average
1	Jordan Dawson	18	115.83
2	Rory Laird	17	107.76
3	Reilly O'Brien	18	90.00
4	Brodie Smith	17	81.82
5	Ben Keays	18	80.78
6	Rory Sloane	18	78.33
7	Izak Rankine	18	76.17
8	Josh Rachele	17	73.82
9	Taylor Walker	17	72.82
10	Mitchell Hinge	17	72.47
11	Chayce Jones	16	71.38
12	Wayne Milera	17	67.88
13	Lachlan Sholl	16	67.75
14	Luke Nankervis	1	67.00
15	Josh Worrell	7	63.00
15	Brayden Cook	1	63.00
17	Jake Soligo	16	62.94
18	Matt Crouch	2	61.00
19	Lachlan Murphy	17	60.00
20	Darcy Fogarty	16	59.31
21	Luke Pedlar	17	57.06
22	Riley Thilthorpe	16	56.00
23	Tom Doedee	11	55.55



#### 2023 ADELAIDE CROWS - SUPERCOACH SCORE PER GAME LEADERS

	Rank	Name	Games	Average
	1	Jordan Dawson	18	117.61
	2	Rory Laird	17	116.12
	3	Reilly O'Brien	18	97.67
	4	Izak Rankine	18	83.50
	5	Taylor Walker	17	83.47
	5	Brodie Smith	17	83.47
	7	Ben Keays	18	82.50
	8	Rory Sloane	18	82.28
	9	Mitchell Hinge	17	80.59
	10	Chayce Jones	16	77.94
	11	Josh Rachele	17	76.06
	12	Josh Worrell	7	76.00
	13	Wayne Milera	17	75.53
	14	Brayden Cook	1	70.00
ø.	15	Jake Soligo	16	69.75
/	16	Tom Doedee	11	68.09
	17	Darcy Fogarty	16	68.06
	18	Lachlan Sholl	16	67.44
		CANADA CONTRACTOR CONTRACTOR AND		





08 8260 2157

PHYSIOTHERAPY

EXERCISE PHYSIOLOGY

CONCUSSION MANAGEMENT


**GROUP FITNESS AND PERSONAL TRAINING** 

WWW.TICKFITNESS.COM.AU



# GILIDARIS FUTTY TRIP 1800 252 719

info@footytrips.com.au | footytrips.com.au | 🗗 🖸 🕹 @footytrips





Gilligan's NETTY TRIPS

BOOK YOUR TRIP 1800 954 504



#### 2023 PORT ADELAIDE - TACKLES PER GAME LEADERS

Rank	Name	Games	Average
1	Willem Drew	18	7.06
2	Sam Hayes	1	6.00
3	Connor Rozee	18	4.67
4	Oliver Wines	18	3.67
5	Scott Lycett	12	3.50
5	Brynn Teakle	4	3.50
7	Sam Powell-Pepper	18	3.44
8	Dan Houston	18	3.39
9	Darcy Byrne-Jones	16	3.25
10	Jason Horne-Francis	17	3.24
11	Zak Butters	18	3.22
12	Travis Boak	15	3.07
13	Jed McEntee	15	2.80
14	Jackson Mead	6	2.67
15	Willie Rioli	13	2.54
16	Miles Bergman	18	2.39
17	Ryan Burton	15	2.33
18	Todd Marshall	15	2.20
19	Charlie Dixon	12	2.17
20	Kane Farrell	16	2.06
21	Xavier Duursma	9	2.00
21	Tom Clurey	1	2.00
23	Jeremy Finlayson	16	1.94



#### 2023 PORT ADELAIDE - EFFECTIVE DISPOSALS PER GAME LEADERS

	Rank	Name	Games	Average
	1	Dan Houston	18	18.94
	2	Zak Butters	18	18.67
	3	Connor Rozee	18	17.61
	4	Oliver Wines	18	15.78
	5	Kane Farrell	16	13.38
	6	Dylan Williams	15	12.73
	7	Travis Boak	15	12.13
	8	Jason Horne-Francis	17	12.00
	9	Willem Drew	18	11.94
	10	Ryan Burton	15	11.13
	11	Xavier Duursma	9	11.11
	12	Lachlan Jones	9	9.56
	13	Aliir Aliir	18	9.11
и	14	Sam Powell-Pepper	18	9.00
у.	14	Riley Bonner	10	9.00
N	16	Darcy Byrne-Jones	16	8.88
	17	Miles Bergman	18	8.83
	18	Trent McKenzie	15	8.53

# New Limousine Business now in Adelaide!!!! Weddings School Formals Wine Tours

Available for any celebration

Birthdays Graduations Charters Hens/Bucks Nights Team celebrations



0435 180 397

www.lollyslimousine.com.au





The vehicle is a Black Dodge Nitro Stretch Limousine that carries 12 passengers.



#### 2023 PORT ADELAIDE - SCORE INVOLVEMENTS PER GAME LEADERS

Rank	Name	Games	Average
1	Jeremy Finlayson	16	6.81
2	Connor Rozee	18	6.72
3	Zak Butters	18	6.50
3	Mitch Georgiades	2	6.50
5	Charlie Dixon	12	6.08
6	Darcy Byrne-Jones	16	5.62
7	Sam Powell-Pepper	18	5.44
8	Willie Rioli	13	5.38
9	Dan Houston	18	4.94
10	Todd Marshall	15	4.93
11	Jason Horne-Francis	17	4.82
12	Willem Drew	18	4.67
13	Quinton Narkle	3	4.33
14	Travis Boak	15	4.20
15	Oliver Wines	18	4.06
16	Ollie Lord	7	3.86
17	Scott Lycett	12	3.83
18	Riley Bonner	10	3.60
18	Jed McEntee	15	3.60
20	Brynn Teakle	4	3.50
21	Kane Farrell	16	3.19
22	Ryan Burton	15	3.13
23	Orazio Fantasia	3	3.00



PORT ADELAIDE CHAMPS OF THE PAST

#### 2023 PORT ADELAIDE - CLEARANCES PER GAME LEADERS

	Rank	Name	Games	Average
	1	Jason Horne-Francis	17	5.12
	2	Zak Butters	18	4.28
	3	Scott Lycett	12	4.17
	4	Willem Drew	18	3.94
	5	Oliver Wines	18	3.89
	6	Connor Rozee	18	3.72
	7	Dan Houston	18	3.00
	8	Travis Boak	15	2.07
	9	Sam Hayes	1	2.00
	10	Jeremy Finlayson	16	1.94
	11	Xavier Duursma	9	1.78
	12	Brynn Teakle	4	1.75
	13	Sam Powell-Pepper	18	1.44
	14	Miles Bergman	18	1.33
ø.	15	Charlie Dixon	12	1.25
1	16	Tom Clurey	1	1.00
	16	Dante Visentini	-1	1.00
	18	Willie Rioli	13	0.92
		A STATE OF THE PARTY OF THE PAR		





#### 2023 PORT ADELAIDE - CONTESTED POSSESSIONS PER GAME LEADERS

Rank	Name	Games	Average
1	Zak Butters	18	10.33
2	Oliver Wines	18	9.94
3	Jason Horne-Francis	17	9.35
4	Connor Rozee	18	8.83
5	Charlie Dixon	12	8.33
5	Dan Houston	18	8.33
7	Willem Drew	18	8.28
8	Scott Lycett	12	7.17
9	Sam Hayes	1	7.00
10	Sam Powell-Pepper	18	6.83
11	Travis Boak	15	6.67
11	Xavier Duursma	9	6.67
13	Jeremy Finlayson	16	6.31
14	Aliir Aliir	18	6.22
15	Brynn Teakle	4	5.75
16	Miles Bergman	18	5.44
16	Lachlan Jones	9	5.44
18	Darcy Byrne-Jones	16	4.62
19	Ollie Lord	7	4.57
20	Willie Rioli	13	4.54
21	Dylan Williams	15	4.53
22	Mitch Georgiades	2	4.50
23	Jed McEntee	15	4.27



#### 2023 PORT ADELAIDE - METRES GAINED PER GAME LEADERS

	Rank	Name	Games	Average
	1	Connor Rozee	18	519.00
	2	Dan Houston	18	477.28
	3	Kane Farrell	16	430.31
	4	Zak Butters	18	425.22
	5	Dylan Williams	15	391.80
	6	Ryan Burton	15	378.53
	7	Miles Bergman	18	315.44
	8	Jeremy Finlayson	16	285.19
	9	Jason Horne-Francis	17	269.76
	10	Oliver Wines	18	251.33
	11	Riley Bonner	10	246.00
	12	Xavier Duursma	9	243.78
	13	Travis Boak	15	238.53
	14	Trent McKenzie	15	236.47
ø.	15	Lachlan Jones	9	232.11
м	16	Willem Drew	18	231.78
	17	Sam Powell-Pepper	18	220.83
	18	Darcy Byrne-Jones	16	220.25



WITH BOOKKEEPING SERVICES FOR VARIOUS INDUSTRIES AND SERVICES

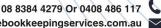
- Payroll services including STP, superannuation, Workcover reconciliations
- BAS quarterly and IAS monthly lodgements
- Setting up new cloud based accounting systems
- Maintaining all records to Profit & Loss and Trial Balance reporting

@ quickbooks Get in touch for a free no obligation discussion to see how I can assist your business.

credencebookkeepingservices.com.au

2/370 Main South Road, Morphett Vale &

linda@credencebookkeepingservices.com.au






# **Attention!**

The Banner Crew is your professional one-stop shop for all large format portable signage, promotional products and branded clothing to assist your club's brand seeing growing exposure.

BANNERS - DISPLAYS - SIGNS - CLOTHING - PROMO - DESIGN







Uniforms & Clothing



Custom Table Covers



Stubby Holders



Pens



Keyrings







Mesh and Vinyl Banners



Wind Flags



Drink Bottles







#### 2023 PORT ADELAIDE - EFFECTIVE DISPOSALS % PER GAME LEADERS

Rank	Name	Games	Average
1	Dante Visentini	1	100.00
1	Tom Clurey	1	100.00
3	Jase Burgoyne	4	86.21
4	Trent McKenzie	15	85.30
5	Kane Farrell	16	81.39
6	Lachlan Jones	9	80.40
7	Dan Houston	18	79.48
8	Dylan Williams	15	79.22
9	Aliir Aliir	18	77.01
10	Ryan Burton	15	76.60
11	Thomas Jonas	9	76.14
12	Josh Sinn	3	75.05
13	Xavier Duursma	9	73.53
14	Scott Lycett	12	72.73
15	Riley Bonner	10	72.00
16	Travis Boak	15	71.65
17	Oliver Wines	18	70.67
18	Zak Butters	18	70.61
19	Sam Hayes	1	70.00
20	Willem Drew	18	69.78
21	Jason Horne-Francis	17	69.16
22	Connor Rozee	18	68.90
23	Quinton Narkle	3	68.70



PORT ADELAIDE CHAMPS OF THE PAST

#### 2023 PORT ADELAIDE - DISPOSALS PER GAME LEADERS

	Rank	Name	Games	Average
	1	Zak Butters	18	26.44
	2	Connor Rozee	18	25.56
	3	Dan Houston	18	23.83
	4	Oliver Wines	18	22.33
	5	Jason Horne-Francis	17	17.35
	6	Willem Drew	18	17.11
	7	Travis Boak	15	16.93
	8	Kane Farrell	16	16.44
	9	Dylan Williams	15	16.07
	10	Xavier Duursma	9	15.11
	11	Ryan Burton	15	14.53
	12	Sam Powell-Pepper	18	14.28
	13	Jeremy Finlayson	16	13.56
	14	Miles Bergman	18	13.50
SV.	14	Mitch Georgiades	2	13.50
и	16	Darcy Byrne-Jones	16	13.25
	17	Riley Bonner	10	12.50
	18	Charlie Dixon	12	12.33

# CLEAN TIME SERVICES

#### ABN: 35 123 139 297

#### Division 1:

We offer 10 Cleaning Category Services in Adelaide's North, North Western, North Eastern Suburbs, Gawler and Surrounding Areas as of January 2020.

#### Division 2

We offer 10 Cleaning Category Services in Adelaide's South, South Western, South Eastern Suburbs, Aldinga Beach and Surrounding Areas as of January 2022.

Minimum 1.5 to 2.0 hours per Residential Cleaning job. (Pending the size of the Dwelling!)

Minimum 1.0 hour for Office/Commercial Cleaning job.

We Clean the extra things that no one else will & that's our Clean Time Guarantee Experience!

- https://www.cleantimeservices.com.au
- Email: info@cleantimeservices.com.au
- f https://www.facebook.com/CleanTimeServicesAu/
- Office Cleaning. From \$50.00 per hr!
- Domestic General House Cleaning. From \$40.00 per hr!
- Oven/Stove Top/Range Hood Clean. From \$60.00 per hr!
- Mild Mould Cleaning. From \$60.00 per hr!
- Once Off/Deep House Cleans. From \$50.00 per hr!
  Domestic Chores Services. From \$40.00 per hr!
- Spring Clean/Decluttering Clean. From \$40.00 per hr!
- Bathroom/Toilet/Laundry Clean. From \$50.00 per hr!
- Pre Inspection/Move In Clean. From \$50.00 per hr!
   Internal/External Window & Tracks Cleaning. \$10.00 for I/E Window each & \$5.00 for Tracks, Sills & Frames each.

Plus 10% GST added to all cleaning cost!





#### 2023 PORT ADELAIDE - KICKS PER GAME LEADERS

Rank	Name	Games	Average
1	Dan Houston	18	15.72
2	Connor Rozee	18	15.56
3	Zak Butters	18	13.83
4	Kane Farrell	16	12.31
5	Dylan Williams	15	12.13
6	Ryan Burton	15	11.80
7	Jason Horne-Francis	17	11.12
8	Jeremy Finlayson	16	10.12
9	Miles Bergman	18	9.56
10	Darcy Byrne-Jones	16	9.19
11	Mitch Georgiades	2	9.00
12	Xavier Duursma	9	8.78
13	Riley Bonner	10	8.70
14	Travis Boak	15	8.53
15	Trent McKenzie	15	8.40
16	Aliir Aliir	18	8.39
17	Oliver Wines	18	8.17
18	Sam Powell-Pepper	18	8.11
19	Willem Drew	18	7.83
20	Charlie Dixon	12	7.50
21	Todd Marshall	15	7.40
22	Lachlan Jones	9	7.00
23	Willie Rioli	13	6.85



PORT ADELAIDE CHAMPS OF THE PAST

#### 2023 PORT ADELAIDE - GOALS PER GAME LEADERS

	Rank	Name	Games	Average
	1	Jeremy Finlayson	16	2.06
	2	Todd Marshall	15	1.80
	3	Charlie Dixon	12	1.75
	4	Quinton Narkle	3	1.33
	5	Willie Rioli	13	1.31
	6	Sam Powell-Pepper	18	1.17
	7	Connor Rozee	18	1.06
	8	Mitch Georgiades	2	1.00
	9	Ollie Lord	7	0.86
	10	Jed McEntee	15	0.80
	11	Darcy Byrne-Jones	16	0.75
	12	Orazio Fantasia	3	0.67
	13	Zak Butters	18	0.61
	14	Jason Horne-Francis	17	0.59
ø.	15	Ryan Burton	15	0.53
7	16	Francis Evans	6	0.50
	17	Lachlan Jones	9	0.44
	17	Xavier Duursma	9	0.44





#### 2023 PORT ADELAIDE - AFL FANTASY SCORE PER GAME LEADERS

Rank	Name	Games	Average
1	Connor Rozee	18	104.50
2	Zak Butters	18	96.50
3	Dan Houston	18	92.61
4	Willem Drew	18	77.00
5	Oliver Wines	18	76.39
6	Jeremy Finlayson	16	74.88
7	Charlie Dixon	12	71.25
8	Jason Horne-Francis	17	67.12
9	Travis Boak	15	65.00
10	Sam Hayes	1	64.00
11	Kane Farrell	16	63.88
12	Scott Lycett	12	63.17
13	Sam Powell-Pepper	18	62.78
14	Darcy Byrne-Jones	16	62.75
15	Ryan Burton	15	62.53
16	Mitch Georgiades	2	61.50
17	Dylan Williams	15	60.60
18	Xavier Duursma	9	60.11
19	Todd Marshall	15	59.87
20	Miles Bergman	18	59.78
21	Brynn Teakle	4	58.75
22	Willie Rioli	13	51.38
23	Lachlan Jones	9	49.67



#### 2023 PORT ADELAIDE - SUPERCOACH SCORE PER GAME LEADERS

	Rank	Name	Games	Average
	1	Dan Houston	18	108.78
	2	Connor Rozee	18	108.44
	3	Zak Butters	18	106.72
	4	Jeremy Finlayson	16	90.00
	5	Charlie Dixon	12	87.08
	6	Willem Drew	18	85.28
	7	Oliver Wines	18	81.94
	8	Sam Hayes	1	79.00
	9	Jason Horne-Francis	17	78.59
	10	Kane Farrell	16	76.44
	11	Scott Lycett	12	74.83
	12	Aliir Aliir	18	73.67
	13	Ryan Burton	15	73.27
	14	Travis Boak	15	69.60
ø.	15	Sam Powell-Pepper	18	69.39
м	16	Darcy Byrne-Jones	16	68.94
	17	Lachlan Jones	9	67.11
	18	Todd Marshall	15	67.00



# OPTUS **Business Centre Adelaide South**



Local small to medium business specialists, committed to helping Adelaide businesses say 423 more often.



1300 151 363



obcadelaidesouth@optus.com.au



All PSTN lines will be disconnected if not migrated to IP as part of "nbn managed disconnection"

For more info Google "nbn" managed disconnection

#### Rockfort Team can

Save your Business from Disruption Embark your Business to latest Technology Reduce your Telecom Bills











# PROUD TO BE A PART OF SOUTH AUSTRALIAN FOOTY





WE HAVE A MAJOR
PRESENCE IN THE
HOSPITALITY
INDUSTRY WITH OUR
KEPS WHICH
FACILITATE FAST,
HANDS-FREE, SIGN
ON AND SIGN OFF
CAPABILITIES TO
POS SOFTWARE.

# **ROCKFORT GLOBAL**

**Group Of Companies** 

Address: Head Office: Unit 1A, 188 Carrington Street, Adelaide, SA 5000 Tel: 1300 00 RFIT (7348)

# **LEGAL DISCLAIMERS COVERING ALL MATTERS**

Stralia Sports.Com Pty Ltd it's directors and staff respect the work of photographers and will never knowingly publish photos that are Copyright ©
We request and demand that any photos sent in, are not subject to Copyright ©. None of the above mentioned employees, directors or staff, will be held legally accountable for any photos sent to us for Copyright © breaches, as it is impossible to know to exact origins of any photo unless marked accordingly or with a watermark. If any photos are Copyright © then advise our office, and we will remove them immediately from our publications.

This entire publication is totally independent of each football league featured. All writers have their photos with the stories they write and they alone take full legal responsibility for any slanderous or defaming content. Stralia Sports.Com Pty Ltd its owners and editor will not be held legally responsible for any such legal claims. The responsibility lies with the writer concerned.

Copyright © No part of this publication may be reproduced, copied, printed or stored in a retrieval system, without the "written permission" of the publisher. Opinions expressed in "The South Australian Footballer" "The South Australian Adelaide Footballer" and "The South Australian Country Footballer" "The South Australian Women's Footballer" are not necessarily those of Stralia Sports.Com Pty Ltd the staff, owners, director or publisher. We believe all information and material produced in these publications is accurate, but gives no warranty in relation thereto and disclaims all liability for claims against the staff, owner, editor, media manager, directors, of "Stralia Sports.Com Pty Ltd or it's employees, agents, or any other person, which may rise from any person acting on the material contained herein.

DO NOT OPEN OR READ THIS MAGAZINE OR USE THE WEBSITE AT www.safootballer.com.au UNLESS YOU HAVE THE CORRECT SOFTWARE AND APPROPRIATE PRECAUTIONS IN PLACE TO PREVENT ANY SOFTWARE OR HARDWARE DAMAGE TO ANY COMPUTER, TABLET, MOBILE PHONE OR ANY DEVICE, FROM ANY SOFTWARE DAMAGE DUE TO DESTRUCTIVE VIRUSES, DESTRUCTIVE WORMS OR SIMILAR.

Stralia Sports.Com Pty Ltd or its directors, owners, managers and writers, disclaim all responsibility and all liability without limitation for all expenses, losses, damages and costs that any person, or any company or business may incur, as a result of the material published in this publication, or on the website, or from any direct linking which occurs in the publication or on the website.