THE SOUTH AUSTRALIAN AMMO FOR BUDGET

THURSDAY, MAY 8th, 2025

RYAN CLARKE

TAKES A HUGE

FANGER

FOR GREENACRES

Volume 3/14

PULTENEY AND GREENACRES DIVISION 5 (Morgan Oval)

> Greenacres won by 43-points

PHOTO CREDIT Michelle Adey

REALLOCAL FOOTY LIVES HERE



PORT ROAD sports



UMPIRE ESSENTIALS YOUR LOCAL CUSTOM APPAREL, EQUIPMENT, & FOOTWEAR PROVIDER - VISIT IN-STORE!

OFFICIAL UNIFORM SUPPLIER TO:



VISIT SPORTS CENTRE ONLINE TO SHOP THE RANGE

745 Port Rd, Woodville SA 5011

🚫 (08) 7132 0016



sportscentre.com.au

Managing Editor Luke Hosie

Office Manager and Account Lyka Ituralba

> Magazine Designer April Basubas

Graphic Design/Artists April Basubas, Luke Hosie

Website Design, IT and Communications Lyka Ituralba

Social Media Marketing

Team of Students from the University who handle our social media Lyka Ituralba, Leslie Ituralba, Luke Hosie

Photographers

Thanking the myriad of amateur photographers from around South Australia, plus our professional photographers: Ursula Montgomerie, Matthew Long, Bron Pahl, Grant Schwartzkopff, Kyran Cocks, Steve Walters, Hannah Howard, On-the-ball Media, Kate Carraill, K8 Photographics, Simon Passehl

Thanks to our team of journalists, writers, interviewers, videographers, broadcasters and staff

ALL LEGAL DISCLAIMERS ARE ON THE BACK COVER

CONTACT US

Stralia Sports.Com Pty Ltd ACN 601 562 289

Managing Director

Luke Hosie

Phone: 0404 846 412 Website: www.safootballer.com.au Email: thesafootballer@adam.com.au CLICK ON THE ICONS BELOW TO BE TAKEN DIRECTLY THROUGH TO OUR SOCIAL MEDIA PLATFORMS



PEARL OF CANGGU

BALI VILLA for a relaxing getaway

booking.listingsbali.com

- 🗿 @pearl_of_canggu
- f Pearl of Canggu Bali Villa







Complete Plan Management Services

Family owned and operated since 2017

Fast efficient payments Free mobile app We understand South Australian participants because we live here too!

Ph: 08 8185 0003

YOUR CHOICE

email: enquiries@completeplanmanagement.org



ROL

URCO

PREMIERSHIP LADDER

	Team	Р	PTS	%	W	L	D	BYE	FOR	AGST
1	Sacred Heart OC	3	6	55.92	3	0	0	0	217	171
2	Port District	3	4	61.05	2	1	0	0	254	162
3	St Peters OC	3	4	55.76	2	1	0	0	242	192
4	Prince Alfred OC	3	4	55.3	2	1	0	0	250	202
5	Salisbury North	3	4	53.98	2	1	0	0	278	237
6	Rostrevor OC	3	4	52.74	2	1	0	0	202	181
7	Golden Grove	3	2	49.36	1	2	0	0	232	238
8	Glenunga	3	2	46.68	1	2	0	0	204	233
9	Payneham NU	3	0	39.08	0	3	0	0	163	254
10	Broadview	3	0	30.54	0	3	0	0	135	307

LEADING GOALKICKERS

	Player	Team	Games	Goals
1	Tristan Carcuro	Sacred Heart OC	3	8
2	Scott Lycett	Port District	3	8
3	James Bentley	Prince Alfred OC	3	8
4	Nic Michaels	St Peters OC	3	7
5	Craig Pitt	Prince Alfred OC	3	7
6	Lachlan Pascoe	Golden Grove	3	7
7	Liam Verity	Golden Grove	3	6
8	Adam Deakin	Salisbury North	3	6
9	Anthony Hellebaut	Salisbury North	3	6
10	Louis Sharrad	Port District	3	6
10	Louis Snarrad	Port District	3	6

THIS WEEKENDS MATCHES

A-GRADE MATCHES BEGIN AT 2:15 PM AND B-GRADE MATCHES BEGIN AT 12:15 PM UNLESS OTHERWISE NOTIFIED

Port District vs Golden Grove St Peters OC vs Glenunga Broadview vs Rostrevor OC Salisbury North vs Prince Alfred OC Sacred Heart OC vs Payneham NU

FOLLOW US ON

SOCIAL MEDIA

Largs Reserve St Peters College Broadview Oval Salisbury North Oval Sacred Heart Middle School Oval THE SOUTH AUSTRALIAN FOOTBALLER SOUTH AUSTRALIA'S PREMIER FOOTBALL PUBLICATIONS ADVERTISING SUPER SPECIAL ADVERTISING SUPER SPECIAL ADVERTISE FOR ONLY 56 PER WEEK

MENTION 'SAF SPECIAL'

O

in

South Australian ADELAIDE Footballer Magazine - Your weekly BIBLE of South Australian Football

f

PREMIERSHIP LADDER Team Ρ **PTS** % W L D BYE FOR AGST **Sacred Heart OC** 52.97 3 0 0 178 1 3 6 0 158 **Golden Grove** 3 4 54.15 2 1 202 171 2 0 0 Glenunga 3 51.40 2 3 4 1 0 0 165 156 **Port District** 4 3 4 50.90 2 1 0 0 168 162 **Rostrevor OC** 3 4 47.02 2 1 Ω 150 169 5 0 St Peters OC 2 57.57 2 171 126 3 1 0 6 0 **Broadview** 3 2 51.64 1 2 7 0 0 157 147 **Salisbury North** 3 8 2 49.86 1 2 0 0 185 186 Payneham NU 3 2 41.32 2 9 1 0 0 143 203 Prince Alfred OC 3 0 43.98 3 150 191 10 0 0 0

DIVISION 1

Reserves

LEADING GOALKICKERS

	Player	Team	Games	Goals
1	Zachary Hooker	Golden Grove	3	10
2	Angus Ralph	Broadview	3	8
3	Jacob Owens	Sacred Heart OC	3	8
4	Joel Horskins	Golden Grove	3	7
5	Patrick Gatenby	Prince Alfred OC	3	6
6	Isaiah Nettle	Salisbury North	3	6
7	Nicholas Kelly	Payneham NU	2	6
8	Jackson Hames	Broadview	3	5
9	Matthew Hood	Salisbury North	2	5
10	Nick Pape	Salisbury North	3	4

THE SOUTH AUSTRALIAN OTBALLER

AUSTRAL <u>^'S</u> **1**1) ONS PI **COVERING ALL FOOTBALL ACROSS** SOUTH AUSTRALIA



Lets chat. sales@thinkprintgroup.com.au (08) 8463 0911

Printing Signage Point of Sale Materials **Exhibition Graphics** Graphic Design Services Labels

Stickers Packaging **Digital Die Cutting** Fine Art Prints **Promotional Items** Merchandise

With 200+ years combined experience and state-ofthe-art equipment, we've seen it all and solved it all.



DIVISION C1

PREMIERSHIP LADDER										
	Team	Р	PTS	%	W	L	D	BYE	FOR	AGST
1	Sacred Heart OC	3	6	80.50	3	0	0	0	322	78
2	Prince Alfred OC	3	6	76.63	3	0	0	0	305	93
3	Port District	3	4	77.80	2	1	0	0	312	89
4	Golden Grove	3	4	69.13	2	1	0	0	318	142
5	Rostrevor OC	3	4	62.05	2	1	0	0	260	159
6	Payneham NU	3	2	48.84	1	2	0	0	211	221
7	Glenunga	3	2	44.69	1	2	0	0	198	245
8	St Peters OC	3	2	39,46	1	2	0	0	148	227
9	Salisbury North	3	0	13.29	0	3	0	0	69	450
10	Broadview	3	0	4.92	0	3	0	0	24	463

LEADING GOALKICKERS

	Player	Team	Games	Goals
1	Luke Bartlett	Prince Alfred OC	3	11
2	Angus Catt	Prince Alfred OC	3	10
3	Will Dalwood	Prince Alfred OC	3	9
4	Nathan Bonney	Golden Grove	3	9
5	Jackson Clonan	Golden Grove	3	8
6	Oliver Grandy	Payneham NU	3	8

THIS WEEKENDS MATCHES

C-GRADE MATCHES BEGIN AT 10:15 AM, UNLESS OTHERWISE NOTIFIED

Port District vs Golden Grove Sacred Heart OC vs Payneham NU Broadview vs Rostrevor OC Salisbury North vs Prince Alfred OC St Peters OC vs Glenunga Largs Reserve Mitchell Park Oval Broadview Oval Salisbury North Oval St Peters College



South Australian ADELAIDE Footballer Magazine - Your weekly BIBLE of South Australian Football

THE SOUTH AUSTRALIAN

SOUTH AUSTRALIA'S PREMIER FOOTBALL PUBLICATIONS

ADVERTISING SUPER SPECIAL ADVERTISE FOR ONLY \$6 PER WEEK IN OUR MAGAZINES

PHONE LUKE ON 0404 846 412 AND MENTION 'SAF SPECIAL'



0402 964 477

Your Vegas perience without



DRIVING WITH CONFIDENCE

Servicing Adelaide's North, Eastern and Western Suburbs, Barossa Valley & Adelaide Plains

> Licensing Program Auto Driving Lessons Flexible Lesson Times Experienced instructor

BOOK NOW



DIVISION 1 THE EUNAL SCOREBOARD

Payneham NU St Peters OC 8.3-51 13.20-98

Payneham NU

Goal Kickers: Harrison Viney 3, Tom Wagner 2, Tom Luhrs 1, Joseph Cristancig 1, Brad McKenzie 1 Best Players: Anthony Giannini, Harrison Viney, Joseph Cristancig, Tom Wagner, Nicholas Kelly St Peters OC Goal Kickers: Tye Bedford 4, Nic Michaels 2, Jonnie Read 2, Henry Nelligan 2, Malachy Carruthers 1, Lachie De Cesare 1, Jesse McKinnon 1 Best Players: Malachy Carruthers, Tye Bedford, Edward Weeks, Henry Nelligan, Lachie De Cesare

Port District Broadview

19.13-127 5.5-35

Port District

Goal Kickers: Scott Lycett 5, Louis Sharrad 3, Sam Gray 2, Harry Dwyer 2, Alex Dienhoff 2, Jack Firns 2, Kenneth Karpany 1, Logan Rose 1, Zak Rose 1 Best Players: Nash Haynes, Cooper Gaffney, Sam Gray, Harry Dwyer, Louis Sharrad Broadview Goal Kickers: Cooper O'Leary 1, Darcy Modra 1, James Langley 1, Matthew Beard 1, Pj Carlin 1 Best Players: Hamish Ralph, Tyler McKenzie, Ben Manning, Jaxzen Wilson, Henry Turner

Prince Alfred OC	12.6-78
Rostrevor OC	12.7-79

Prince Alfred OC

Goal Kickers: James Bentley 3, Joshua Garrels 2, Hugo Kelly 1, Will Schmidt 1, Craig Pitt 1, Ned McHenry 1, Mitchell Dean 1, Oliver Clarke 1, Archie Perks 1

Best Players: Will Schmidt, Hayden Jolly, Oliver Clarke, Tom Sumner, Tom Bromley Rostrevor OC

Goal Kickers: Xavier Tranfa 2, Jett Boxer 2, Stefan Lanzoni 1, Matthew Dnistriansky 1, Beau Baldwin 1, Tullio De Matteis 1, Thomas Bradford 1, Joshua Shute 1, Thomas McCormack 1, Finn Wakelin 1

Best Players: Xavier Tranfa, Joshua Shute, Will Mead, James Butterworth, Charles Kemp

Gle	nur	iga		
Sal	isb	urv	No	rth

8.13-61 12.11-83

Glenunga

Goal Kickers: Abaina Davis 3, Harry Prosser 1, Cormac Dwyer 1, Michael Mcmahon 1, Thomas Byun 1, Mitchell Marini 1 Best Players: Jesse Temme, Jordan Opperman, Mitchell Marini, Declan Fahey, Jaymes Tragakis Salisbury North

Goal Kickers: Jake Wagner 2, Domenico Costanzo 2, Brodie Wagner 1, Jacob Russo 1, Jordan O'Brien 1, Adam Deakin 1, Tyson Richard 1, Tyrell Hocking 1, Anthony Hellebaut 1, Jake Holland 1

Best Players: Jacob Russo, Adam Deakin, Todd Peirce, Murray Bastick, Jacob Fisher

Golden Grove Sacred Heart OC 10.8-68 11.6-72

Golden Grove

Goal Kickers: Jed Banwell 2, Liam Verity 2, Mitchell Slater 2, Lachlan Pascoe 2, Jake Pitman 1, Connor Dodd 1 Best Players: Aidan Thatcher, Ryan Xanthopoulos, Joshua Glenn, Tom Robinson, Jake Pitman Sacred Heart OC

Goal Kickers: Tristan Carcuro 3, Conor Gluyas 3, Henry McAuliffe 2, Bradley Noble 1, Hunter Window 1, Lachlan Peter 1 Best Players: Bradley Agnew, Ben Moroney, Hunter Window, Beau McRae, Bradley Noble

Ready to help you celebrate winners in 2025





SINCE 1985 TROPHIES, AWARDS AND MEDALS

56 Prospect Road Prospect SA 5082 Ph: 7070 1111

Proudly Australian Owned & Operated



alphatrophies.com.au

DIVISION 1 Reserves THE EINAL SCOREBOARD

Payneham NU St Peters OC 3.6-24 10.12-72

Payneham NU

Goal Kickers: Max Barilla 2, Matthew Altomare 1

Best Players: Brett Ancell, Max Allan, Thomas Mercurio, Matthew Altomare, Max Barilla St Peters OC Goal Kickers: Charles Silcock 3, Lucas Di Sotto 2, Christian Maios 2, Ed Colley 1, Hamish Allan 1, Owen Kalic 1

Best Players: Ed Colley, Owen Kalic, David Grant, Lucas Di Sotto, Charles Silcock

Port District	9.11-65
Broadview	8.3-51

Port District

Goal Kickers: Oliver Siney 2, Will Noblet 2, Archie Kretschmer 1, Isaiah Gallacher 1, Ben Beswick 1, Oskar Kilpatrick 1, Jack Kretschmer 1

Best Players: Oskar Kilpatrick, Archie Kretschmer, Hudson Angove, Dominic Denton, Jordan McKinnon Broadview

Goal Kickers: Angus Ralph 4, Jackson Hames 2, Caleb Jones 1, William Reid 1 Best Players: Chol Anyang, Jackson Hames, Joshua Taylor, Luke Hodby, Kobe Wilson

Prince Alfred OC	7.10-52
Rostrevor OC	9.5-59

Prince Alfred OC

Goal Kickers: Patrick Gatenby 2, Henry Goold 1, Mackenzie Darling 1, Jock Piper 1, Seb Parisi 1, Christopher Short 1 Best Players: Lucas Bernardi, Joe Howard, William Charlick, Winston Macgowan, Patrick Gatenby Rostrevor OC

Goal Kickers: Luca Stepic 4, Ryan Lymn 1, jackson thomas 1, Julius Piro 1, Peter Vorrasi 1, Zac Searle 1 Best Players: Elliott Murada, Ryan Lymn, jackson thomas, Luca Stepic, Max Aufderheide

Glenunga	9.10-64
Salisbury North	8.6-54

Glenunga

Goal Kickers: Daniel Thompson 3, Ben Scott 2, Eli Anders 1, Owen Montgomery 1, William Cibich 1, Christian Mason 1 Best Players: Daniel Thompson, Will Davies, Ben Scott, Dylan Smith, Tom Butterworth Salisbury North

Goal Kickers: Isaiah Nettle 2, Bradley Hood 2, Matthew Hood 2, Stephen Drainer 1, Nick Pape 1

8.9-57

9.11-65

Best Players: Nick Pape, Isaiah Nettle, Stephen Drainer, Kane McPhedran, Tresore Ndolimana

Golden Grove Sacred Heart OC

Golden Grove

Goal Kickers: Joel Horskins 2, Joshua Buck 1, Daniel Hewitt 1, Joel O'Hara 1, Harry Kowal 1, Zachary Hooker 1, Charles Ashcroft 1 Best Players: Nicholas Collins, Joshua Buck, Dylan Pilkington, Luke Scott, Alexander Booth Sacred Heart OC

Goal Kickers: Jacob Owens 4, Hamish Dunkin 2, Oscar Lovelock 1, Domenic Vizzari 1, Charlie McAuliffe 1 Best Players: Charlie McAuliffe, Bryn Carmody, Maxwell Underwood, William Stevens, Matthew Laverty





SA Family-owned business operating for 20 years now. We cater to the services below, where we tailor your needs to suit your requirements and budget. Call us today to discuss how we can help you, for your home or business

Network cabling and certification on all data products
Optical fibre cabling systems
Security & Access control
CCTV systems – for the home and business
MATV systems – for the home and business
Nurse call systems





www.mrcomms.com.au



10/100/100

eth1

eth0

sales@mrcomms.com.au

THE SOUTH AUSTRALIAN F®®TBALLER

DIVISION 1

THE SOUTH AUSTRALIAN F®®TBALLER



PAYNEHAM NU ST PETERS OC

PLAYED AT - PAYNEHAM OVAL



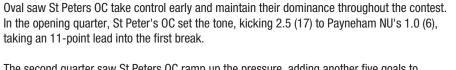
QUARTER BY QUARTER SCORES

First Quarter Second Quarter **Third Quarter** Fourth Quarter

St Peters OC 2.5 (17) v Payneham NU 1.0 (6) leading by 11 points St Peters OC 7.9 (51) v Payneham NU 2.1 (13) leading by 38 points St Peters OC 12.14 (86) v Payneham NU 5.2 (32) leading by 54 points St Peters OC 13.20 (98) v Payneham NU 8.3 (51) leading by 47 points







The match between ninth placed Payneham NU and third placed St Peters OC at Payneham

The second quarter saw St Peters OC ramp up the pressure, adding another five goals to stretch their lead. By halftime, they led 7.9 (51) to Payneham NU's 2.1 (13), a 38-point margin. After the main break, Payneham NU began to fight back, finding more of the ball and lifting their scoring rate. However, St Peter's OC still managed to extend their lead slightly, with the scores at 12.14 (86) to 5.2 (32) at three-quarter time, leading by 54 points.

In the final guarter, Payneham NU continued to show some spirit, finishing with 8.3 (51), but the damage had already been done. St Peter's OC added another goal and several behinds to seal a comfortable win, finishing 13.20 (98) to 8.3 (51), claiming victory by 47 points. It was a strong four-guarter performance from St Peters OC, highlighted by their consistent scoring and defensive pressure across the ground.

BEST PLAYERS

Best players for Payneham NU included Anthony Giannini, Harrison Viney, Joseph Cristancig, Tom Wagner, and Nicholas Kelly. For St Peters OC, standout players were Malachy Carruthers, Tye Bedford, Edward Weeks, Henry Nelligan, and Lachie De Cesare.

GOAL SCORERS

Goal scorers for Payneham NU were Harrison Viney, Tom Wagner, Tom Luhrs, Joseph Cristancig, and Brad McKenzie. While for St Peters OC, goal scorers included Tye Bedford, Nic Michaels, Jonnie Read, Henry Nelligan, Malachy Carruthers, Lachie De Cesare, and Jesse McKinnon.





Made in **Australia** for Australian conditions by Australians

Wesbeam is Australia's only home-grown manufacturer and supplier of LVL and LVL I-joists. We are the only LVL supplier that can trace the timber it uses which means that we're in control of the whole process.

The only Australian LVL and LVL I-Joist manufacturer. Engineered in Australia to be longer and stronger.





our homegrown LVL

Get your Wesbeam products today from Bunnings, K&B Timber, Timco Timber, Flinders, Bianco or any local timber hardware store!











DIVISION 1

THE SOUTH AUSTRALIAN **F**



PORT DISTRICT BROADVIEW

PLAYED AT - LARGS RESERVES



Port District 4.2 (26) v Broadview 0.0 (0) leading by 26 points Port District 9.4 (58) v Broadview 1.3 (9) leading by 49 points Port District 13.11 (89) v Broadview 4.4 (28) leading by 61 points Port District 19.13 (127) v Broadview 5.5 (35) leading by 92 points Fourth Quarter











Port District and Broadview went head-to-head in a game where 2 played 10 at Largs Reserve, with Port District dominating from the outset and never looking back.

In the first quarter, Port District came out firing, piling on 4.2 (26) while keeping Broadview scoreless. It was a commanding start that set the tone for the rest of the match. The second quarter saw Port District continue their relentless pressure, adding another five goals to extend their lead to 9.4 (58) at halftime. Broadview managed to get on the scoreboard with 1.3 (9), but they trailed by a massive 49 points at the main break.

In the third term, Broadview showed some signs of life, slotting three goals to bring their total to 4.4 (28). However, Port District were in complete control, kicking 4.7 in the guarter to extend their lead to 13.11 (89), a 61-point margin heading into the final change.

The final quarter was more of the same, with Port District putting the game beyond doubt. They added six more goals to finish on 19.13 (127), while Broadview could only manage one more goal, finishing on 5.5 (35). It was a dominant performance from Port District, who controlled the match from start to finish and came away with a resounding 92-point victory.

BEST PLAYERS

The best players for Port District were Nash Haynes, Cooper Gaffney, Sam Gray, Harry Dwyer, and Louis Sharrad. For Broadview, standout players included Hamish Ralph, Tyler McKenzie, Ben Manning, Jaxzen Wilson, and Henry Turner.

GOAL SCORERS

Goal scorers for Port District included Scott Lycett, Louis Sharrad, Sam Gray, Harry Dwyer, Alex Dienhoff, Jack Firns, Kenneth Karpany, Logan Rose, and Zak Rose. Broadview's goal scorers were Cooper O'Leary, Darcy Modra, James Langley, Matthew Beard, and Pi Carlin.







Tap into our trusted network for a steady stream of business growth opportunities. Register your company for future work today!

Visit yourtradiefinder.com.au or call Brenton 0452 485 943









DIVISION 1

THE SOUTH AUSTRALIAN



PRINCE ALFRED OC ROSTREVOR OC

PLAYED AT - PARK 9

QUARTER BY QUARTER SCORES

First Quarter Second Quarter Third Quarter Fourth Quarter Rostrevor OC 3.3 (21) v Prince Alfred OC 3.1 (19) leading by 2 points Prince Alfred OC 7.2 (44) v Rostrevor OC 4.4 (28) leading by 16 points Prince Alfred OC 10.5 (65) v Rostrevor OC 7.5 (47) leading by 18 points Rostrevor OC 12.7 (79) v Prince Alfred OC 12.6 (78) leading by 1 points

Prince Alfred OC and Rostrevor OC played out a thrilling contest at Park 9, with the match going down to the wire and ending in a dramatic one-point draw, concluding with Rostrevor moving into 6th on the ladder while Prince Alfred OC fall to 4. In the first quarter, both teams came out with intensity, trading goals early. Rostrevor OC edged ahead slightly, scoring 3.3 (21) to Prince Alfred OC's 3.1 (19), taking a narrow 2-point lead into the first break.







The second quarter saw Prince Alfred OC hit their stride. They added four goals and one behind to take control of the game, moving to 7.2 (44), while holding Rostrevor OC to just one goal and one behind for the term. At halftime, Prince Alfred OC had built a solid 16-point lead. Rostrevor OC responded after the break, lifting their work rate and applying more scoreboard pressure. They added three goals and a behind in the third quarter, but Prince Alfred OC kept their noses in front, kicking 3.3 for the term to take a 65 to 47 lead into the final change—a margin of 18 points.

The final quarter was a heart-stopper. Rostrevor OC surged home, slamming on 5.2 to Prince Alfred OC's 2.1. The late charge brought the scores level at the final siren, with Prince Alfred OC finishing on 12.6 (78) and Rostrevor OC on 12.7 (79). In a tense conclusion, Rostrevor OC managed to snatch a one-point victory after trailing for most of the day.

BEST PLAYERS

Best players for Prince Alfred OC were Will Schmidt, Hayden Jolly, Oliver Clarke, Tom Sumner, and Tom Bromley, while Xavier Tranfa, Joshua Shute, Will Mead, James Butterworth, and Charles Kemp stood out for Rostrevor OC.

GOAL SCORERS

Goal scorers for Prince Alfred OC included James Bentley, Joshua Garrels, Hugo Kelly, Will Schmidt, Craig Pitt, Ned McHenry, Mitchell Dean, Oliver Clarke, and Archie Perks. Rostrevor OC's goal scorers were Xavier Tranfa, Jett Boxer, Stefan Lanzoni, Matthew Dnistriansky, Beau Baldwin, Tullio De Matteis, Thomas Bradford, Joshua Shute, Thomas McCormack, and Finn Wakelin.



COLUMN TO A



DIVISION 1

THE SOUTH AUSTRALIAN



GLENUNGA SALISBURY NORTH

PLAYED AT - WEBB OVAL

QUARTER BY QUARTER SCORES

First Quarter Second Quarter Third Quarter Fourth Quarter Salisbury North 2.5 (17) v Glenunga 2.3 (15) leading by 2 points Glenunga 5.5 (35) v Salisbury North 4.7 (31) leading by 4 points Glenunga 8.11 (59) v Salisbury North 6.9 (45) leading by 14 points Salisbury North 12.11 (83) v Glenunga 8.13 (61) leading by 22 points











The struggling number 8 side, Glenunga, and middle of the ladder, Salisbury North, clashed in a hard-fought encounter at Webb Oval, with momentum shifting multiple times throughout the afternoon before Salisbury North stormed home to take the win.

In the opening quarter, both teams came out evenly matched, trading goals early. Salisbury North edged ahead with a slightly more accurate effort in front of goal, finishing the term with 2.5 (17) to Glenunga's 2.3 (15), leading by 2 points. The second quarter saw Glenunga lift their intensity, particularly around the contest. They kicked three straight goals to wrestle back the momentum, while Salisbury North managed just one major for the term. Glenunga entered halftime with a 4-point advantage, leading 5.5 (35) to 4.7 (31). After the main break, Glenunga looked to extend their lead, adding 3.6 in the third quarter, but inaccuracy prevented them from pulling away. Salisbury North added two goals and two behinds of their own, trailing by 14 points at the final change with the scoreboard reading Glenunga 8.11 (59) to Salisbury North 6.9 (45).

However, the final quarter belonged entirely to Salisbury North. With renewed energy and attacking intent, they piled on six unanswered goals, overwhelming Glenunga, who managed just two behinds for the term. Salisbury North's powerful finish saw them run out 22-point winners, with a final score of 12.11 (83) to Glenunga's 8.13 (61)

BEST PLAYERS

Best players for Glenunga were Jesse Temme, Jordan Opperman, Mitchell Marini, Declan Fahey, and Jaymes Tragakis. For Salisbury North, standouts were Jacob Russo, Adam Deakin, Todd Peirce, Murray Bastick, and Jacob Fisher.

GOAL SCORERS

Goal kickers for Glenunga included Abaina Davis, Harry Prosser, Cormac Dwyer, Michael McMahon, Thomas Byun, and Mitchell Marini. On the other side, Salisbury North's goal scorers were Jake Wagner, Domenico Costanzo, Brodie Wagner, Jacob Russo, Jordan O'Brien, Adam Deakin, Tyson Richard, Tyrell Hocking, Anthony Hellebaut, and Jake Holland.









DIVISION 1

THE SOUTH AUSTRALIAN



1975

GOLDEN GROVE SACRED HEART OC

PLAYED AT - HARPERS FIELD

QUARTER BY QUARTER SCORES

First Quarter Second Quarter Third Quarter Fourth Quarter

Golden Grove 5.3 (33) v Sacred Heart OC 5.1 (31) leading by 2 points
Golden Grove 8.3 (51) v Sacred Heart OC 6.2 (38) leading by 13 points
Golden Grove 9.4 (58) v Sacred Heart OC 6.4 (40) leading by 18 points
Sacred Heart OC 11.6 (72) v Golden Grove 10.8 (68) leading by 4 points

Underdogs, Golden Grove, put on a good show against league leaders, Sacred Heart OC, as they went head-to-head in a thrilling encounter that kept fans on edge until the final siren. The first quarter set the tone for an even contest, with both sides trading blows early. Golden Grove edged ahead with five goals straight before Sacred Heart responded with a strong finish to the quarter. At the first break, Golden Grove led narrowly, 5.3 (33) to 5.1 (31), holding a slim 2-point advantage.

In the second quarter, Golden Grove gained the upper hand. They added three goals without registering a behind, while Sacred Heart was restricted to just one goal. The clean finishing from Golden Grove saw them stretch the lead to 13 points at halftime, with the scoreboard reading 8.3 (51) to 6.2 (38). The third term was a grind as both sides tightened defensively. Scoring became harder, but Golden Grove managed to add just one goal and a behind. Sacred Heart struggled to make inroads, only adding two points for the quarter. Golden Grove entered the final change ahead 9.4 (58) to 6.4 (40), holding an 18-point buffer.

But the final quarter turned the match on its head. Sacred Heart OC surged home with a dominant display, piling on five goals and two behinds while restricting Golden Grove to just one goal and four behinds. The momentum shift was decisive, and Sacred Heart snatched victory from the jaws of defeat with a four-point win, 11.6 (72) to 10.8 (68). It was a dramatic finish to a tightly contested match, with Sacred Heart's final-quarter brilliance proving the difference.

BEST PLAYERS

Best players for Golden Grove were Aidan Thatcher, Ryan Xanthopoulos, Joshua Glenn, Tom Robinson, and Jake Pitman, while Bradley Agnew, Ben Moroney, Hunter Window, Beau McRae, and Bradley Noble stood out for Sacred Heart OC.

GOAL SCORERS

Goal scorers for Golden Grove included Jed Banwell, Liam Verity, Mitchell Slater, Lachlan Pascoe, Jake Pitman, and Connor Dodd. Sacred Heart OC's goal scorers were Tristan Carcuro, Conor Gluyas, Henry McAuliffe, Bradley Noble, Hunter Window, and Lachlan Peter.











WE WONT MISS THE MARK

With access to a wide range of insurance covers, let MGA keep you ahead of the game with sourcing and comparing policies.



• Property • Business • Motor • Strata • Marine

- Livestock Farm Crop General Liability
- Management Liability
 Professional Indemnity
- Crime Cyber Liability + many more risks covered

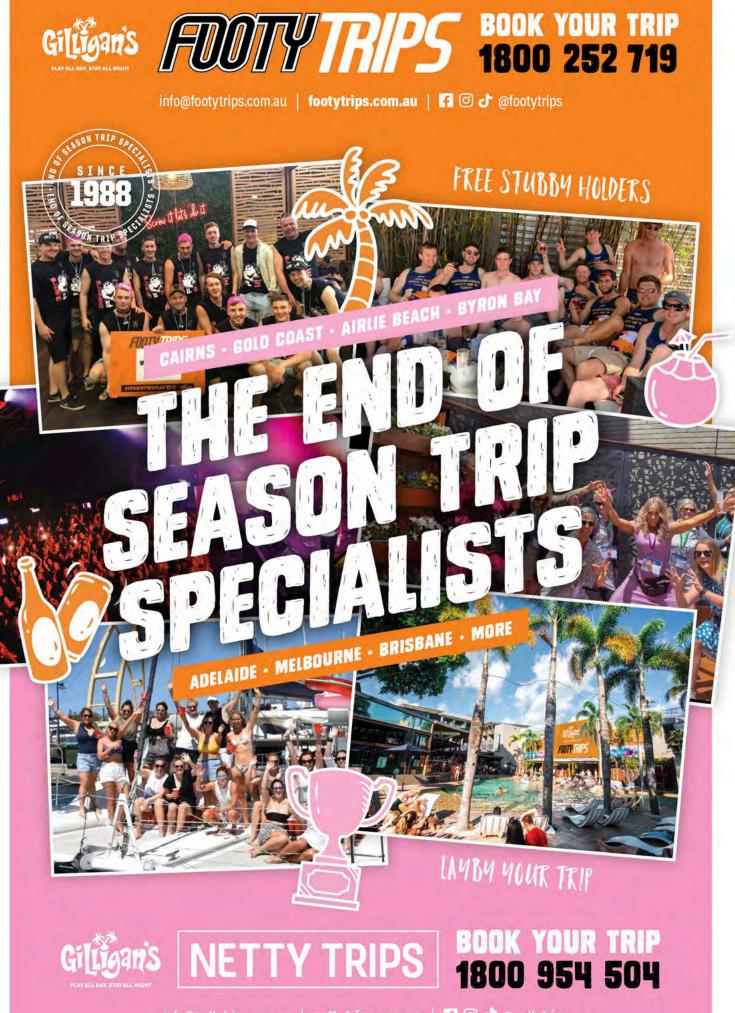
MGA Offices Australia wide

www.mga.com

MGA Insurance Brokers Pty Ltd ABN: 29 008 096 277 AFSL: 244601



STANDING BY YOU



info@nettytrips.com.au | nettytrips.com.au | 🖪 🖸 🕹 @nettytrips

PREMIERSHIP LADDER

	Team	Р	PTS	%	W	L	D	BYE	FOR	AGST
1	Athelstone	3	6	69.79	3	0	0	0	275	119
2	Goodwood Saints	3	6	67.00	3	0	0	0	335	165
3	Tea Tree Gully	3	4	58.04	2	1	0	0	231	167
4	Henley	3	4	53.75	2	1	0	0	222	191
5	Flinders Park	3	2	49.21	1	2	0	0	189	195
6	Old Ignatians	3	2	43.63	1	2	0	0	216	279
7	Modbury	3	2	42.41	1	2	0	0	179	243
8	Adelaide University	3	2	39.55	1	2	0	0	161	246
9	Brighton Bombers	3	2	36.42	1	2	0	0	157	274
10	Lockleys	3	0	42.45	0	3	0	0	242	328

LEADING GOALKICKERS

	Player	Team	Games	Goals
1	Macx Teague	Flinders Park	3	8
2	Tom Pillion	Henley	3	8
3	Tyler Harris	Goodwood Saints	3	8
4	Caleb Barton	Athelstone	3	8
5	Zac Earl	Goodwood Saints	3	8
6	Josh Altus	Goodwood Saints	3	7
7	Jake West	Modbury	3	7
8	Brodie Latham	Tea Tree Gully	3	7
9	Marc Elliott	Brighton Bombers	2	7
10	Quinn Spencer	Old Ignatians	3	6

THIS WEEKENDS MATCHES

A-GRADE MATCHES BEGIN AT 2:15 PM AND B-GRADE MATCHES BEGIN AT 12:15 PM UNLESS OTHERWISE NOTIFIED

Flinders Park vs Tea Tree Gully Henley vs Adelaide University Athelstone vs Lockleys Brighton Bombers vs Goodwood Saints Old Ignatians vs Modbury

FOLLOW US ON

SOCIAL MEDIA

Payneham Oval Henley Memorial Oval Max Amber Sportsfield Brighton Oval Park 25

in

O

THE SOUTH AUSTRALIAN FOOTBALLER SOUTH AUSTRALIA'S PREMIER FOOTBALL FOOTBALL FOOTBALL PUBLICATIONS SUPER SPECIAL ADVERTISE FOR ONLY \$6 PER WEEK

PHONE LUKE ON 0404 846 412 AND MENTION 'SAF SPECIAL'

South Australian ADELAIDE Footballer Magazine - Your weekly BIBLE of South Australian Football

f

DIVISION 2 Reserves

PREMIERSHIP LADDER

	Team	Р	PTS	%	W	L	D	BYE	FOR	AGST
1	Goodwood Saints	3	6	77.92	3	0	0	0	300	85
2	Flinders Park	3	6	65.10	3	0	0	0	222	119
3	Henley	3	4	70.09	2	1	0	0	225	96
4	Athelstone	3	4	59.89	2	1	0	0	236	158
5	Old Ignatians	3	4	56.81	2	1	0	0	246	187
6	Tea Tree Gully	3	2	51.38	1	2	0	0	204	193
7	Modbury	3	2	48.44	1	2	0	0	171	182
8	Brighton Bombers	3	2	33.93	1	2	0	0	131	255
9	Adelaide University	3	0	26.75	0	3	0	0	103	282
10	Lockleys	3	0	16.30	0	3	0	0	68	349

LEADING GOALKICKERS

	Player	Team	Games	Goals
1	Nash Klemm	Goodwood Saints	3	12
2	Dylan Fry	Henley	3	10
3	Ben Stevens	Old Ignatians	2	10
4	Nathan Richards	Athelstone	2	10
5	Anthony Laudato	Flinders Park	3	7
6	Darren Mitchell	Modbury	3	7
7	Lachlan Ryan	Goodwood Saints	3	7
8	Jordan Gadaleta	Brighton Bombers	3	6
9	Cody Siebert	Flinders Park	3	5
10	Damien Cooper	Tea Tree Gully	3	5

THE SOUTH AUSTRALIAN **F**

SOUTH **AUSTRALIA'S** PREMIER FOOTBALL PUBLICATIONS **COVERING ALL FOOTBALL ACROSS SOUTH AUSTRALIA**

SEE YOUR TEAM HYPNOTISED!

HILARIOUS COMEDY HYPNOSIS SHOWS FOR FOOTBALL CLUBS THIS SEASON

2025 FNC PACKAGE INCLUDES:

75 MINUTE SHOW

(FUN, ALL AGES & MIND BLOWING ENTERTAINMENT FOR THE ENTIRE COMMUNITY)

MARKETING BUNDLE (POSTER DESIGN + FB EVENT BANNER + TICKET/FLYER DESIGN)

AV REQUIREMENTS (MICROPHONE + STAGE SPEAKERS + CROWD SPEAKERS + MIXER)

ENQUIRE NOW TO SECURE YOUR DATE 0482 090 808





DIVISION C2

PREMIERSHIP LADDER

	Team	Р	PTS	%	W	L	D	BYE	FOR	AGST
1	Goodwood Saints	3	6	68.51	3	0	0	0	259	119
2	Tea Tree Gully	3	6	63.89	3	0	0	0	200	113
3	Flinders Park	3	4	73.38	2	1	0	0	273	99
4	Modbury	3	4	66.74	2	1	0	0	285	142
5	Henley	3	4	58.43	2	1	0	0	232	165
6	Old Ignatians	3	4	55.30	2	1	0	0	193	156
7	Athelstone	3	2	62.22	1	2	0	0	196	119
8	Lockleys	3	0	28.63	0	3	0	0	124	309
9	Adelaide University	3	0	23.78	0	3	0	0	78	250
10	Brighton Bombers	3	0	12.29	0	3	0	0	60	428

LEADING GOALKICKERS

	Player	Team	Games	Goals
1	Dylan Bingos	Modbury	2	18
2	Jack Carter	Goodwood Saints	3	16
3	Daniel Wilksch	Henley	3	13
4	David Reardon	Flinders Park	3	12
5	Blake Jarman	Flinders Park	3	7
6	Jake Grubb	Tea Tree Gully	2	7

THIS WEEKENDS MATCHES

C-GRADE MATCHES BEGIN AT 10:15 AM. UNLESS OTHERWISE NOTIFIED

Flinders Park vs Tea Tree Gully Henley vs Adelaide University Athelstone vs Lockleys Brighton Bombers vs Goodwood Saints Old Ignatians vs Modbury

Flinders Park Henley Memorial Oval Max Amber Sportsfield Brighton Oval Park 25

THE SOUTH AUSTRALIAN **FOOTBALLER**

SOUTH AUSTRALIA'S PREMIER FOOTBALL PUBLICATIONS

// D) // d (2) d (3) (// (C) SPE 5 2 ONLY ^{\$}6 PER WEEK IN OUR MAGAZINES

PHONE LUKE ON 0404 846 412 **AND MENTION 'SAF SPECIAL'**





> Thinking of a new scoreboard for your Club?

Would you love to lift the appearance & functionality of your existing scoreboard?

How about simplifying game-day and linking your scoreboard to Playeo?

>

>

>

Do you need professional Game-Day scoreboard support for your volunteers?

If so, click YES for more detail ...we do cricket too!

www.solid.com.au

DIVISION 2 THE EINAL SCOREBOARD

Lockleys 9.11-65 17.10-112 Henley Lockleys Goal Kickers: Ethan Kelsey 2, Ben Haren 1, Bowen Hosking 1, Jye Cockrum 1, Lachlan McDonald 1, Matt Leigh 1, Jackson Ritter 1, Matthew McDonough 1 Best Players: Mitchell Lorincz, Zak Godlevsky, Angus Poole, Bowen Hosking, Luke Terry Henley Goal Kickers: Patrick Toole 3, Patrick Hillard 3, Dane McFarlane 2, Tom Pillion 2, Adam Carroll 2, Brett Harland 2, William Blair 1, Izaac Niemann 1, Luke Young 1 Best Players: William Blair, Kane Sherlock, Tom Pillion, Sam Liambis, Patrick Toole 11.13-79 Flinders Park **Brighton Bombers** 9.10-64 **Flinders Park** Goal Kickers: Josh Gericke 2, Daniel Blythe 2, Macx Teague 2, Chad Comitogianni 1, Nik Seccafien 1, Nic Schwarz 1, Luke Thompson 1, Nathan Hinter 1 Best Players: Myles Warmington, Lachlan Fairall, Nic Schwarz, Nik Seccafien, Josh Gericke **Brighton Bombers** Goal Kickers: Marc Elliott 5, Jake Tarca 3, Alexander Book 1 Best Players: Chris Broadbent, Marc Elliott, Jake Tarca, Tom Dermody, Bradley Bryant 5 9-39 Modbury **Goodwood Saints** 18.13-121 Modbury Goal Kickers: Jake West 2, Marcus Kightley 1, Joshua Miller 1, Nathan Maunder 1 Best Players: Carlos Buccini, Kyle McNaughton, Darcy Pisani, Nathan Maunder, Tim Davey **Goodwood Saints** Goal Kickers: Zac Earl 4, Josh Altus 3, Oliver Johnson 2, Kaine Stevens 2, Tyson Clements 2, Joshua Goodwin 2, Charlie McArthur 1, Joel Stevens 1, Jade Cleeland 1 Best Players: Oliver Johnson, Kaine Stevens, Charlie McArthur, Joshua Goodwin, Josh Altus 10.5-65 Adelaide University 8.13-61 **Old Ignatians Adelaide University Goal Kickers: Brodie Borg 1** Best Players: Nathaniel Forby, Russell Jensen, William Ballard, Harrison Dallimore, Harry Curtin **Old Ignatians** Goal Kickers: Darcy Emerson 2, Will Ferrari 2, Nebraska Wilkie 2, Thomas Ryan 1, Quinn Spencer 1 Best Players: William McCarthy, Carl Hodges, William Nayda, Jack Manson, Tim Bigg 5.15-45 **Tea Tree Gully** Athelstone 10.9-69 **Tea Tree Gully** Goal Kickers: Brodie Latham 3, Peter Persinos 1, Noah Hyde 1 Best Players: Dylan Weaver, Zak McKay, James White, Blake Penney, Noah Hyde Athelstone Goal Kickers: Caleb Barton 3, Daniel Cluse 1, Sam Tarca 1, Mitchell Dickeson 1, Jed Russell 1, Dominic Sangermano 1, Luke Rander 1, Jack Mozuras 1 Best Players: Aaron Stewart, Mitchell Grigg, Jack Mozuras, Cormack O'Reilly, Jed Russell

Complete Plan Management Services



DIVISION 2 Reserves THE EINAL SCOREBOARD

3.3-21 Locklevs 17.23-125 **Henley** Locklevs **Goal Kickers: Carl Mickan 2, Richie Graham 1** Best Players: Ryan McAulay, Matt Johns, Shaun Crowell, Maxwell Davidson, Hudson McAulay Henley Goal Kickers: Dylan Fry 6, Jordan Chandler 2, James Redden 2, Harry Teasdale 1, Samuel Janetzki 1, Will Ashton 1, Lyndon Williamson 1, Liam Harding 1, Jake Emmett 1, Ben Rogers 1, Daniel Nicotra 1 Best Players: Reuben Norton-Hayes, Daniel Nicotra, Will Ashton, Dylan Fry, Ben Rogers 17.10-112 Flinders Park 6.6-42 **Brighton Bombers Flinders Park** Goal Kickers: Oscar Pearce 4, Anthony Laudato 4, Dash Hawley 2, Cody Siebert 2, Jaydn Haley 1, Zac Cruse 1, Jack Baum 1, Javier Camacho 1, Archer Pertzel 1 Best Players: Kooper Pethers, Kodey Hansen, Mitchell Kennedy, Izak Richards, Christian Minchenberg **Brighton Bombers** Goal Kickers: Jordan Gadaleta 2, Joshua Barnes 1, Ethan McAneney 1, Kur Apul 1, Mathew Chalk 1 Best Players: Joshua Barnes, Josh Tierney, Moxon Kelly, Ethan McAneney, Jack Francis 5.12-42 Modbury 14.8-92 **Goodwood Saints** Modbury Goal Kickers: Brayden Shaw 2, Darren Mitchell 2, Dylan Bingos 1 Best Players: William Sanders, Brodie Strudwick, Trent Harrison, Cody Minervini, Private player **Goodwood Saints** Goal Kickers: Nash Klemm 5, Lachlan Rvan 5, Jedd Rvan 1, Rvan Langcake 1, Lucas Hughes 1, Simon Wong 1 Best Players: Ned Oldham, Lachlan Ryan, Noah Grzyb, Finn McArdle, Nash Klemm 5.5-35 Adelaide University 14.7-91 **Old Ignatians Adelaide University** Goal Kickers: Tom Moorhouse 2, Ben Disher 2, Oscar Wilson 1 Best Players: Rory Hackett, Hugh Winterfield, Ben Disher, Rory Switajewski, Charles Dadds **Old Ignatians** Goal Kickers: Ben Stevens 4, Nick Miller 2, Nicholas Fereday 2, Matt Van Der Hoeven 2, Charlie Maxwell 1, Louis Whitford 1, Hugo Black 1, Francesco Lupoi 1 Best Players: Nicholas Fereday, Louis Whitford, Max Kelly, Hugo Black, William Casey 9.5-59 **Tea Tree Gully** 14.8-92 **Athelstone Tea Tree Gully** Goal Kickers: Lee Tape 2, Damien Cooper 1, Dillon Wilson 1, Anthony Fedele 1, Bailey Hume 1, Zac Kessner 1, Jake Grubb 1, **Thomas Tacono 1** Best Players: Ashley Tucker, Anthony Fedele, Thomas Tacono, Joshua Gauci, Damien Cooper Athelstone Goal Kickers: Nathan Richards 5, Lewis McDonald 3, Michael Gabrielli 2, Adam Casburn 1, Ryan Mortimer 1, Ryan Penna 1, Pelle Biancardi 1

Best Players: Luke Tomaselli, Errol Wood, Lewis Mcdonald, Nathan Richards, Pelle Biancardi



admerch.com.au

Call UsEmail Us1300 237 467enquiries@admerch.com.au





GENUINE ACCESS. REAL COMFORT. PERSONALISED SERVICE.

WE OFFER:

✓ Domestic Flights

✓ Accommodation

✓ Event Tickets

Morey's Sports & Music Tours understand your passion for live sport and music. Book now and let us assist with your travel requirements!

CONTACT US

.

www.moreystours.com.au

💿 🕑 travel@moreystours.com.au

THE SOUTH AUSTRALIAN



LOCKLEYS Henley

PLAYED AT - LOCKLEYS OVAL

QUARTER BY QUARTER SCORES

First Quarter Second Quarter Third Quarter Fourth Quarter

Henley 6.4 (40) v Lockleys 0.4 (4) leading by 36 points
Henley 8.8 (56) v Lockleys 3.4 (22) leading by 34 points
Henley 12.9 (81) v Lockleys 7.7 (49) leading by 32 points
Henley 17.10 (112) v Lockleys 9.11 (65) leading by 47 points











Bottom of the table, Lockleys and number 4 ranked, Henley, faced off in a one-sided clash that saw Henley dominate from start to finish. The opening quarter was all Henley, who came out firing with six goals and four behinds to Lockleys' four behinds. Henley's early intensity and accuracy gave them a commanding 36-point lead at quarter time, 6.4 (40) to 0.4 (4).

In the second quarter, Lockleys began to find some rhythm, managing to score three goals straight. However, Henley continued to control the match, adding another two goals and four behinds. At halftime, Henley maintained a strong lead, 8.8 (56) to 3.4 (22), up by 34 points. Lockleys showed some resistance in the third quarter, kicking four goals and three behinds in their most productive term. But Henley answered with four goals of their own to keep the margin intact. Heading into the final quarter, Henley led 12.9 (81) to 7.7 (49), ahead by 32 points.

The final term saw Henley stamp their authority on the game, piling on five goals and a behind while restricting Lockleys to just two goals and four behinds. The final score read Henley 17.10 (112) to Lockleys 9.11 (65), a dominant 47-point win for Henley. Henley's strong start and consistent pressure throughout the match proved too much for Lockleys, who struggled to recover from their goalless first quarter.

BEST PLAYERS

Best players for Lockleys were Mitchell Lorincz, Zak Godlevsky, Angus Poole, Bowen Hosking, and Luke Terry, while William Blair, Kane Sherlock, Tom Pillion, Sam Liambis, and Patrick Toole stood out for Henley.

GOAL SCORERS

Goal scorers for Lockleys included Ethan Kelsey, Ben Haren, Bowen Hosking, Jye Cockrum, Lachlan McDonald, Matt Leigh, Jackson Ritter, and Matthew McDonough. Henley's goal scorers were Patrick Toole, Patrick Hillard, Dane McFarlane, Tom Pillion, Adam Carroll, Brett Harland, William Blair, Izaac Niemann, and Luke Young.



free in-home consultation

0428 000 990





THE SOUTH AUSTRALIAN F®®TBALLER

DIVISION 2

THE SOUTH AUSTRALIAN F®®TBALLER



FLINDERS PARK BRIGHTON BOMBERS

Flinders Park and the Brighton Bombers went head-to-head in a battle between 5 and 9 on the ladder, in a compelling contest that saw momentum shift throughout the match. In the opening quarter, it was Brighton who struck first and with more impact, kicking 4.5 (29) to Flinders

Flinders Park responded in the second quarter, lifting their intensity and finding the scoreboard more consistently. They booted three goals and three behinds for the term, cutting into Brighton's lead. At halftime, the Bombers still held the advantage, but it had narrowed to 18

PLAYED AT - FLINDERS PARK OVAL

Park's 1.3 (9), taking an early 20-point lead and showing strong intent.

points, with the scores at Brighton 7.6 (48) to Flinders Park 4.6 (30).

QUARTER BY QUARTER SCORES

First Quarter Third Quarter Fourth Quarter

Brighton Bombers 4.5 (29) v Flinders Park 1.3 (9) leading by 20 points Second Quarter Brighton Bombers 7.6 (48) v Flinders Park 4.6 (30) leading by 18 points Brighton Bombers 8.7 (55) v Flinders Park 7.9 (51) leading by 4 points Flinders Park 11.13 (79) v Brighton Bombers 9.10 (64) leading by 15 points





The third guarter saw Flinders Park continue their resurgence. With a solid effort across the ground, they outscored Brighton and brought the game back within reach. Brighton only managed one goal for the quarter, while Flinders Park kicked three goals and three behinds to trail by just 4 points going into the final term, 8.7 (55) to 7.9 (51).

The final guarter belonged entirely to Flinders Park. They overran the Bombers with four goals and four behinds, while restricting Brighton to just one goal and three behinds. Flinders Park's strong finish sealed a come-from-behind victory, taking the win 11.13 (79) to Brighton Bombers 9.10 (64), a 15-point turnaround triumph.

BEST PLAYERS

Best players for Flinders Park were Myles Warmington, Lachlan Fairall, Nic Schwarz, Nik Seccafien, and Josh Gericke, while Chris Broadbent, Marc Elliott, Jake Tarca, Tom Dermody, and Bradley Bryant stood out for Brighton Bombers.

GOAL SCORERS

Goal scorers for Flinders Park included Josh Gericke, Daniel Blythe, Macx Teague, Chad Comitogianni, Nik Seccafien, Nic Schwarz, Luke Thompson, and Nathan Hinter. Brighton Bombers' goal scorers were Marc Elliott, Jake Tarca, and Alexander Book.

E BARNS FINANCE stevebarnsfinance.com.au



Home Loans
 First Home Buyers
 Refinance
 Investments
 Car Loans



HELPING YOU KICK GOALS OFF THE FIELD

Steve Barns Finance is a local SA small business focused on helping you achieve your home ownership dreams. Talk to your local mortgage professional today.

Call: 0408 756 486 Email: steve@stevebarnsfinance.com.au











THE SOUTH AUSTRALIAN



MODBURY GOODWOOD SAINTS

PLAYED AT - MODBURY OVAL

QUARTER BY QUARTER SCORES

First Quarter Second Quarter Third Quarter Fourth Quarter Goodwood Saints 9.2 (56) v Modbury 0.3 (3) leading by 53 points Goodwood Saints 12.4 (76) v Modbury 2.4 (16) leading by 60 points Goodwood Saints 14.11 (95) v Modbury 2.5 (17) leading by 78 points Goodwood Saints 18.13 (121) v Modbury 5.9 (39) leading by 82 points

The number 7 ranked, Modbury, hosted the second top, Goodwood Saints, in what turned out to be a one-sided affair, with the Saints asserting dominance from the opening bounce. In the first quarter, Goodwood Saints came out firing, piling on nine goals to none. They completely overran Modbury early, with the scoreboard reading 9.2 (56) to 0.3 (3), giving the Saints a commanding 53-point lead at quarter time. Modbury showed some signs of life in the second quarter, managing to register two goals.

However, the Saints continued their strong form, adding another three goals to stretch their lead even further. At halftime, the Saints were in control with a 60-point lead—12.4 (76) to 2.4 (16). The third quarter followed a similar pattern, with Goodwood Saints continuing to apply scoreboard pressure while Modbury struggled to convert. The Saints added another two goals and seven behinds, taking the margin out to 78 points with the scores at 14.11 (95) to 2.5 (17) heading into the final change.

In the last quarter, Modbury managed to salvage some pride, kicking three goals and four behinds, their best quarter of the match. But the Saints weren't done yet—they finished with another four goals and two behinds to seal a dominant win. The final scores read Goodwood Saints 18.13 (121) to Modbury 5.9 (39), a resounding 82-point victory for the visitors. Goodwood Saints' performance was clinical, and they never gave Modbury a chance to gain momentum at any stage of the contest.

BEST PLAYERS

Best players for Modbury were Carlos Buccini, Kyle McNaughton, Darcy Pisani, Nathan Maunder, and Tim Davey, while Oliver Johnson, Kaine Stevens, Charlie McArthur, Joshua Goodwin, and Josh Altus stood out for Goodwood Saints.

GOAL SCORERS

Goal scorers for Modbury included Jake West, Marcus Kightley, Joshua Miller, and Nathan Maunder. Goodwood Saints' goal scorers were Zac Earl, Josh Altus, Oliver Johnson, Kaine Stevens, Tyson Clements, Joshua Goodwin, Charlie McArthur, Joel Stevens, and Jade Cleeland.



















THE SOUTH AUSTRALIAN



ADELAIDE UNIVERSITY OLD IGNATIANS



PLAYED AT - PARK 12 UNIVERSITY OVAL

QUARTER BY QUARTER SCORES

First Quarter Second Quarter Third Quarter Fourth Quarter

Old Ignatians 4.6 (30) v Adelaide University 1.1 (7) leading by 23 points Old Ignatians 5.7 (37) v Adelaide University 4.3 (27) leading by 10 points Adelaide University 9.3 (57) v Old Ignatians 7.9 (51) leading by 6 points Adelaide University 10.5 (65) v Old Ignatians 8.13 (61) leading by 4 points

In a battle of 8 vs 6, Adelaide University and Old Ignatians fought it out in a thrilling contest that went down to the wire, with the game unfolding dramatically across four quarters. In the opening quarter, it was Old Ignatians who set the tone early. They dominated possession and capitalised on their chances, kicking 4.6 (30) to Adelaide University's 1.1 (7), giving them a 23-point lead at the first break.

The second quarter saw Adelaide University respond strongly. They lifted their intensity and worked their way back into the game, outscoring Old Ignatians three goals to one. By halftime, they had cut the deficit to just 10 points, with the scoreboard reading Old Ignatians 5.7 (37) to Adelaide University 4.3 (27). The third term was all about Adelaide University. Playing with confidence and momentum, they surged ahead with a five-goal quarter while restricting Old Ignatians to just two majors. By the end of the third quarter, Adelaide University had claimed a 6-point lead, with scores at 9.3 (57) to 7.9 (51).

The final quarter was a tense and low-scoring affair. Both teams had opportunities, but Adelaide University managed to edge slightly ahead with a goal and two behinds, while Old Ignatians added four behinds. In the end, it was Adelaide University who held on to record a hard-fought victory, winning 10.5 (65) to 8.13 (61). The match was a testament to resilience and momentum swings, with Adelaide University clawing their way back from a slow start to claim an impressive win.

BEST PLAYERS

Best players for Adelaide University were Nathaniel Forby, Russell Jensen, William Ballard, Harrison Dallimore, and Harry Curtin, while William McCarthy, Carl Hodges, William Nayda, Jack Manson, and Tim Bigg stood out for Old Ignatians.

GOAL SCORERS

Goal scorer for Adelaide University was Brodie Borg. Old Ignatians' goal scorers were Darcy Emerson, Will Ferrari, Nebraska Wilkie, Thomas Ryan, and Quinn Spencer.

















THE SOUTH AUSTRALIAN



TEA TREE GULLY ATHELSTONE

PLAYED AT - PERTARINGA OVAL

QUARTER BY QUARTER SCORES

First Quarter Second Quarter Third Quarter Fourth Quarter

Athelstone 5.2 (32) v Tea Tree Gully 0.4 (4) leading by 28 points Athelstone 6.4 (40) v Tea Tree Gully 2.7 (19) leading by 21 points Athelstone 8.9 (57) v Tea Tree Gully 3.8 (26) leading by 31 points Athelstone 10.9 (69) v Tea Tree Gully 5.15 (45) leading by 24 points

Tea Tree Gully and Athelstone battled in a contest between 3 and 1 on the ladder in a game that showcased Athelstone's early dominance and Tea Tree Gully's effort to claw back into the game. The opening quarter saw Athelstone come out firing, making the most of their opportunities in front of goal. They kicked 5.2 (32) to Tea Tree Gully's 0.4 (4), taking a commanding 28-point lead at the first break.

In the second quarter, Tea Tree Gully began to settle and find some rhythm, adding two goals and three behinds to their tally. However, Athelstone maintained control, adding one goal and two behinds to hold onto the lead. At halftime, Athelstone were ahead 6.4 (40) to Tea Tree Gully's 2.7 (19), a 21-point margin.

The third term saw both sides add to their scores, but Athelstone continued to keep Tea Tree Gully at bay. With two more goals and five behinds, Athelstone extended their lead to 31 points by the final change, with the scoreboard reading 8.9 (57) to 3.8 (26).

In the last quarter, Tea Tree Gully showed some late fight, managing two goals and seven behinds. However, their inaccuracy in front of goal proved costly, and Athelstone added another two goals to secure the win. The final score was Athelstone 10.9 (69) to Tea Tree Gully 5.15 (45), with Athelstone running out 24-point winners.

BEST PLAYERS

Best players for Tea Tree Gully were Dylan Weaver, Zak McKay, James White, Blake Penney, and Noah Hyde, while Aaron Stewart, Mitchell Grigg, Jack Mozuras, Cormack O'Reilly, and Jed Russell stood out for Athelstone.

GOAL SCORERS


Goal scorers for Tea Tree Gully were Brodie Latham, Peter Persinos, and Noah Hyde. Athelstone's goal scorers included Caleb Barton, Daniel Cluse, Sam Tarca, Mitchell Dickeson, Jed Russell, Dominic Sangermano, Luke Rander, and Jack Mozuras.

SUPPORTS OFFERED

- IN HOME SUPPORT
- -INTENSE SUPPORTS
- TRANSPORT

ndk

- -TRAUMA PRACTITIONER
- -DOMESTIC & GARDENING ASSISTANCE





RAINBOW_HOLLOW@OUTLOOK.COM WWW.RAINBOW-HOLLOW.COM

R VALUES ERSITY - RESPECT HUMAN ERENCES WITHOUT QUESTION. CT - SHOW REGARD FOR THE NOS, WISHES, OR RIGHTS OF

COLLABORATION - A TRUE PARTNERSHIP OR UNION; THE ACT OF ACHIEVING SOMETHING TOGETHER.

TOGETHER. INCLUSIVITY- THE PRACTICE OF PROVIDING EQUAL ACCESS TO OPPORTUNITIES AND RESOURCES FOR PEOPLE WHO MIGHT OTHERWISE BE EXCLUDED OR MARGINALISED.















OFFICE: 0494335784

Hotels | Schools | Shopping Centres | Child Care Centres | Offices | Work Shops | & More



CINDERELLA'S COMMERCIAL CLEANING

Supporting Local Footy for decades South Australian Juniors, Women's & Men's Leagues!



CALL NOW (08) 8271 6677



Office Cleaning



Antiviral Disinfection



High Pressure Cleaning



Stripping and Sealing

Our commercial cleaning services are always designed around your company's particular janitorial needs.

www.cinderellas.com.au

We offer a free no obligation quote. Register your enquiry today.

PREMIERSHIP LADDER

	Team	Р	PTS	%	W	L	D	BYE	FOR	AGST
1	Kilburn	3	4	69.81	2	1	0	0	377	163
2	Edwardstown	3	4	59.20	2	1	0	0	267	184
3	Pembroke OS	3	4	51.72	2	1	0	0	210	196
4	Westminster OS	3	4	50.98	2	1	0	0	234	225
5	PHOS Camden	3	4	50.58	2	1	0	0	217	212
6	North Haven	3	4	48.51	2	1	0	0	196	208
7	Unley Mercedes Jets	3	2	53.66	1	2	0	0	256	221
8	Scotch OC	3	2	46.66	1	2	0	0	210	240
9	Seaton Ramblers	3	2	40.34	1	2	0	0	188	278
10	Hope Valley	3	0	29.19	0	3	0	0	160	388

LEADING GOALKICKERS

	Player	Team	Games	Goals
1	Jake Sutcliffe	Unley Mercedes Jets	2	12
2	Benjamin Wiles	Kilburn	3	11
3	Riley Shepherdson	Edwardstown	2	10
4	Michael Howson	Kilburn	3	9
5	Andrew Coombe	Scotch OC	3	9
6	Josh Holliday	Edwardstown	3	8
7	Corey Solly	Kilburn	3	8
8	Domenico Barilla	Kilburn	3	8
9	Olly Sellen	PHOS Camden	3	8
10	Nicholas Leck	Westminster OS	3	8

THIS WEEKENDS MATCHES

A-GRADE MATCHES BEGIN AT 2:15 PM AND B-GRADE MATCHES BEGIN AT 12:15 PM UNLESS OTHERWISE NOTIFIED

Hope Valley vs Seaton Ramblers Kilburn vs Westminster OS Scotch OC vs PHOS Camden Edwardstown vs North Haven Pembroke OS vs Unley Mercedes Jets

FOLLOW US ON

SOCIAL MEDIA

Hope Valley Sporting Club Blair Athol Reserve Scotch College Oval Edwardstown Oval Haslam Oval

in

O

THE SOUTH AUSTRALIAN FOOTBALLER SOUTH AUSTRALIA'S PREMIER FOOTBALL FOOTBALL PUBLICATIONS ADVERTISE SUPER SPECIAL ADVERTISE FOR ONLY 6 PER EVELOR ONLY 6 PER EVELOR OUT MACAZINES PHONE LUKE ON O404 846 412 AND MENTION 'SAF SPECIAL'

South Australian ADELAIDE Footballer Magazine - Your weekly BIBLE of South Australian Football

f



PREMIERSHIP LADDER

	Team	Р	PTS	%	W	L	D	BYE	FOR	AGST
1	Scotch OC	3	6	74.34	3	0	0	0	284	98
2	PHOS Camden	3	6	63.70	3	0	0	0	265	151
3	Westminster OS	3	6	61.31	3	0	0	0	187	118
4	Edwardstown	3	4	65.88	2	1	0	0	282	146
5	Kilburn	3	4	59.53	2	1	0	0	231	157
6	Pembroke OS	3	2	55.25	1	2	0	0	205	166
7	Unley Mercedes Jets	3	2	52.90	1	2	0	0	182	162
8	Seaton Ramblers	3	0	28.52	0	3	0	0	91	228
9	North Haven	3	0	27.74	0	3	0	0	96	250
10	Hope Valley	3	0	15.36	0	3	0	0	77	424

LEADING GOALKICKERS

	Player	Team	Games	Goals
1	Harry Parker	Edwardstown	3	17
2	Elijah Baker	Scotch OC	2	8
3	Scott Young	Kilburn	2	8
4	Thomas Freeman	Scotch OC	2	7
5	Jayden Frankenfeld	PHOS Camden	3	6
6	Levi Brown	PHOS Camden	2	6
7	Matthew Weckert	Westminster OS	2	6
8	Tyson Matthews	Pembroke OS	3	5
9	Nicholas Dessmann	Edwardstown	3	5
10	Patrick O'Dea	PHOS Camden	2	5

THE SOUTH AUSTRALIAN

SOUTH AUSTRALIA'S PREMIER FOOTBALL PUBLICATIONS COVERING ALL FOOTBALL ACROSS SOUTH AUSTRALIA



T U R K E Y F L A T VINEYARDS BAROSSA VALLEY IS YOUR CLUB LOOKING FOR A FUNDRAISING OPPORTUNITY?

Contact Steve to discuss opportunities 0885632851 | info@turkeyflat.com.au WWW.TURKEYFLAT.COM.AU

DIVISION C3

PREMIERSHIP LADDER										
	Team	Р	PTS	%	W	L	D	BYE	FOR	AGST
1	PHOS Camden	3	6	90.14	3	0	0	0	439	48
2	Pembroke OS	3	6	74.06	3	0	0	0	257	90
3	Scotch OC	3	4	59.56	2	1	0	0	271	184
4	Edwardstown	3	4	55.31	2	1	0	0	203	164
5	Kilburn	3	4	50.33	2	1	0	0	224	221
6	Seaton Ramblers	3	2	46.76	1	2	0	0	159	181
7	Westminster OS	3	2	45.18	1	2	0	0	150	182
8	Unley Mercedes Jets	3	2	22.07	1	2	0	0	83	293
9	Hope Valley	3	0	32.25	0	3	0	0	169	355
10	North Haven	3	0	26.06	0	3	0	0	129	366

LEADING GOALKICKERS

	Player	Team	Games	Goals
1	Sam Williams	PHOS Camden	3	18
2	Will Papatolis	PHOS Camden	3	15
3	Jason Goss	Edwardstown	3	11
4	Colby Whitbourne	Scotch OC	3	10
5	Leigh Forrest	North Haven	3	8
6	Matthew Moore	Kilburn	2	8

THIS WEEKENDS MATCHES

C-GRADE MATCHES BEGIN AT 10:15 AM, UNLESS OTHERWISE NOTIFIED

Hope Valley vs Seaton Ramblers Kilburn vs Westminster OS Scotch OC vs PHOS Camden Edwardstown vs North Haven Pembroke OS vs Unley Mercedes Jets Hope Valley Sporting Club Blair Athol Reserve Scotch College Oval Edwardstown Oval Haslam Oval



PRESSURE CLEANING SOLAR PANEL CLEANING GUTTER CLEANING SPECIALISING PRESSURE CLEANING OF NETBALL

AND TENNIS COURTS

powerwashpro.com.au TERRY@POWERWASHPRO.COM.AU

South Australian ADELAIDE Footballer Magazine - Your weekly BIBLE of South Australian Football

THE SOUTH AUSTRALIAN FOOTBALLER SOUTH AUSTRALIA'S PREMIER FOOTBALL PUBLICATIONS

SUPER SPECIAL ADVERTISE FOR ONLY \$6 PER WEEK IN OUR MAGAZINES

PHONE LUKE ON 0404 846 412 AND MENTION 'SAF SPECIAL'

BEFORE

AFTER -

Customer Service: 7070 1111

Ready to help you celebrate winners in 2025



SINCE 1985 TROPHIES, AWARDS AND MEDALS

56 Prospect Road Prospect SA 5082 Ph: 7070 1111

Proudly Australian Owned & Operated alphatrophies.com.au



DIVISION 3 THE EUNAL SCOREBOARD

PHOS	Camden
Kilbur	'n

11.15-81 11.11-77

PHOS Camden

Goal Kickers: Olly Sellen 4, Austin Forbes 1, Declan Walshaw 1, Eric Rigney 1, Kynan Dunn 1, Frankie Wanganeen 1, Fraser Smith 1, Kallan Bevan 1

Best Players: Jock van Kempen, Austin Forbes, Jake Pavia-Amato, Olly Sellen, Kallan Bevan

Kilburn

Goal Kickers: Domenico Barilla 3, Benjamin Wiles 2, Corey Solly 2, Raymond Hedland 1, Jayden Davison 1, Marcus Linsen 1, Michael Howson 1

Best Players: Jayden Davison, Noah Algate, Kyle Parks, Benjamin Wiles, Kobe Vanzetta

Hope Valley Edwardstown 11.9-75 18.11-119

> 13.16-94 9.8-62

Hope Valley

Goal Kickers: Jaggah Lambropoulos 3, Jamie Van Kessel 2, William Hurley 2, Benjamin Carabott 1, James Taylor 1, Izaac Palma 1, Brodie Packer 1

Best Players: Benjamin Carabott, Mabil Ajak, James Taylor, Jaggah Lambropoulos, Izaac Palma Edwardstown

Goal Kickers: Riley Shepherdson 7, Josh Holliday 3, Ned Parr 2, Harry Plews 2, Harrison Knights 2, Jack Horgan 1, Joshua Holyoak 1

Best Players: Zachary Chapman, Joshua Holyoak, Riley Shepherdson, Zac Spilsbury, Harry Plews

Pemb	oke	0S
North	Have	n

Pembroke OS

Goal Kickers: Tom Duffy 5, Nicholas Dinham 3, Will Kennett 3, Zachary Slade 1, Jack Green 1, Jonathan Duffy 1 Best Players: Tom Duffy, Tully Kennett, Max Read, Will Kennett, Archie Richardson North Haven

Goal Kickers: Gibson Turner 2, Jamie Solly 2, Jayden Oneill 2, Kyran Dixon 1, Blake McDonough 1, Lindsay Thomas 1 Best Players: Mark Rowe, Bradley Traeger, Leon Ong, Ethan Deale, Jay J Johns

Westminster OS	15.7-97
Unley Mercedes Jets	15.6-96

Westminster OS

Goal Kickers: -

Best Players: Riley Drum, Thomas Tape, Kurtis Phillips, Harrison Lienert, Thomas Edwards Unley Mercedes Jets Goal Kickers: Jake Sutcliffe 5, Cameron Armiento 2, Michael Khabbaz 1, Ethan Miller 1, Patrick Case 1, Jake Hinkley 1,

Andrew Khabbaz 1, Fergus Kempe 1, Tom Rumbelow 1, Jordan Newton 1

Best Players: Mitch Duval, Lachie Fox, Jackson Baker, Fergus Kempe, Sam Ploenges



DIVISION 3 Reserves THE EINAL SCOREBOARD

PHOS Camden Kilburn	10.10-70 7.9-51
PHOS Camden	
	wn 4, Jayden Frankenfeld 3, Mitch Robertson 1, Zak Atkin 1, Mitchell Parker 1 McCabe, Jordan Roberts, Jayden Frankenfeld, Zak Atkin, Tallan Dunn
Goal Kickers: Luke Wil	lson 2, Cameron Carbine 2, Lachlan Nickson 1, Tyrese Nettle 1, Jack O'Connor 1 wn, Zac Perrie, Luke Wilson, Kyle Polkinghorne, Lachlan Nickson
Hope Valley Edwardstown	4.0-24 24.20-164
Hope Valley	enfield O. Jackson Mindle d. Turan Dama d
	enfield 2, Jackson Wintle 1, Tyson Payne 1 isser, Chris Moran, william heritage, Logan Gaston, Tyson Payne
Goal Kickers: Harry Pa	rker 11, Nicholas Dessmann 3, Josh Beckham 2, Liam Rathman 2, Peter Raptis 2, Bradley Knowles 1, npbell 1, Samuel Hurley 1
	rker, Josh Beckham, Henry Martinella, Max Kite, Samuel Hurley 15.13-103
North Haven	2.4-16
	unders 4, Tyson Matthews 3, Tom Evans 2, Samuel Gecz 2, Darcy McRostie 1, Sebastian Wilckens 1,
Armando lannunzio 1, Best Players: Tyson Ma	Oscar Switala 1 atthews, Darcy McRostie, Luke Lovelock, Lucas Saunders, Tom Reid
North Haven	
Goal Kickers: Austin Ur Best Players: Darnell B	mpnerston 2 Green, Austin Umpherston, Joshua Montgomery, Andrew Smithson, Ashton Maas
Westminster OS Unley Mercedes Jets	9.6-60 7.8-50
	binson 2, Carl Grosser 2, Matthew Weckert 2, Jayden Austin 1, Taylor Temby 1, Ty Baudewyns 1 ser, Jayden Austin, Henry Kittel, Ty Baudewyns, Matthew Weckert
Unley Mercedes Jets	
	Rayson 5, Josh Archer 1, Erik Smith 1 Rayson, Wassim Saad, Thomas Stewart, Lukman Larwood, Harry Faulkner
Seaton Ramblers Scotch OC	5.5-35 12.13-85
Seaton Ramblers	
	ichalowski 1, Tyler Carroll 1, Joseph Stevens 1, Michael Sabo 1, Josh Warren 1 tevens, Bailey Domanski, Josh Warren, Tyler Carroll, Syed Shah
Goal Kickers: Elijah Ba	ker 5, Louis Hutchinson 3, Cameron Robinson 2, Finn Williams 1, Campbell McLeod 1
Best Players: Louis Hut	tchinson, Elijah Baker, James Borg, Peter Michael Atsikbasis, Will Ireland
	Cinderella's
I EE .	





TURKEY FLAT VINEYARDS BAROSSA VALLEY

IS YOUR CLUB LOOKING FOR A FUNDRAISING OPPORTUNITY?



Turkey Flat Vineyards is situated in the Barossa Valley, we pride ourselves on crafting exceptional wines that embody the spirit and tradition of our historic vineyard, established in 1847. Whether you're seeking to enhance your club's events with our award-winning wines, looking to forge a partnership that aligns with our commitment to quality and community, or you just want to enjoy some wines yourself, Turkey Flat is here to meet your needs.

Contact Steve to discuss opportunities. email: info@turkeyflat.com.au 67 Bethany Road, Tanunda, Barossa Valley. call: 08 8563 2851 WWW.TURKEYFLAT.COM.AU



THE SOUTH AUSTRALIAN

DIVISION 3

THE SOUTH AUSTRALIAN



PHOS CAMDEN KILBURN

PLAYED AT - CAMDEN OVAL

QUARTER BY QUARTER SCORES

First Quarter Second Quarter Third Quarter Fourth Quarter

Kilburn 4.4 (28) v PHOS Camden 3.1 (19) leading by 9 points
 Kilburn 6.6 (42) v PHOS Camden 5.5 (35) leading by 7 points
 Kilburn 10.9 (69) v PHOS Camden 9.11 (65) leading by 4 points
 PHOS Camden 11.15 (81) v Kilburn 11.11 (77) leading by 4 points











Sitting in the middle of the ladder, PHOS Camden and top team Kilburn faced off in an exciting match that saw both teams go back and forth throughout the game, but it was PHOS Camden who came out on top in the end.

The first quarter was closely contested, with Kilburn just edging out PHOS Camden. Kilburn kicked 4.4 (28) while PHOS Camden managed 3.1 (19), leading by 9 points at the first break.

In the second quarter, PHOS Camden fought back and managed to close the gap. They scored 2.4 (16) in the second quarter, bringing their total to 5.5 (35). However, Kilburn was still in control, scoring 2.2 (12), bringing their score to 6.6 (42), and maintaining a 7-point lead heading into halftime.

The third quarter saw Kilburn extend their lead further with a strong performance. Kilburn scored 4.3 (27), while PHOS Camden could only add 4.6 (30) to their tally. With Kilburn's 10.9 (69) to PHOS Camden's 9.11 (65), they held a 4-point advantage heading into the final quarter.

In the final quarter, both teams were determined to finish strong. Kilburn sealed the victory with a solid 1.2 (8) in the last quarter, bringing their final score to 11.11 (77). Phos Camden, despite a strong effort, could only manage 2.4 (12), ending with a final score of 11.15 (81). Kilburn won the match by 4 points, 77 to 81, in a thrilling and hard-fought contest.

BEST PLAYERS

Best players for Phos Camden were Jock van Kempen, Austin Forbes, Jake Pavia-Amato, Olly Sellen, and Kallan Bevan, while Jayden Davison, Noah Algate, Kyle Parks, Benjamin Wiles, and Kobe Vanzetta stood out for Kilburn.

GOAL SCORERS

Goal scorers for Phos Camden included Olly Sellen, Austin Forbes, Declan Walshaw, Eric Rigney, Kynan Dunn, Frankie Wanganeen, Fraser Smith, and Kallan Bevan. Kilburn's goal scorers were Domenico Barilla, Benjamin Wiles, Corey Solly, Raymond Hedland, Jayden Davison, Marcus Linsen, and Michael Howson.



THE SOUTH AUSTRALIAN

DIVISION 3

THE SOUTH AUSTRALIAN



HOPE VALLEY EDWARDSTOWN

PLAYED AT - HOPE VALLEY SPORTING CLUB

QUARTER BY QUARTER SCORES



First QuarterHope Valley 6.1 (37) v Edwardstown 4.1 (25) leading by 12 pointsSecond QuarterEdwardstown 8.4 (52) v Hope Valley 6.4 (40) leading by 12 pointsThird QuarterEdwardstown 11.5 (71) v Hope Valley 9.7 (61) leading by 10 pointsFourth QuarterEdwardstown 18.11 (119) v Hope Valley 11.9 (75) leading by 44 points

In a thrilling contest at Hope Valley, the struggling home team battled it out against number 2 ranked Edwardstown in what would become a high-scoring affair.

The first quarter saw a fast start from Hope Valley, with the team leading by 12 points at the break. Hope Valley kicked 6.1 (37) while Edwardstown scored 4.1 (25), with the home side leading by 12 points heading into the second quarter.

Edwardstown responded strongly in the second quarter. They outscored Hope Valley by 27 points, kicking 4.3 (52) to Hope Valley's 0.3 (3). This gave Edwardstown a commanding 27-point lead at halftime, with the score at 8.4 (52) to Hope Valley's 6.4 (40).

Hope Valley fought back in the third quarter, adding 3.3 (21) to their tally, but Edwardstown was relentless. They continued their dominance, scoring 3.1 (19) to maintain a solid 10-point lead heading into the final break, with the score at 11.5 (71) to Hope Valley's 9.7 (61).

The final quarter was all Edwardstown, as they ran away with the game. They piled on 7.6 (48) while Hope Valley could only manage 2.2 (14). The final score was 18.11 (119) to Hope Valley's 11.9 (75), with Edwardstown securing a comfortable 44-point victory. Edwardstown's strong finish saw them power home for a commanding win, with Hope Valley putting up a solid fight but ultimately falling short.

BEST PLAYERS

Best players for Hope Valley were Benjamin Carabott, Mabil Ajak, James Taylor, Jaggah Lambropoulos, and Izaac Palma, while Zachary Chapman, Joshua Holyoak, Riley Shepherdson, Zac Spilsbury, and Harry Plews stood out for Edwardstown.

GOAL SCORERS

Goal scorers for Hope Valley included Jaggah Lambropoulos, Jamie Van Kessel, William Hurley, Benjamin Carabott, James Taylor, Izaac Palma, and Brodie Packer. Edwardstown's goal scorers were Riley Shepherdson, Josh Holliday, Ned Parr, Harry Plews, Harrison Knights, Jack Horgan, and Joshua Holyoak.



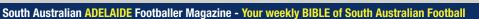






HE HUME&POOL CONTREMENSION WE BUILD THE BEST HOME & POOLS OUR PRIORITY. HAPPY CLIENTS.

www.hfhomepool.com.au



THE SOUTH AUSTRALIAN



PEMBROKE OS NORTH HAVEN

PLAYED AT - HASLAM OVAL

QUARTER BY QUARTER SCORES

First Quarter Second Quarter Third Quarter Fourth Quarter Pembroke OS 3.5 (23) v North Haven 2.0 (12) leading by 11 points
Pembroke OS 9.8 (62) v North Haven 4.3 (27) leading by 35 points
Pembroke OS 11.13 (79) v North Haven 5.6 (36) leading by 43 points
Pembroke OS 13.16 (94) v North Haven 9.8 (62) leading by 32 points

Pembroke OS and North Haven met at Pembroke Oval in a match between 3 and 6 in what turned out to be an entertaining contest.

In the first quarter, Pembroke OS started strong, kicking 3.5 (23) to North Haven's 2.0 (12). The lead was 11 points in favor of Pembroke OS at the first break.

The second quarter saw Pembroke OS build on their advantage, kicking 6.3 (39) while North Haven managed just 2.3 (15). Pembroke OS now had a 35-point lead at halftime, with the score reading 9.8 (62) to North Haven's 4.3 (27).

Pembroke OS continued to dominate in the third quarter, adding 2.5 (17) to their total. North Haven was able to add just 1.3 (9), and the margin grew to 43 points with Pembroke OS leading 11.13 (79) to North Haven's 5.6 (36) as the final quarter approached.

In the last quarter, North Haven came out firing, outscoring Pembroke OS with 4.2 (26) to 2.3 (15), but the gap was too wide to bridge. Pembroke OS ultimately held on to win with a final score of 13.16 (94) to North Haven's 9.8 (62), a 32-point victory. While North Haven fought hard in the final stages, Pembroke OS proved too strong, maintaining their lead throughout the match.

BEST PLAYERS

Best players for Pembroke OS were Tom Duffy, Tully Kennett, Max Read, Will Kennett, and Archie Richardson, while Mark Rowe, Bradley Traeger, Leon Ong, Ethan Deale, and Jay J Johns were standout performers for North Haven.

GOAL SCORERS

Goal scorers for Pembroke OS included Tom Duffy, Nicholas Dinham, Will Kennett, Zachary Slade, Jack Green, and Jonathan Duffy. North Haven's goal scorers were Gibson Turner, Jamie Solly, Jayden O'neill, Kyran Dixon, Blake McDonough, and Lindsay Thomas.



















THE SOUTH AUSTRALIAN FOOTBALLER

DIVISION 3

THE SOUTH AUSTRALIAN F



WESTMINSTER OS **UNLEY MERCEDES JETS**

PLAYED AT - GLANDORE OVAL RESERVE

QUARTER BY QUARTER SCORES

Fourth Quarter

Unley Mercedes Jets 5.1 (31) v Westminster OS 3.2 (20) leading by 11 points First Quarter Second Quarter Unley Mercedes Jets 8.4 (52) v Westminster OS 5.3 (33) leading by 19 points Unley Mercedes Jets 10.6 (66) v Westminster OS 9.5 (59) leading by 7 points **Third Quarter** Westminster OS 15.7 (97) v Unley Mercedes Jets 15.6 (96) leading by 1 points

In a thrilling encounter between the number 4 side, Westminster OS, and the number 7, Unley Mercedes Jets, at Westminster Oval, both teams battled hard in what turned out to be an intense contest.

In the first guarter, Unley Mercedes Jets made a strong start, kicking 5.1 (31) to Westminster OS's 3.2 (20), leading by 11 points at the first break.

The second quarter saw Westminster OS respond, adding 2.1 (13) to their total. However, Unley Mercedes Jets continued their strong play, adding 3.3 (21) and extending their lead to 19 points, with the halftime scores reading 8.4 (52) to Westminster OS's 5.3 (33).

The third quarter was competitive, with Westminster OS continuing to fight hard, adding 4.2 (26) to their score. Unley Mercedes Jets, however, maintained their advantage, adding 2.2 (14) to their total. The lead for Unley Mercedes Jets was 7 points at the final change, with the score standing at Unley Mercedes Jets 10.6 (66) to Westminster OS 9.5 (59).

In the final quarter, Unley Mercedes Jets surged ahead, outscoring Westminster OS with 5.0 (30) to 6.2 (38). Their dominant finish secured a 14-point victory, with the final score reading Unley Mercedes Jets 15.6 (96) to Westminster OS 15.7 (97). Despite a valiant effort from Westminster OS, Unley Mercedes Jets came out on top in a high-scoring and entertaining contest

BEST PLAYERS

Best players from Westminster OS were Riley Drum, Thomas Tape, Kurtis Phillips, Harrison Lienert, and Thomas Edwards. The Unley Mercedes Jets' best players were Mitch Duval, Lachie Fox, Jackson Baker, Fergus Kempe, and Sam Ploenges.

GOAL SCORERS

Goal kickers for Westminster OS were Riley Drum, Nicholas Leck, Kurtis Phillips, Connor Blackwell, Elliott Viles, and Frazer Goodes. For the Unley Mercedes Jets, goal scorers included Jake Sutcliffe, Cameron Armiento, Michael Khabbaz, Ethan Miller, Patrick Case, Jake Hinkley, Andrew Khabbaz, Fergus Kempe, Tom Rumbelow, and Jordan Newton.



















THE SOUTH AUSTRALIAN

DIVISION 3

THE SOUTH AUSTRALIAN



SEATON RAMBLERS SCOTCH OC

PLAYED AT - PEDLAR RESERVE

QUARTER BY QUARTER SCORES

First Quarter Second Quarter Third Quarter Fourth Quarter Scotch OC 5.0 (30) v Seaton Ramblers 2.1 (13) leading by 17 points Scotch OC 7.0 (42) v Seaton Ramblers 4.7 (31) leading by 11 points Seaton Ramblers 10.9 (69) v Scotch OC 10.2 (62) leading by 7 points Seaton Ramblers 14.11 (95) v Scotch OC 12.6 (78) leading by 17 points











In a thrilling contest between 8 and 9 on the ladder, Seaton Ramblers and Scotch OC went head to head at Seaton Oval with both teams put on a competitive display throughout the match.

The first quarter saw Scotch OC get off to a fast start, leading with 5.0 (30) to Seaton Ramblers' 2.1 (13), with Scotch OC holding a solid 17-point lead at the first break.

Seaton Ramblers came out strong in the second quarter, adding 2.6 (18) to their total, while Scotch OC scored 2.0 (12). Seaton Ramblers made significant inroads into the deficit, with Scotch OC still leading by just 11 points at halftime, 7.0 (42) to Seaton Ramblers' 4.7 (31).

The third quarter saw Seaton Ramblers continue their charge, kicking 6.2 (38) to Scotch OC's 3.2 (20), taking the lead for the first time in the game. At the final change, Seaton Ramblers were ahead 10.9 (69) to Scotch OC's 10.2 (62), leading by 7 points.

In the final quarter, Seaton Ramblers pushed further ahead, adding 4.2 (26) to their total, while Scotch OC could only manage 2.4 (16). Seaton Ramblers finished the game strong with a 14.11 (95) to Scotch OC's 12.6 (78), securing a 17-point victory. Despite a strong effort from Scotch OC, Seaton Ramblers' second-half surge proved to be the difference, with key players stepping up in crucial moments.

BEST PLAYERS

Best players for Seaton Ramblers were Mitchell Mead, Shane Harris, William Burrows, Tommy-Lee Russo, and Bryan Leahy, while Samuel Hargreaves, Max Nathan, Henry Francis, Joshua Doyle, and Archie Morgan stood out for Scotch OC.

GOAL SCORERS

Goal scorers for Seaton Ramblers included Shane Harris, Tommy-Lee Russo, Jaxon Paddick, Ryan Matz, and Mitchell Mead. Scotch OC's goal scorers were Andrew Coombe, Max Nathan, Max Marslen, Tom Fuss, Samuel Hargreaves, Eddie Bok, Nathan Houston, and Henry Francis.





ClubDucks

The Membership & Sponsorship management solution for clubs

Get your clubs sponsorship & membership ducks in a row!

Club Ducks, designed in Australia, is an affordable & powerful platform designed to take on the heavy lifting and navigate the complexities of sponsorship and membership management.

Club Ducks is equipped with features that enable clubs to streamline sponsorship and member acquisition, management, delivery, and renewal processes seamlessly.

Some Exciting features include

- Dedicated club dashboard
- · Sponsor delivery checklist with task reminders
- Generate professional sponsorship proposals
- Generate sponsorship agreements & invoices (including value in kind)
- Create sponsor target list
- Sponsorship asset matrix
- Sponsor tier level creator
- Auto share sponsor offers via your club social media
- Digital membership cards for members

Book your club demo visit www.clubducks.au

Testimonials

Andy Hood - SANFL Eagles	It's brilliant. It will make us more effective and most importantly give us the ability to service our partners well. We have been looking for a platform that is affordable and suits our needs and we have found it. You won't be disappointed"
Adam Keen - Hackham Hawks FC	I have been amazed at the quality of service and attention to detail provided. They went above and beyond, and the final product exceeded my expectations. I highly recommend their services to anyone looking for exceptional results."
Craig Blake - Sponsorship Coordinator Southern Football League	After looking into other sponsorship platforms, Club Ducks definitely leads the way in providing a professional and simple to use platform with exceptional after sales service."
Clubs SA - CEO, Peter Apostolopolous	What a great tool to help our member Clubs engage Sponsors, deliver on their commitments and retain their Sponsors long term. We encourage our Clubs SA members to reach out and learn more about Club Ducks
Mike Donkersley - Plympton FC	The way I see it, Clubs can't afford not to be using Club Ducks!

PREMIERSHIP LADDER

	Team	Р	PTS	%	W	L	D	BYE	FOR	AGST
1	Colonel Light Gardens	3	6	65.15	3	0	0	0	258	138
2	Walkerville	3	6	57.90	3	0	0	0	304	221
3	Morphettville Park	3	6	54.29	3	0	0	0	221	186
4	Gepps Cross	3	4	41.58	2	1	0	0	215	302
5	Plympton	3	2	58.44	1	2	0	0	270	192
6	Mitcham	3	2	57.59	1	2	0	0	311	229
7	Hectorville	3	2	49.34	1	2	0	0	189	194
8	Kenilworth	3	2	36.29	1	2	0	0	155	272
9	CBC OC	3	0	47.14	0	3	0	0	223	250
10	SMOSH West Lakes	3	0	32.76	0	3	0	0	154	316

LEADING GOALKICKERS

	Player	Team	Games	Goals
1	Maxwell Smyth	Mitcham	3	17
2	Harry Phelan	Plympton	3	13
3	Mitchell Hahn	Walkerville	3	10
4	Dominic Barry	Gepps Cross	3	10
5	Adam Brugioni	Colonel Light Gardens	3	9
6	Jack Mcdermott	Morphettville Park	3	9
7	Luke Paparella	Plympton	3	8
8	Lucas Spiniello	Mitcham	3	8
9	Jasper Clark	Morphettville Park	3	7
10	Liam Greber	CBC OC	3	6

THIS WEEKENDS MATCHES

A-GRADE MATCHES BEGIN AT 2:15 PM AND B-GRADE MATCHES BEGIN AT 12:15 PM **UNLESS OTHERWISE NOTIFIED**

SMOSH West Lakes vs Mitcham Walkerville vs Hectorville Kenilworth vs Plympton Gepps Cross vs Colonel Light Gardens Duncan Fraser Reserve **CBC OC vs Morphettville Park**


FOLLOW US ON

SOCIAL MEDIA

SMOSH West Lakes Football Club Walkerville Oval St **Marys Park** Park 15

in

O



MENTION 'SAF SPECIAL'

South Australian ADELAIDE Footballer Magazine - Your weekly BIBLE of South Australian Football

f

		Re	ser	ve	S	and the second			
	PRI	EMIE	RSHI	P L/	ADDE	R			
Team	Р	PTS	%	W	L	D	BYE	FOR	AGST
Colonel Light Gardens	3	6	70.94	3	0	0	0	337	138
Walkerville	3	6	68.20	3	0	0	0	221	103
Hectorville	3	4	73.36	2	1	0	0	303	110
Plympton	3	4	66.42	2	1	0	0	273	138
Mitcham	3	4	56.71	2	1	0	0	190	145
Kenilworth	3	2	44.94	1	2	0	0	169	207
Morphettville Park	3	2	42.92	1	2	0	0	179	238

33.33

34.81

16.23

1

0

0

2

3

3

0

0

0

0

0

0

DIVISION 4

LEADING GOALKICKERS

3

3

3

2

0

0

	Player	Team	Games	Goals
1	Paul McInerney	Colonel Light Gardens	3	24
2	Euan Fletcher	Hectorville	2	12
3	James Siemering	Kenilworth	3	10
4	Jack Donkersley	Plympton	3	8
5	Liam Palmer	Hectorville	3	8
6	Vivian Davey	Morphettville Park	2	7
7	Jeremy Dekok	Walkerville	2	7
8	Sam Prior	Mitcham	3	6
9	Jesse Johns	Plympton	3	6
10	Charlie Birnie	Colonel Light Gardens	3	5

THE SOUTH AUSTRALIAN

147

125

81

294

234

418

BLD - 340111

SOUTH AUSTRALIA'S PREMIER FOOTBALL PUBLICATIONS COVERING ALL FOOTBALL ACROSS SOUTH AUSTRALIA

NEED A NEW SHED? WE'VE GOT YOU COVERED

0490 086 295

8

9

10

Gepps Cross

CBC OC

SMOSH West Lakes



S&K SHEDS

RESIDENTIAL, COMMERCIAL, INDUSTRIAL

- Garages
- Residential Sheds
- Commercial & Industrial Sheds
- Farm & Agricultural

- ✓ Servicing all of SA
 ✓ Quality workmanship
 - ✓ Fast and efficient <u>builds</u>

 - ✓ Custom solutions available

sales@sksheds.com.au | www.sksheds.com.au

DIVISION C4

PREMIERSHIP LADDER

	Team	Р	PTS	%	W	L	D	BYE	FOR	AGST
1	Colonel Light Gardens	3	6	76.55	3	0	0	0	320	98
2	Hectorville	3	6	69.72	3	0	0	0	258	112
3	Walkerville	3	6	66.01	3	0	0	0	237	122
4	Plympton	3	4	75.25	2	1	0	0	365	120
5	Mitcham	3	4	46.83	2	1	0	0	148	168
6	SMOSH West Lakes	3	2	61.09	1	2	0	0	201	128
7	Gepps Cross	3	2	49.62	1	2	0	0	262	266
8	Morphettville Park	3	0	29.82	0	3	0	0	116	273
9	Kenilworth	3	0	13.03	0	2	0	0	46	307
10	CBC OC	3	0	12.05	0	3	0	0	57	416

LEADING GOALKICKERS

	Player	Team	Games	Goals
1	Giorgio Kastrappi	Plympton	2	14
2	Aaron Edwards	Colonel Light Gardens	3	13
3	Scott Balchin	Colonel Light Gardens	3	10
4	David Allocca	Gepps Cross	1	10
5	Thomas Stirling	Gepps Cross	3	9
6	Robert Wilde	Plympton	3	8

THIS WEEKENDS MATCHES

C-GRADE MATCHES BEGIN AT 10:15 AM, UNLESS OTHERWISE NOTIFIED

SMOSH West Lakes vs Mitcham Walkerville vs Hectorville Kenilworth vs Plympton **Gepps Cross vs Colonel Light Gardens CBC OC vs Morphettville Park**

SMOSH West Lakes Football Club Walkerville Oval **St Marys Park Duncan Fraser Reserve** Park 15



ONLY ^{\$}6 PER WEEK IN OUR MAGAZINES **PHONE LUKE ON**

0404 846 412 **AND MENTION 'SAF SPECIAL'**

THE SOUTH AUSTRALIAN

SOUTH AUSTRALIA'S PREMIER FOOTBALL PUBLICATIONS

ADVERTISING

SUPER SPECIAL

ADVERTISE FOR

FOOTBALLER

Thinking of selling your home?

WHY WAIT?

List with us between now & 31st July 2025 and receive FREE advertising (valued up to \$3,000)

Contact us for more information!

Salisbury | Munno Para | Gawler

Scan to book an appraisal





Decor Dreams HAHNDORF ART GALLERY GALLERY OPEN 49 Mount Barker Road, Hahndorf, SA

Phone: (08) 8121 4415

www.decordreams.com.au



DIVISION 4 THE EUNAL SCOREBOARD

Plympton	10.9-69
Walkerville	12.5-77
Plympton	
	lard 4, Jackson Davis 2, Luke Paparella 2, Nathan Caruso 1, Ben West 1 n, Declan Bayly, Jackson Davis, Brett Connor, Todd Paparella
Goal Kickers: Sean Kuersc	hner 3, Alek Kudra 2, James Searles 2, Michael Makris 1, Archer Schwarz 1, Makenzie Pickering 1,
Jeremy Dekok 1, Joel Dun Best Players: Alek Kudra, .	can 1 Jack Rowe, Noah Sims, Troy Docking, Jack McKay
Colonel Light Gardens SMOSH West Lakes	17.12-114 4.5-29
Colonel Light Gardens	
Tyler Borneman 1, Cooper	ni 4, Joel Tilbrook 3, Noah Hyde 2, Nicholas Patterson 2, Ben Hyde 1, Harrison Lang 1, Schultz 1, Lachlan Glazbrook 1, Jacob Forster 1 .achlan Glazbrook, Jack Tape, Tyler Borneman, Ben Hyde
Goal Kickers: Lyndon Parh	am 2, Brayden Cebulski 1, Private player 1 g, Josh Critchley, Jacob Spark, Angus Dayman, Jaiven Palmer
CBC OC	14.10-94
Gepps Cross	15.8-98
CBC OC	
Goal Kickers: Liam Greber Zachary Stroud 1, Samuel	5, Daniel Shepherdson 2, Sam Fulton 2, Jed Walker 1, Oliver Stenchlik 1, Sam Raymond 1,
	Benjamin Bronner, Liam Greber, Max Noblet, Zachary Stroud
	ry 4, Tyrone Milera 3, Lachlan Matthews vc 2, Jude Band 1, Robert Young 1, Ashley Dolling 1,
Samuel Schooley 1, Nathai	n Brice 1, Joseph Connelly 1 ner, Dominic Barry, Ashley Dolling, Tyrone Milera, Robert Young
Hectorville	5.14-44
Morphettville Park	10.7-67
Hectorville	
	1, Mitchell Llewellyn 1, Luke Broadbent 1, Joshua Brooks 1, Euan Fletcher 1
Best Players: Elijah McCap Morphettville Park	pin, Connor Kent, Jarryd Fisher, Joshua Brooks, Angus Turner
	nott 4, Liam Toohey 2, Brody Trembath 1, Jasper Clark 1, Harrison Cock 1, Anthony Jenkinson 1 Sam Walker, Michael Smith, Anthony Jenkinson, Benjamin Drogemuller
Mitcham	17.23-125
Kenilworth	5.5-35
Mitcham	
Patrick Newman 1, Stewar Best Players: Nicholas Coll	yth 4, Lucas Spiniello 3, Addison Burns 2, Liam Westdijk 2, Brayden Dalitz 1, Joshua Gray 1, t Lawson 1, Kyle Dalitz 1, Thomas Cromarty 1 lins, Patrick Newman, Thomas Cromarty, Lucas Spiniello, Kurtis Stringer
Kenilworth	mann O. James Deaven 1. Jacob Owen 1. Jky Masaythy 1
Best Players: Lochie Hall,	mann 2, James Deegan 1, Jesse Owen 1, Jhy Mccarthy 1 Joel Smith, James Deegan, Daniel Evans, Aaron Eckermann
	TRADIES WANTED
TRADIE FINDER	

Tap into our trusted network for a steady stream of business growth opportunities. Register your company for future work today!

Visit yourtradiefinder.com.au or call Brenton 0452 485 943

LAUNCHING



DIVISION 4 Reserves THE FINAL SCOREBOARD

Plympton Walkerville 5.7-37 12.6-78

> 5-47 .9-123

Plympton

Goal Kickers: Jake Seadon 2, Jesse Johns 1, Sebastian Braim 1, Taylan Ryan 1 Best Players: Connor McMullan, Cameron Hutton, Jonah Whitelum, Tyler Herd, Cam Bryce Walkerville Goal Kickers: Thomas Riggall 3, Brad McCormick 3, Adam Law 2, Eddie Grover 2, Dion Brauer 2 Best Players: Thomas Riggall, Adam Law, Toby Casanova, Dion Brauer, Louis Merrett

Colonel Light Gardens 13.10-88 SMOSH West Lakes 7.8-50

Colonel Light Gardens

Goal Kickers: Paul McInerney 7, Charlie Birnie 3, Toby Bywater 1, Cody Harris 1, Sam Marshall 1 Best Players: Jacob Blake Smith, Charlie Birnie, Emmett Wood, Sam Cocks, Paul McInerney SMOSH West Lakes

Goal Kickers: Mitchell Scholes 2, Anthony Tangorra 2, Curtis Dolan 1, Daniel Sorokovsky 1, Domenic Parente 1 Best Players: Alexander Jankovic, David Cleary, Brennen Convery-oborne, Reece Jesson, Curtis Dolan

CBC OC	7.5
Genns Cross	19.

CBC OC

Goal Kickers: Troy Nicholson 3, Christopher Cheng 1, Gregory Ford 1, Thomas Annese 1, Nathan Koulizos 1 Best Players: Aidan Green, Thomas Annese, Ethan Pycroft, Nathan Koulizos, Christopher Cheng Gepps Cross

Goal Kickers: Jack Matthews 5, Shane Allen 4, Peter Woolford 3, Blake Pelton 2, Leon Kenny 1, Adam Murray 1, Kyren Hargreaves 1, Shane Hart 1, Kane Tucker 1

Best Players: Nicholas Francis, Sam Patterson, Jack Matthews, Kane Tucker, Kyren Hargreaves

Hectorville	8.8-56
Morphettville Park	13.6-84

Hectorville

Goal Kickers: Jake Klingbiel 2, Sam Capurso 2, Liam Palmer 1, Ethan Young 1, David Hamann 1, Micah Leee 1 Best Players: Jed Kelly, Micah Leee, David Hamann, Ashton Kershaw, Josh Denton Morphettville Park

Goal Kickers: Vivian Davey 5, Kade Crosby 2, Connor Dey 2, Ezra Varcoe 1, Jason Edwards 1, Tom Munzer 1, Benjamin Regester 1 Best Players: Callum Wilson, Jason Edwards, Tom Munzer, Zac Bray, Connor Dey

Mitcham Kenilworth 10.18-78 4.4-28

Mitcham

Goal Kickers: -

Best Players: Jack Humphries, Kai Wilson, Harrison Shearer, Alex Bacelle, Jordie Wittervan Kenilworth

Goal Kickers: James Siemering 3, Shaquille Likouresis 1

Best Players: Finn Wearing, David Souter, Brett Pinder, Shaquille Likouresis, Josh Molenaar



WE WON'T MISS THE MARK

With access to a wide range of insurance covers, let MGA keep you ahead of the game with sourcing and comparing policies

MGA Offices Australia wide MGA Insurance Brokers Pty Ltd ABN: 29 008 096 277

AFSL: 244601

Call us for a quote **8291 2300**

www.mga.com

Property • Business • Motor Strata • Marine • Livestock Farm • Crop • Crime • Cyber Liability General & Management Liabilities Professional Indemnity plus many more risks covered



STANDING BY YOU

THE SOUTH AUSTRALIAN



PLYMPTON WALKERVILLE

PLAYED AT - PLYMPTON OVAL

QUARTER BY QUARTER SCORES

First Quarter Second Quarter Third Quarter Fourth Quarter Walkerville 3.0 (18) v Plympton 1.2 (8) leading by 10 points Walkerville 6.2 (38) v Plympton 3.4 (22) leading by 16 points Plympton 7.9 (51) v Walkerville 7.4 (46) leading by 5 points Walkerville 12.5 (77) v Plympton 10.9 (69) leading by 8 points

In an exciting clash between Plympton and Walkerville at Plympton Oval, both teams delivered an entertaining match with Walkerville ultimately emerging as the victors.

The first quarter saw Walkerville get off to a solid start, kicking 3.0 (18) to Plympton's 1.2 (8), leading by 10 points at the break. Walkerville's accuracy and offensive pressure were evident early on.

In the second quarter, Walkerville extended their lead, scoring 3.2 (38) to Plympton's 2.2 (14), with Walkerville increasing their advantage to 16 points by halftime. Plympton struggled to close the gap, as Walkerville's strong defense and attack kept them in control.

The third quarter saw Plympton find some rhythm, adding 4.5 (29) to their total, while Walkerville managed to kick just 1.0 (6). This left Plympton with 7.9 (51) to Walkerville's 7.4 (46), with Walkerville still holding a slim 5-point lead heading into the final term.

However, in the fourth quarter, Walkerville's class came to the fore as they kicked 5.1 (31) to Plympton's 3.0 (18), securing a comprehensive 12.5 (77) to 10.9 (69) victory. Despite Plympton's efforts, Walkerville's strong final quarter ensured they pulled away for the win. Walkerville's impressive team performance, especially in the latter stages, was key to their victory.

BEST PLAYERS

Best players for Plympton were Kieren Nelson, Declan Bayly, Jackson Davis, Brett Connor, and Todd Paparella, while Alek Kudra, Jack Rowe, Noah Sims, Troy Docking, and Jack McKay stood out for Walkerville.

GOAL SCORERS

Goal scorers for Plympton included Lachie Stoddard, Jackson Davis, Luke Paparella, Nathan Caruso, and Ben West. Walkerville's goal scorers were Sean Kuerschner, Alek Kudra, James Searles, Michael Makris, Archer Schwarz, Makenzie Pickering, Jeremy Dekok, and Joel Duncan.











THE SOUTH AUSTRALIAN



COLONEL LIGHT GARDENS SMOSH WEST LAKES

PLAYED AT - MORTLOCK PARK

QUARTER BY QUARTER SCORES



First QuarterSMOSH West Lakes 1.0 (6)Second QuarterSMOSH West Lakes 1.1 (7)Third QuarterSMOSH West Lakes 2.2 (14)Fourth QuarterSMOSH West Lakes 4.5 (29)Fourth QuarterColonel Light Gardens 17.12 (114) v SMOSH West Lakes 4.5 (29)





BEST PLAYERS Best players on

Best players on the field included Noah Hyde, Lachlan Glazbrook, and Jack Tape from Colonel Light Gardens, and Tate Lovering, Josh Critchley, and Jacob Spark from SMOSH West Lakes.

In a highly anticipated match between the top and bottom of the ladder, Colonel Light Gardens

and SMOSH West Lakes met at Colonel Light Gardens Oval, the game turned into an unforgettable contest as Colonel Light Gardens came through with the dominant victory.

GOAL SCORERS

Goal kickers for Colonel Light Gardens included Adam Brugioni, Joel Tilbrook, Noah Hyde, Nicholas Patterson, Ben Hyde, Harrison Lang, Tyler Borneman, Cooper Schultz, Lachlan Glazbrook, and Jacob Forster. For SMOSH West Lakes, the goal scorers were Lyndon Parham, Brayden Cebulski, and an unnamed player.













THE SOUTH AUSTRALIAN F®®TBALLER



CBC OC GEPPS CROSS

PLAYED AT - CAMPBELLTOWN MEMORIAL

QUARTER BY QUARTER SCORES

First Quarter







CBCOC 4.0 (24) v Gepps Cross 3.0 (18) leading by 6 points CBCOC 9.4 (58) v Gepps Cross 9.0 (54) leading by 4 points Second Quarter Gepps Cross 12.3 (75) v CBCOC 11.7 (73) leading by 2 points **Third Quarter** Gepps Cross 15.8 (98) v CBCOC 14.10 (94) leading by 4 points Fourth Quarter

In an exciting contest at the home ground of ninth ranked, CBCOC, the match between CBC Old Collegians and 4th placed Gepps Cross provided a thrilling four-quarter battle, with momentum swinging throughout the day.

In the opening quarter, both teams came out firing, with CBCOC just edging ahead early. CBCOC kicked 4.0 (24), while Gepps Cross responded with 3.0 (18), leaving the hosts with a slender 6-point lead at the first break.

The second quarter was a shootout, with both sides piling on the goals. CBCOC added 5.4 to their tally to reach 9.4 (58), but Gepps Cross stayed within touching distance by scoring 6.6 for the term to trail narrowly at 9.0 (54). At halftime, just four points separated the teams in what was shaping up to be a high-scoring affair.

The third quarter saw Gepps Cross begin to gain the upper hand. They managed to take the lead with a steady performance, kicking 3.3 for the quarter to CBCOC's 2.3. At three-quarter time, Gepps Cross had taken a 2-point lead, 12.3 (75) to 11.7 (73), setting up a tense final term

In the last quarter, Gepps Cross powered home. They kicked 3.5 while holding CBCOC to 3.3, gradually pulling away to seal a hard-fought win. The final score read Gepps Cross 15.8 (98) to CBCOC 14.10 (94), a narrow 4-point victory in a classic encounter. Both teams played impressive football, but it was Gepps Cross who found just enough in the final quarter to emerge with the win.

BEST PLAYERS

Best players for CBCOC were Sam Fulton, Benjamin Bronner, Liam Greber, Max Noblet, and Zachary Stroud, while Shane Faulkner, Dominic Barry, Ashley Dolling, Tyrone Milera, and Robert Young stood out for Gepps Cross.

GOAL SCORERS

Goal scorers for CBCOC included Liam Greber, Daniel Shepherdson, Sam Fulton, Jed Walker, Oliver Stenchlik, Sam Raymond, Zachary Stroud, and Samuel Madigan. Gepps Cross's goal scorers were Dominic Barry, Tyrone Milera, Lachlan Matthews, Jude Band, Robert Young, Ashley Dolling, Samuel Schooley, Nathan Brice, and Joseph Connelly.











THE SOUTH AUSTRALIAN FOOTBALLER



HECTORVILLE **MORPHETTVILLE PARK**

PLAYED AT - DALY OVAL

QUARTER BY QUARTER SCORES

First Quarter Second Quarter **Third Quarter** Fourth Quarter

Morphettville Park 3.2 (20) v Hectorville 0.2 (2) leading by 18 points Morphettville Park 5.3 (33) v Hectorville 0.9 (9) leading by 24 points Morphettville Park 6.6 (42) v Hectorville 2.11 (23) leading by 19 points Morphettville Park 10.7 (67) v Hectorville 5.14 (44) leading by 23 points

Hectorville hosted Morphettville Park in a match that saw 7 take on 3 on the ladder, resulting in the visitors taking early control of the game and maintain their lead throughout the game.

In the first quarter, Morphettville Park got off to a strong start, making the most of their opportunities to kick 3.2 (20), while Hectorville managed only two behinds, finishing the quarter on 0.2 (2). Morphettville Park held an 18-point lead at the first break.

The second guarter saw Hectorville start to find more of the ball but struggle to convert, adding 0.7 for the term to reach 0.9 (9). Meanwhile, Morphettville Park added two more goals to extend their lead to 24 points at halftime, 5.3 (33) to 0.9 (9).

In the third quarter, Hectorville finally found the goals, kicking 2.2 to bring their total to 2.11 (23). However, Morphettville Park kept steady, adding 1.3 to stay in front with a 19-point advantage at three-quarter time, 6.6 (42) to 2.11 (23).

The final quarter saw Morphettville Park finish strongly, adding 4.1 to their total while Hectorville kicked 3.3. Despite a better showing late in the game, Hectorville couldn't close the gap. The final score saw Morphettville Park run out 23-point winners, 10.7 (67) to 5.14 (44). **BEST PLAYERS**

The best players for Hectorville were Elijah Mccappin, Connor Kent, Jarryd Fisher, Joshua Brooks, and Angus Turner. Meanwhile, for Morphettville Park, the standout players were Nick Hankin, Sam Walker, Michael Smith, Anthony Jenkinson, and Benjamin Drogemuller.

GOAL SCORERS

Goal scorers for Hectorville were Connor Kent, Mitchell Llewellyn, Luke Broadbent, Joshua









Brooks, and Euan Fletcher. For Morphettville Park, the goal scorers were Jack Mcdermott, Liam Toohey, Brody Trembath, Jasper Clark, Harrison Cock, and Anthony Jenkinson.









THE SOUTH AUSTRALIAN



MITCHAM KENILWORTH

PLAYED AT - PRICE MEMORIAL OVAL

First Seco Thir Four

QUARTER BY QUARTER SCORES

First Quarter Second Quarter Third Quarter Fourth Quarter

Mitcham 2.6 (18) v Kenilworth 1.0 (6) leading by 12 points Mitcham 10.10 (70) v Kenilworth 3.2 (20) leading by 50 points Mitcham 16.13 (109) v Kenilworth 5.4 (34) leading by 75 points Mitcham 17.23 (125) v Kenilworth 5.5 (35) leading by 90 points









Mitcham hosted Kenilworth in a dominant performance, showcasing the difference between just two spots on the ladder at Price Memorial Oval. They were able to show off their scoring power across all four quarters.

In the first quarter, both sides were finding their feet, but Mitcham showed early signs of control. They kicked 2.6 (18) while holding Kenilworth to just one goal, finishing the quarter with a 12-point lead at 2.6 (18) to 1.0 (6).

The second quarter was where Mitcham completely took over the contest. They piled on eight unanswered goals, finishing the half on a commanding 10.10 (70), while Kenilworth could only add two goals to their tally to sit at 3.2 (20). Mitcham held a 50-point lead at the main break.

In the third quarter, Mitcham continued their dominance. Their accuracy improved, and they added another six goals to push their total to 16.13 (109), while Kenilworth could manage just two more goals. The margin had ballooned to 75 points by the end of the third quarter, with scores at 16.13 (109) to 5.4 (34).

The final quarter saw Mitcham ease off slightly but still maintain full control. They added 1.10 for the term to finish at 17.23 (125), while Kenilworth added just one behind to close at 5.5 (35). In the end, Mitcham ran out convincing 90-point winners in a comprehensive display. **BEST PLAYERS**

Best players for Mitcham were Nicholas Collins, Patrick Newman, Thomas Cromarty, Lucas Spiniello, and Kurtis Stringer. Meanwhile, Lochie Hall, Joel Smith, James Deegan, Daniel Evans, and Aaron Eckermann stood out for Kenilworth.

GOAL SCORERS

Goal kickers for Mitcham included Maxwell Smyth, Lucas Spiniello, Addison Burns, Liam Westdijk, Brayden Dalitz, Joshua Gray, Patrick Newman, Stewart Lawson, Kyle Dalitz, and Thomas Cromarty. Kenilworth's goals came from Aaron Eckermann, James Deegan, Jesse Owen, and Jhy McCarthy.



South Australian ADELAIDE Footballer Magazine - Your weekly BIBLE of South Australian Football

Made in Australia for Australian conditions by Australians

Just because you buy your LVL and I-joists from an Australian-based company, you can't assume that it has been made in Australia from Australian timber.

Wesbeam is Australia's only home-grown manufacturer and supplier of LVL and LVL I-joists. We are the only LVL supplier that can trace the timber it uses which means that we're in control of the whole process.

From sourcing the sustainable forest timber through to the manufacture, design support, and Australia wide distribution, we know its Australian.

The only Australian LVL and LVL I-Joist manufacturer. Engineered in Australia to be longer and stronger.

Learn more about our homegrown LVL







Get your Wesbeam products today from Bunnings, K&B Timber, Timco Timber, Flinders, Bianco or any local timber hardware store!



GENUINE ACCESS. REAL COMFORT. PERSONALISED SERVICE.

WE OFFER:

✓ Domestic Flights

✓ Accommodation

✓ Event Tickets

Morey's Sports & Music Tours understand your passion for live sport and music. Book now and let us assist with your travel requirements!

CONTACT US

.

www.moreystours.com.au

💿 🕑 travel@moreystours.com.au

PREMIERSHIP LADDER

	Team	Р	PTS	%	W	L	D	BYE	FOR	AGST
1	Marion	3	6	72.64	3	0	0	0	340	128
2	Eastern Park	3	6	63.13	3	0	0	0	375	219
3	Greenacres	3	6	60.90	3	0	0	0	349	224
4	Pooraka	3	4	44.81	2	1	0	0	199	245
5	Pulteney	3	2	45.67	1	2	0	0	259	308
6	Trinity OS	3	2	45.28	1	2	0	0	197	238
7	Salisbury	3	2	42.83	1	2	0	0	230	307
8	Portland	3	2	36.50	1	2	0	0	215	374
9	Woodville South	3	0	46.83	0	3	0	0	229	260
10	Gaza	3	0	39.02	0	3	0	0	160	250

LEADING GOALKICKERS

	Player	Team	Games	Goals
1	Steven Clark	Greenacres	3	16
2	Joel Aish	Pulteney	3	14
3	Robert Kovacic	Eastern Park	3	14
4	Cameron Bell	Woodville South	3	8
5	Ryan Clark	Greenacres	3	8
6	Benjamin Miller	Marion	3	7
7	Steven Wellington	Eastern Park	3	7
8	Maison Warner	Eastern Park	3	7
9	Michael Baker	Pooraka	3	6
10	David Wilson	Portland	3	6

THIS WEEKENDS MATCHES

A-GRADE MATCHES BEGIN AT 2:15 PM AND B-GRADE MATCHES BEGIN AT 12:15 PM UNLESS OTHERWISE NOTIFIED

Gaza vs Salisbury Greenacres vs Eastern Park Marion vs Pulteney Pooraka vs Woodville South Trinity OS vs Portland

FOLLOW US ON

SOCIAL MEDIA

Klemzig Reserve LJ Lewis Reserve Marion Sports & Community Club Lindblom Park Trinity College

in

0

THE SOUTH AUSTRALIAN FOOTBALLER SOUTH AUSTRALIA'S PREMIER FOOTBALL PUBLICATIONS SUPER SPECIAL ADVERTISE FOR ONLY \$6 PER WEEK

0404 846 412 AND MENTION 'SAF SPECIAL'

South Australian ADELAIDE Footballer Magazine - Your weekly BIBLE of South Australian Football

f

DIVISION 5 Reserves

PREMIERSHIP LADDER

	Team	Р	PTS	%	W	L	D	BYE	FOR	AGST
1	Marion	3	6	81.33	3	0	0	0	292	67
2	Woodville South	3	6	69.73	3	0	0	0	265	115
3	Trinity OS	3	4	69.30	2	1	0	0	289	128
4	Gaza	3	4	65.51	2	1	0	0	266	140
5	Salisbury	3	4	61.77	2	1	0	0	265	164
6	Eastern Park	3	2	51.84	1	2	0	0	239	222
7	Pulteney	3	2	51.02	1	2	0	0	224	215
8	Greenacres	3	2	48.45	1	2	0	0	204	217
9	Portland	3	0	12.77	0	3	0	0	64	437
10	Pooraka	3	0	8.79	0	3	0	0	43	446

LEADING GOALKICKERS

	Player	Team	Games	Goals
1	Matthew Perry	Trinity <mark>OS</mark>	2	18
2	Cameron Smith	Pulteney	3	12
3	Alex Bradley	Marion	2	12
4	Shaun Rathman	Woodville South	3	9
5	Tim Stewart	Marion	2	9
6	Zakaria Schubert	Eastern Park	3	8
7	Zak Panozzo	Trinity OS	3	7
8	Dale Dunn	Pulteney	3	7
9	Matthew Di Paolo	Woodville South	1	7
10	Bradley Tudorovic	Gaza	1	7

THE SOUTH AUSTRALIAN

SOUTH AUSTRALIA'S PREMIER FOOTBALL PUBLICATIONS COVERING ALL FOOTBALL ACROSS

SOUTH AUSTRALIA

BLD - 340111

S&K SHEDS

RESIDENTIAL, COMMERCIAL, INDUSTRIAL

• Garages

NEED

A NEW

SHED?

WE'VE GOT

YOU COVERED

- Residential Sheds
- Commercial & Industrial Sheds
- Farm & Agricultural
- ✓ Servicing all of SA
 - ✓ Quality workmanship
 - ✓ Fast and efficient builds
 - 🗸 Custom solutions available

0490 086 295 | sales@sksheds.com.au | www.sksheds.com.au

DIVISION C5

PREMIERSHIP LADDER % Ρ **PTS** W Team L D **BYE** FOR AGST 3 6 77.07 3 0 0 0 363 108 **Adelaide University** 1 3 6 72.47 3 0 0 0 258 98 **Prince Alfred OC** 2 3 4 66.51 2 1 0 0 284 143 3 Henlev 3 4 59.85 2 1 0 243 163 0 4 Marion 3 2 47.63 1 2 0 0 181 199 5 **Eastern Park** 6 3 2 1 Gaza 41.01 2 0 0 153 220 7 **Woodville South** 3 2 38.26 1 2 150 242 0 0 8 Greenacres 3 2 37.86 1 2 0 0 156 256 9 **Trinity OS** 3 2 34.59 1 2 276 0 0 146 10 Salisbury 3 0 18.45 0 3 0 0 67 296

LEADING GOALKICKERS Team **Player** Games Goals 3 20 **Joel Chapman** 1 Henley 2 **Ryan Wade** Marion 2 16 3 3 Lucas Kilpatrick **Adelaide Universitv** 10 **Private Player Eastern Park** 3 9 4 **Jack Burtenshaw Adelaide University** 3 9 5 Kody Prettejohn Gaza 3 7 6

THIS WEEKENDS MATCHES

C-GRADE MATCHES BEGIN AT 10:15 AM, UNLESS OTHERWISE NOTIFIED

Gaza vs Salisbury Greenacres vs Eastern Park Marion vs Henley Adelaide University vs Woodville South Prince Alfred OC vs Trinity OS Klemzig Reserve LJ Lewis Reserve Marion Sports & Community Club Park 12 Park 9

THE SOUTH AUSTRALIAN

PUBLICATIONS ADVERTISING SUPER SPECIAL ADVERTISE FOR ONLY \$6 PER WEEK IN OUR MAGAZINES

PHONE LUKE ON 0404 846 412 AND MENTION 'SAF SPECIAL'

Rethink your print.

We don't just print. We build brands. We make ideas real.

Printing Signage Point of Sale Materials Exhibition Graphics Graphic Design Services Labels Stickers Packaging Digital Die Cutting Fine Art Prints Promotional Items Merchandise

With 200+ years combined experience and state-ofthe-art equipment, we've seen it all and solved it all.

Lets chat. sales@thinkprintgroup.com.au (08) 8463 0911





ADELAIDE

TAX RETURNS HOME LOANS ACCOUNTING & WAGES BOOKKEEPING COMPANIES TRUSTS SMSF BUSINESS ASSISTANCE

We bring you SOLUTIONS and are here to help.

Talk To Us Today





www.myloans.guru

DIVISION 5 THE EUNAL SCOREBOARD

13.8-86 Pulteney 18.21-129 Greenacres Pultenev Goal Kickers: Joel Aish 4, Jayden De Meo 3, Lachlan Kennewell 2, Mitchell Harvey 1, Harry Baker 1, Darcy Boyanton 1, **Tyson Currie 1** Best Players: Nicholas Worrall, Joel Aish, Harry Baker, Jayden De Meo, Tyson Currie Greenacres Goal Kickers: Steven Clark 8, Ryan Clark 2, Izaac Allard 2, Ben Bamford 2, Jack Mau 2, Lachlan Robinson 1, Riley Slater 1 Best Players: Riley Slater, Steven Clark, Izaac Allard, Ricky Smith, Jackson Pillion 10.11-71 Gaza 10.14-74 **Pooraka** Gaza Goal Kickers: Benjamin Beioley 2, Jai Lauder 2, Blake Thomas 1, Chad Wood 1, Damien Newchurch 1, Ryan Burns 1, Matthew Beadle 1, Daniel Newton-Eatts 1 Best Players: Blake Thomas, Chad Wood, Matthew Beadle, Joel Thomas, Tate Skinner Pooraka Goal Kickers: Adam Boxall 3, Tommy Millar 3, Michael Baker 2, Lachlan Adey 1, Jack Jarrett 1 Best Players: Ben Millar, Anthony Kube, Bradon Frick, Troy Mordaunt, Adam Heath 10.15-75 Trinity OS 10.11-71 **Woodville South** Trinity OS Goal Kickers: Lewis De Ruvo 2, Hamish McKiggan 2, Bailey Puvogel 1, Deng Yong 1, Ryan Roberts 1, Todd Watt 1, Nicholas Hooker 1, Jack Henneker 1 Best Players: Jack Henneker, Nicholas Hooker, Dylan Winning, Brayden Wilkin, Cameron Hankinson Woodville South Goal Kickers: Brian Gill 3, Dylan Gaylard 1, Lachlan Cahill 1, Liam Wood 1, Cameron Bell 1, Tom Sclanders 1, Fraser Gehrich 1, Private player 1 Best Players: Fraser Gehrich, Brian Gill, Liam Wood, Patrick Binnion, Ramah Ahmed 24.19-163 **Eastern Park** 10.12-72 Portland **Eastern Park** Goal Kickers: Robert Kovacic 6, Ian Williamson 3, Steven Wellington 3, James O'Loughlin 2, Maison Warner 2, Aaron Dart 1, Sean Hee 1, Luke McCormick-Smith 1, Ben McMullen 1, Joshua Pelentsov 1, Alex Clements 1, Kym Sumner 1, Tyler Kirkbright 1 Best Players: Steven Wellington, Maison Warner, Ian Williamson, Robert Kovacic, Kane Franks Portland Goal Kickers: Malcolm Miller 3, Dale Finnie 2, Warrick Singh 1, William Jackson 1, Corey Evans 1, David Wilson 1, Kymarii Wanganeen 1 Best Players: Dale Finnie, David Wilson, Walter Wilson, Kymarii Wanganeen, Corey Evans 6.7-43 Salisbury 19.13-127 Marion Salisbury Goal Kickers: Josh Mann 3, Brodie Brooks 1, Jai De Bais 1, Luke Puddy 1 Best Players: Josh Mann, Luke Puddy, Georgio Kalafatis, Tyson Helmers, Nathan Shute Marion Goal Kickers: Charles Fleetwood 5, Tim Stewart 4, Benjamin Miller 2, Harrison Stanborough 2, Johnathan Mitchell 2, Charlton Manning 1, Liam Bunn 1, Ben Bird 1, Harrison Westhoff 1 Best Players: Adam Beaumont, Johnathan Mitchell, Charles Fleetwood, Harrison Stanborough, Tim Stewart TERS & COL **#SEEYOUINTHEQUEUE** HORSE RACING TIPS SIGN **IN-DEPTH ANALYSIS** COVERING AUSTRALIAN RACES 20 7 - 15 SELECTIONS EACH WEEK PROVEN SUCCESS WWW.PUNTERSNCOLLECTORS.COM.AU

DIVISION 5 Reserves THE EUNAL SCOREBOARD

Pulteney	6.6-42
Greenacres	13.15-93
Pulteney	
	on Smith 4, Ryan Shaw 2
	ınn, Cory Brown, Ben Sawford, Ryan Shaw, Nick Barilla
Greenacres	
	v Clark 4, Nick Matthews 2, Braden Stewart 2, Jason Mattner 1, Michael Vozzo 1, Lachlan O'Brien 1,
Luke Pitman 1, Brodi	
	itman, Diing Akur, Nick Matthews, Andrew Clark, Samuel Burge
Gaza	21.11-137
Pooraka	2.5-17
Gaza	
	/ Tudorovic 7, Hayden Smith 4, Patrick Hancock 2, Angus Jenke 2, Baylin Jenke 1, Jack Stanton 1,
	n DeMusso 1, Alex Charalambous 1, James Lewis 1 / Tudorovic, Patrick Hancock, Anton Kastanos, jake Hennessy, Jordan Blackley
Pooraka	Tuuorovic, Patrick Halicock, Allon Kastanos, jake Heililessy, Joruan Blackley
	l Darrigo 1, Nicholas Hart 1
	I Saltmarsh, Nicholas Hart, Nathan Foord, Josh Arthur, Taylor Finch
	3.10-28
Trinity OS Woodville South	8.5-53
	0.0-00
Trinity OS Goal Kickors: Philip W	Veen 1, Alex Bosward 1, Bradley Schaper 1
	Hoare, Riley Hately, Jordan Saunders, Blake Nykke, Atem Atem
Woodville South	ivale, niley halely, Joluan Saunuels, Diake Nykke, Alem Alem
	n Phillipps 2, William Kettlestring 2, Rhys Kozned 1, Heath Rusby 1, William Rowe 1, Shaun Rathman 1
	y, Heath Rusby, William Kettlestring, Jack Greenhill, Will Fry
Eastern Park	20.15-135
Portland	3.6-24
Eastern Park	
	Weetra 6, Zakaria Schubert 4, Ty Kerr 3, Finn Carloss-Smith 3, Anton Railey 2, Kalvyn Karpany 1, David Sime 1
	gurovic, Ty Kerr, Jamile Weetra, Luke Buckby, Alex Winter
Portland	3
	Faylor-Waters 1, Aiden Williams 1, Caleb Turner 1
	urner, Michael Daniele, Hayden Kruczynski, Darrin Carter, Matthew Levey
Eastern Park	20.15-135
Portland	3.6-24
Eastern Park	
	cFarlane 2, Jackson Coaby 1
	Ribbins, Ethan Thompson, Cody Wood, Jackson Coaby, Rhiley Watson
Portland	
	efournour 4, Christopher Jose 1, Jack Heffernan 1, Josh Maxwell 1, Beau Christopoulos 1
	Icinnes, Liam Edgecumbe, Taj Thomas, Beau Christopoulos, Jack Heffernan
G G S	
SOL LITIO	V5
	venovations
	• paving • fencing • retaining • concrete •
The states	irrigation • grass installation • tree removal •
The state of the state	
LANS OF A	We make your dream turn into reality.
For Part of the	Don't know where to start? Contact MAX
	Contractus for an obligation free quete

Contact us for an obligation free quote and we will help you in the right direction.



ELECTRICAL SOLAR

SUPPLYING *FREE POWER ACROSS SOUTH AUSTRALIA

15% OFF INSTALLATION FOR ALL MEMBERS

SOLAR INSTALLATIONS *FROM \$3699.00 SOLAR & BATTERY INSTALLS FROM \$7999.00

ADVANTAGES OF SOLAR ENERGY:

Long-Term Savings

Energy Independence

Renewable & Sustainable

GET IN TOUCH:

0411 141 995 | 08 83<mark>5</mark>2 4063

🛞 www.mlgelectrical.com

THE SOUTH AUSTRALIAN



PULTENEY GREENACRES

PLAYED AT - PARK 20

QUARTER BY QUARTER SCORES

First Quarter Second Quarter Third Quarter Fourth Quarter Greenacres 4.3 (27) v Salisbury 4.2 (26) leading by 1 points Greenacres 10.7 (67) v Salisbury 7.2 (44) leading by 23 points Greenacres 15.11 (101) v Salisbury 9.5 (59) leading by 42 points Greenacres 22.13 (145) v Salisbury 11.6 (72) leading by 73 points

Greenacres (3) and Pulteney (5) faced off in a high-scoring encounter, with the match delivering plenty of action across all four quarters at Greenacres Reserve.

In the opening quarter, both teams came out firing. While Pulteney made the most of their limited opportunities with 3.1 (19), Greenacres were wasteful but still edged ahead, kicking 3.8 (26) to take a 7-point lead.

The second quarter saw Greenacres begin to take control of the game. They added 6.3 for the term to build on their advantage, heading into halftime with a solid 32-point lead at 9.11 (65) to Pulteney's 5.3 (33).

Pulteney responded strongly in the third quarter with five goals, narrowing the gap, but Greenacres still managed to keep their noses in front. By the final change, the margin was just 22 points, with Greenacres on 12.16 (88) to Pulteney's 10.6 (66).

However, the final term belonged entirely to Greenacres, who slammed on six more goals and tightened up defensively to run away with a comprehensive win. The final score read Greenacres 18.21 (129) to Pulteney 13.8 (86), sealing a 43-point victory.

BEST PLAYERS

Best players for Pulteney were Nicholas Worrall, Joel Aish, Harry Baker, Jayden De Meo, and Tyson Currie, while Riley Slater, Steven Clark, Izaac Allard, Ricky Smith, and Jackson Pillion stood out for Greenacres.



STUDIO RAGS

GOAL SCORERS

Goal scorers for Pulteney included Joel Aish, Jayden De Meo, Lachlan Kennewell, Mitchell Harvey, Harry Baker, Darcy Boyanton, and Tyson Currie. Greenacres' goal scorers were Steven Clark, Ryan Clark, Izaac Allard, Ben Bamford, Jack Mau, Lachlan Robinson, and Riley Slater.











INDONESIAN BATIK

Create, Relax and Unwind

Learn traditional techniques of UNESCO recognised art form. An immersive experience with all materials included.

Adelaide Fringe Weekly Workshop Award Winner!

THE SOUTH AUSTRALIAN



GAZA POORAKA

PLAYED AT - KLEMZIG RESERVE

Gaza 1.3 (9) v Pooraka 0.3 (3) leading by 6 points

Bottom of the table side, Gaza and 4th placed Pooraka went head-to-head in a nail-biting

opportunities. They led 1.3 (9) to Pooraka's 0.3 (3), holding a narrow 6-point lead at the first

The second quarter saw both teams open up offensively. Gaza surged ahead with a strong term, adding five goals to take a solid 8-point lead into halftime at 6.5 (41) to 4.9 (33), though

In the third quarter, the arm-wrestle continued. Gaza held their lead with 8.7 (55), but Pooraka

The final quarter was where the game turned. Pooraka found another gear, booting four goals and holding Gaza to just two majors. Their final push was enough to steal the win in the dying

Best players for Gaza were Blake Thomas, Chad Wood, Matthew Beadle, Joel Thomas, and

In the first quarter, Gaza took early control of the game, making better use of their

encounter, with the match going right down to the wire at Gaza Oval.

Pooraka's inaccuracy in front of goal kept them from capitalising fully.

kept the pressure on, closing the margin slightly to trail by 9 points at 6.10 (46).

minutes, finishing 10.14 (74) to Gaza's 10.11 (71) in a thrilling 3-point victory.

Gaza 6.5 (41) v Pooraka 4.9 (33) leading by 8 points

Gaza 8.7 (55) v Pooraka 6.10 (46) leading by 9 points

Pooraka 10.14 (74) v Gaza 10.11 (71) leading by 3 points

No.







Tate Skinner, while Ben Millar, Anthony Kube, Bradon Frick, Troy Mordaunt, and Adam Heath stood out for Pooraka.

BEST PLAYERS

QUARTER BY QUARTER SCORES

First Quarter

Third Quarter

Fourth Quarter

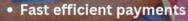
break.

Second Quarter

GOAL SCORERS

Goal scorers for Gaza included Benjamin Beioley, Jai Lauder, Blake Thomas, Chad Wood, Damien Newchurch, Ryan Burns, Matthew Beadle, and Daniel Newton-Eatts. Pooraka's goal scorers were Adam Boxall, Tommy Millar, Michael Baker, Lachlan Adey, and Jack Jarrett.

Complete Plan Management Services



- Free mobile app
- We understand South YOUR CHOICE, YOUR CONTROL Australian participants because we live here too!



Ph: 08 8185 0003

email: enquiries@completeplanmanagement.org















THE SOUTH AUSTRALIAN



TRINITY OS WOODVILLE SOUTH



PLAYED AT - TRINITY COLLEGE GAWLER

QUARTER BY QUARTER SCORES

First Quarter Second Quarter Third Quarter Fourth Quarter

Trinity OS 5.8 (38) v Woodville South 2.2 (14) leading by 24 points Trinity OS 6.9 (45) v Woodville South 5.6 (36) leading by 9 points Woodville South 9.8 (62) v Trinity OS 7.13 (55) leading by 7 points Trinity OS 10.15 (75) v Woodville South 10.11 (71) leading by 4 points

Two struggling sides, Trinity OS and Woodville South clashed in a gripping contest between 6 and 9 on the ladder that kept fans on the edge of their seats until the final siren.

The opening quarter saw Trinity OS come out firing, dominating possession and making the most of their opportunities. They kicked 5.8 (38) to Woodville South's 2.2 (14), taking a strong 24-point lead into the first break.

In the second quarter, Woodville South began to claw their way back into the game. They added four goals to their tally and narrowed the margin, but Trinity OS managed just one major for the term. At halftime, Trinity OS still held the lead, 6.9 (45) to Woodville South's 5.6 (36), with a 9-point gap. The momentum shifted in the third quarter, as Woodville South lifted their intensity and found more efficiency up forward. They kicked 4.2 for the term, overtaking Trinity OS, who struggled to convert and posted only 1.4. By three-quarter time, Woodville South had hit the front, leading 9.8 (62) to 7.13 (55), an advantage of 7 points.

But in the final quarter, Trinity OS dug deep and surged home strongly. They booted 3.2 while keeping Woodville South to just 1.3, reclaiming the lead and sealing a hard-fought victory. The final score saw Trinity OS prevail 10.15 (75) to Woodville South's 10.11 (71) in a thrilling 4-point win. Overall, it was a closely contested match between Trinity OS and Woodville South, with Trinity OS managing to secure the win by a narrow margin.

BEST PLAYERS

Best players for Trinity OS were Jack Henneker, Nicholas Hooker, Dylan Winning, Brayden Wilkin, and Cameron Hankinson. Woodville South's best players were Fraser Gehrich, Brian Gill, Liam Wood, Patrick Binnion, and Ramah Ahmed.

GOAL SCORERS

Goal scorers for Trinity OS were Lewis De Ruvo, Hamish McKiggan, Bailey Puvogel, Deng Yong, Ryan Roberts, Todd Watt, Nicholas Hooker, and Jack Henneker. Woodville South's goal scorers were Brian Gill, Dylan Gaylard, Lachlan Cahill, Liam Wood, Cameron Bell, Tom Sclanders, Fraser Gehrich, and a private player.



















THE SOUTH AUSTRALIAN



EASTERN PARK PORTLAND

PLAYED AT - DWIGHT RESERVE

QUARTER BY QUARTER SCORES



First QuarterEastern Park 5.6 (36) v Portland 3.4 (22) leading by 14 pointsSecond QuarterEastern Park 11.13 (79) v Portland 6.5 (41) leading by 38 pointsThird QuarterEastern Park 18.16 (124) v Portland 8.8 (56) leading by 68 pointsFourth QuarterEastern Park 24.19 (163) v Portland 10.12 (72) leading by 91 points

Eastern Park and Portland went head-to-head in a one-sided encounter that saw the second team in the competition, Eastern Park, dominate from start to finish.

The opening quarter was competitive, with both teams hitting the scoreboard early. Eastern Park managed to edge ahead, kicking 5.6 (36) to Portland's 3.4 (22), taking a 14-point lead into the first break.

In the second quarter, Eastern Park upped the pressure and pulled away with a commanding performance. They piled on six goals while limiting Portland to just three, going into halftime with a strong lead of 11.13 (79) to 6.5 (41), a 38-point margin.

The third quarter saw Eastern Park continue their attacking onslaught. With a powerful midfield display and accurate finishing up forward, they booted another seven goals to stretch their lead even further. Portland struggled to match the intensity, and the three-quarter time scores read Eastern Park 18.16 (124) to Portland 8.8 (56), a gap of 68 points.

In the final term, Eastern Park didn't let up, adding another six goals to round out a dominant performance. Portland managed two goals for the quarter, but it wasn't enough to stop the red and white wave. The final score saw Eastern Park triumph 24.19 (163) to Portland's 10.12 (72), a convincing 91-point victory.

BEST PLAYERS

Best players for Eastern Park included Steven Wellington, Maison Warner, Ian Williamson, Robert Kovacic, and Kane Franks. For Portland, standout players were Dale Finnie, David Wilson, Walter Wilson, Kymarii Wanganeen, and Corey Evans.

GOAL SCORERS

Goal scorers for Eastern Park included Robert Kovacic, Ian Williamson, Steven Wellington, James O'Loughlin, Maison Warner, Aaron Dart, Sean Hee, Luke McCormick-Smith, Ben Mcmullen, Joshua Pelentsov, Alex Clements, Kym Sumner, and Tyler Kirkbright. For Portland, goal scorers were Malcolm Miller, Dale Finnie, Warrick Singh, William Jackson, Corey Evans, David Wilson, and Kymarii Wanganeen.











KITCHEN SCENE

free in-home consultation

0428 000 990 kitchenscene.com.au



THE SOUTH AUSTRALIAN

DIVISION 5

THE SOUTH AUSTRALIAN



SALISBURY MARION

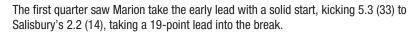
PLAYED AT - SALISBURY OVAL

QUARTER BY QUARTER SCORES



First QuarterMarion 5.3 (33) v Salisbury 2.2 (14) leading by 19 pointsSecond QuarterMarion 7.5 (47) v Salisbury 4.4 (28) leading by 19 pointsThird QuarterMarion 13.9 (87) v Salisbury 5.5 (35) leading by 52 pointsFourth QuarterMarion 19.13 (127) v Salisbury 6.7 (43) leading by 84 points

In a clash between 7th and 1st, Salisbury and Marion faced off at Salisbury Oval in what turned out to be a game dominated by Marion from the second quarter onward.



In the second quarter, Marion extended their advantage, with a 2.2 (28) to Salisbury's 2.0 (16) in the quarter, giving them a 19-point lead at halftime with a score of 7.5 (47) to Salisbury's 4.4 (28).

The third quarter saw Marion take full control of the game. They kicked six goals and one behind to Salisbury's only goal, with Marion's score reaching 13.9 (87) to Salisbury's 5.5 (35), extending their lead to 52 points.

As the final quarter came around, Marion continued their dominance, adding another six goals to seal the win. Salisbury could only manage one more goal, and the final scores read Marion 19.13 (127) to Salisbury 6.7 (43), with Marion securing a commanding 84-point victory.

BEST PLAYERS

Best players for Salisbury were Josh Mann, Luke Puddy, Georgio Kalafatis, Tyson Helmers, and Nathan Shute, while Adam Beaumont, Johnathan Mitchell, Charles Fleetwood, Harrison Stanborough, and Tim Stewart stood out for Marion.



WPC

GOAL SCORERS

Goal scorers for Salisbury included Josh Mann, Brodie Brooks, Jai De Bais, and Luke Puddy. Marion's goal scorers were Charles Fleetwood, Tim Stewart, Benjamin Miller, Harrison Stanborough, Johnathan Mitchell, Charlton Manning, Liam Bunn, Ben Bird, and Harrison Westhoff.

PRESSURE CLEANING
 SOLAR PANEL CLEANING
 GUTTER CLEANING
 SPECIALISING PRESSURE
 CLEANING OF NETBALL
 AND TENNIS COURTS



powerwashpro.com.au











TerraMedia



TAKING CARE OF YOUR DIGITAL PROCESSES so you don't have to!

DIGITAL TRANSFORMATION

INTEGRATING AUTOMATION SOLUTIONS

STREAMLINING WORKFLOWS

TALK TO US 1800 706 109 | 0434 611 228 *info@terramedia.com.au*

PREMIERSHIP LADDER

	Team	Р	PTS	%	W	L	D	BYE	FOR	AGST
1	Rosewater	3	6	57.92	3	0	0	0	296	215
2	Ingle Farm	3	4	62.83	2	1	0	0	328	194
3	Fitzroy	3	4	62.26	2	1	0	0	302	183
4	Blackfriars OS	3	4	55.55	2	1	0	0	265	212
5	Houghton Districts	3	4	53.64	2	1	0	0	331	286
6	St Paul's OS	3	4	49.02	2	1	0	0	302	314
7	Para Hills	3	2	59.64	1	2	0	0	306	207
8	OSB Lonsdale	3	2	49.28	1	2	0	0	274	282
9	Adelaide Lutheran	3	0	30.99	0	3	0	0	159	354
10	West Croydon	3	0	21.68	0	3	0	0	121	437

LEADING GOALKICKERS

	Player	Team	Games	Goals
1	Daniel Weetra	Para Hills	3	22
2	Trevor Rigney	OSB Lonsdale	3	20
3	Blake Pawluk	Rosewater	3	14
4	Jake Martin	Houghton Districts	3	14
5	Private Player	Ingle Farm	3	11
6	James Sprason	Houghton Districts	3	10
7	Terrel Rigney	Ingle Farm	3	10
8	Dion Doolan	Fitzroy	3	10
9	Mason Pitt	Ingle Farm	3	9
10	Anthony Alesiani	St Paul's OS	3	9

THIS WEEKENDS MATCHES

A-GRADE MATCHES BEGIN AT 2:15 PM AND B-GRADE MATCHES BEGIN AT 12:15 PM **UNLESS OTHERWISE NOTIFIED**

Para Hills vs OSB Lonsdale **Blackfriars OS vs Ingle Farm** West Croydon vs Adelaide Lutheran **Houghton Districts vs Rosewater** Fitzroy vs St Paul's OS

FOLLOW US ON

Paddocks Oval Park 2 **Fawk Reserve Houghton Memorial Oval** Sam Johnson Sportsground

THE SOUTH AUSTRALIAN **FOOTBALLER** SOUTH **AUSTRALIA'S** PREMIER FOOTBALL PUBLICATIONS ADV RUSING 419488946741 \mathbf{ON} ^{\$}6 PER WEEK IN OUR MAGAZINES **PHONE LUKE ON**

0404 846 412 AND **MENTION 'SAF SPECIAL'**

O

in

DIVISION 6 Reserves

PREMIERSHIP LADDER

	Team	Р	PTS	%	W	L	D	BYE	FOR	AGST
1	Ingle Farm	3	6	67.09	3	0	0	0	263	129
2	Rosewater	3	6	61.90	3	0	0	0	208	128
3	Fitzroy	3	5	59.38	2	0	1	0	231	158
4	St Paul's OS	3	4	56.10	2	1	0	0	225	176
5	Adelaide Lutheran	3	3	48.03	1	1	1	0	147	159
6	Houghton Districts	3	2	57.17	1	2	0	0	235	176
7	Blackfriars OS	3	2	53.07	1	2	0	0	216	191
8	Para Hills	3	2	50.89	1	2	0	0	227	219
9	OSB Lonsdale	3	0	30.12	0	3	0	0	125	290
10	West Croydon	3	0	19.16	0	3	0	0	78	329

LEADING GOALKICKERS

	Player	Team	Games	Goals
1	Jovan Bojovic	St Paul's OS	3	14
2	Patrick Griffin	Rosewater	3	13
3	Phillip Kartinyeri	Fitzroy	3	11
4	Warren Haines	Blackfriars OS	2	9
5	Jesse Oldrey	Ingle Farm	3	8
6	Jaiya Warrior	Adelaide Lutheran	3	7
7	Jacob Fergusson	Houghton Districts	3	7
8	Riley Bubner	Para Hills	3	7
9	Lachlan Anderson	Houghton Districts	3	6
10	Ned Staehr	Houghton Districts	3	5



SOUTH AUSTRALIA'S PREMIER FOOTBALL PUBLICATIONS COVERING ALL FOOTBALL ACROSS SOUTH AUSTRALIA

STEVE BARNS FINANCE stevebarnsfinance.com.au



Home Loans
 First Home Buyers
 Refinance
 Investments
 Car Loans

HELPING YOU KICK GOALS OFF THE FIELD

Steve Barns Finance is a local SA small business focused on helping you achieve your home ownership dreams. Talk to your local mortgage professional today.

Call: 0408 756 486 Email: steve@stevebarnsfinance.com.au

DIVISION C6

PREMIERSHIP LADDER										
	Team	Р	PTS	%	W	L	D	BYE	FOR	AGST
1	Modbury	3	6	85.32	3	0	0	0	372	64
2	Golden Grove	3	6	83.41	3	0	0	0	508	101
3	Lockleys	3	6	77.39	3	0	0	0	178	52
4	Adelaide University	3	4	73.00	2	1	0	0	438	162
5	Adelaide Lutheran	3	4	71.53	2	1	0	0	186	74
6	Houghton Districts	3	2	35.38	1	2	0	0	138	252
7	Ingle Farm	3	2	29.31	1	2	0	0	112	270
8	Para Hills	3	0	15.36	0	3	0	0	67	369
9	Rosewater	3	0	10.05	0	3	0	0	56	501

LEADING GOALKICKERS

	Player	Team	Games	Goals
1	Adam Peterson	Golden Grove	3	22
2	Dashiell Ravlich	Golden Grove	3	17
3	Ethan James-Beinke	Modbury	2	10
4	Thomas Gulliford	Adelaide University	3	9
5	Joel Smith	Adelaide University	3	8
6	Stuart Harris	Adelaide University	1	8

THIS WEEKENDS MATCHES

C-GRADE MATCHES BEGIN AT 10:15 AM, UNLESS OTHERWISE NOTIFIED

Para Hills vs Adelaide University Houghton Districts vs Rosewater Lockleys vs Ingle Farm Modbury vs Adelaide Lutheran Eastern Park vs Golden Grove Paddocks Oval Houghton Memorial Oval Lockleys Oval Modbury Oval Dwight Reserve

THE SOUTH AUSTRALIAN FOOTBALLER SOUTH AUSTRALIA'S PREMIER FOOTBALL PUBLICATIONS

ADVERTISING SUPER SPECIAL ADVERTISE FOR ONLY \$6 PER WEEK IN OUR MAGAZINES

PHONE LUKE ON 0404 846 412 AND MENTION 'SAF SPECIAL'



SOUTH AUSTRALIA'S MOST CUSTOMISED BEER!



EST TORRENS FOO

GRAND FINAL



EST TORRENS

H.F. S. MORPHETT M. KLUZEK S. PHILLIPOU

F. S. NICOL S. SZILLER ACHANGE A. TAYLOR BCH HACHE FOOTBALL ND OC

FL GRAND FINAL

Print Wrap Pack 89 South Road

Hindmarsh SA 5007

printwrappack.com

EAGLES 17. 20 122 NORWOOD 7. 7 49

CLEAN SWEEP COLD, SILVER, BRONZE









call us on 08 7078 6186 or email your enquiry to sales@printwrappack.com

DIVISION 6 THE EUNAL SCOREBOARD


7 5 47	
7.5-47	
10.10-112	
Miegel 3, Max Temme 1, Tom Packer 1, Cameron Izzo 1, Joel Harrison 1 Seekamp, Tim Kidney, Rowan Miegel, Tom Packer, David Miller	
zo Pennino 3, Matthew Brincat 3, Liam Dunne 2, Ryan Williams 1, James Delloso 1, Ben Sanders 1, rendan Dunn 1, Joseph Haskey 1, Jesse Colley 1, Joshua Russo 1 De Duonni, James Delloso, Vincenzo Pennino, Ben Sanders, Blake Sanders	
17.10-112 16.8-104	
in Murison 4, Jake Martin 4, James Sprason 3, Daniel Bryant 2, Connor Harlin 2, Ethan Cornish 1,	
Woodcock, Kyle Alchin, James Sprason, Ethan Cornish, Jake Martin	
ligney 7, Private player 3, Mason Pitt 2, Joseph Abdulla 2, Wade Matthews 2 igney, Wade Matthews, Reece Johnston, Jack Delchau, Mason Pitt	
9.12-66 16.15-111	
ibbs 3, Aidan Wills-Dwiar 2, Riley Henriks 1, Ryan Kamenic 1, Anthony Alesiani 1, Thomas Ahern 1 'urner, Jack Lord, Aidan Wills-Dwiar, Glenn Gibbs, Riley Henriks	
ongayroux 4, Blake Pawluk 4, Bradyn Wild 3, Samuel Kennedy 1, Callan McKenzie 1, Darnell Clifton 1, and Stapleton 1 Warrow Angua Matthewa Baymand Stapleton, Michael Melnerney, Baey Evret	
10.1777	
Rigney 6, Kyle Parkin 2, Rylee Broadstock 1, Dan Loveridge 1, Matt Hodge 1, Kobe Sunstrom 1 asdale, Matt Hodge, Harrison Kaesler, Trevor Rigney, Brayden Fielder	
ichardson 3, Lucas Diorio 2, Dion Doolan 2, Trasen Pickett-Carbine 1, Hippy Wanganeen 1, Darcy Devenp Lusby, Nathan Rayner, Dylan Richardson, Trasen Pickett-Carbine, Ronald CarbineJnr	ort
23.16-154	
6.7-43	
Veetra 10, Aron Asfaha 4, Shannon Schroeter 2, Brodie Rowlands 2, Jason Hay 1, Connor Reid 1, nley Wieland 1, Win Thach 1	
Veetra 10, Aron Asfaha 4, Shannon Schroeter 2, Brodie Rowlands 2, Jason Hay 1, Connor Reid 1, nley Wieland 1, Win Thach 1 Leak, Aron Asfaha, Bailey Muller, Daniel Weetra, Cooper Underwood yor 3, Ryan Foley 2, Aaron Beaty-Verhaaf 1	
	Seekamp, Tim Kidney, Rowan Miegel, Tom Packer, David Miller o Pennino 3, Matthew Brincat 3, Liam Dunne 2, Ryan Williams 1, James Delloso 1, Ben Sanders 1, endan Dunn 1, Joseph Haskey 1, Jesse Colley 1, Joshua Russo 1 De Duonni, James Delloso, Vincenzo Pennino, Ben Sanders, Blake Sanders 17.10-112 16.8-104 in Murison 4, Jake Martin 4, James Sprason 3, Daniel Bryant 2, Connor Harlin 2, Ethan Cornish 1, Woodcock, Kyle Alchin, James Sprason, Ethan Cornish, Jake Martin igney 7, Private player 3, Mason Pitt 2, Joseph Abdulla 2, Wade Matthews 2 igney, Wade Matthews, Reece Johnston, Jack Delchau, Mason Pitt 9.12-66 16.15-111 bbs 3, Aidan Wills-Dwiar 2, Riley Henriks 1, Ryan Kamenic 1, Anthony Alesiani 1, Thomas Ahern 1 urner, Jack Lord, Aidan Wills-Dwiar, Glenn Gibbs, Riley Henriks ongayroux 4, Blake Pawluk 4, Bradyn Wild 3, Samuel Kennedy 1, Callan McKenzie 1, Darnell Clifton 1, nd Stapleton 1 urray, Angus Matthews, Raymond Stapleton, Michael McInerney, Beau Furst 12.5-77 10.14-74 igney 6, Kyle Parkin 2, Rylee Broadstock 1, Dan Loveridge 1, Matt Hodge 1, Kobe Sunstrom 1 asdale, Matt Hodge, Harrison Kaesler, Trevor Rigney, Brayden Fielder chardson 3, Lucas Diorio 2, Dion Doolan 2, Trasen Pickett-Carbine 1, Hippy Wanganeen 1, Darcy Devenp usby, Nathan Rayner, Dylan Richardson, Trasen Pickett-Carbine, Ronald CarbineJnr

Come to us for wheels and castors, plastic storage containers, food-grade plastic tubs, cleaning supplies, sack trucks & trolleys, ladders, and lots more!

prices and good old fashioned service

View Our Range Online admerch.com.au

Call Us Email Us 1300 237 467 enquiries@admerch.com.au



ACIMERCH

DIVISION 6 Reserves THE EINAL SCOREBOARD

Adelaide Lutheran	6.10-46					
Blackfriars OS Adelaide Lutheran	6.5-41					
Goal Kickers: Lachlan	Richter 3, Jaiya Warrior 2, Carl Dearden 1					
Best Players: Daniel J Blackfriars OS	laensch, Craig Spencer, Lachlan Richter, Mark Richardson, Joe French					
	w Salter 2, Luke Murphy 1, Archie Howard 1, Tyson Burcher 1, Samuel Burridge 1					
	ilson, Wayne Hutchinson, Robert Roelofs, Matthew Salter, Archie Howard					
Houghton Districts	9.6-60					
Ingle Farm	12.4-76					
Houghton Districts Goal Kickers: Jacob Fergusson 2, Lachlan Anderson 1, Thomas Axford 1, Tyson McKechnie 1, Charlie Fieldhouse 1, Adam Fiedler 1, Alex Coombe 1, Ethan Collyer 1 Best Players: Alex Fieldhouse, Corey Thornton, Ned Staehr, Zak Martin, Alex Coombe Ingle Farm						
	cas 3, Josh Zanker 3, Bradley Sanderson 2, Jesse Oldrey 2, Dalton Masterson 1, Zacari Bacon 1 Adkins, Zacari Bacon, Brodie muscat, Nicholas Pope, Josh Zanker					
St Paul's OS	9.6-60					
Rosewater	12.4-76					
St Paul's OS	ojovic 4, Taylor Charlton 1					
	llinan, Taylor Charlton, Riley Smith, Nicholas Edgecombe, Cooper Rohrlach					
Goal Kickers: Patrick	Griffin 3, Jason Kouba 2, Ray Stapleton 2, Kahleb Warren 1, Jayms Bleeze 1, James Chalk 1, Thomas Quarry 1 ouba, Mark Kouba, Ray Stapleton, Sam Keane, Joel Gutsche					
OSB Lonsdale	5.5-35					
Fitzroy	16.9-105					
OSB Lonsdale	Hirophauson 2. Daniel Bookett 1. Shannon Darker 1. Kedu Muir 1					
	Hirschausen 2, Daniel Beckett 1, Shannon Parker 1, Kody Muir 1 uir, Hudson Kotz, Mark Andrews, Michael Hirschausen, Max Renshaw					
Fitzroy						
	Cartinyeri 6, Ethan Homan 3, Justin Lindsay 2, Jake Burgess 1, Dre Vlassco 1, Daniel Greenough 1,					
Thomas Davey 1, Thor Best Players: Phillip K	mas Robinson 1 Cartinyeri, Ethan Homan, Nicholas Fitzpatrick, Thomas Robinson, Heath May					
Dest i layers. I minp R	aranyen, Lulan noman, Menolas mepatrick, momas nobilison, neatri may					
Para Hills	5.5-35					
West Croydon	16.9-105					
Para Hills Goal Kickers: Riley Bul	bner 4, Brett Norris 2, Dylan Manning 2, Brenton Bennett 2, Isaac Tredrea 2, Scott Whitehead 1,					
David Minshaw 1, Terr Best Players: Jay Poin	ry Van Ristell 1, Matthew Marsden 1, Jonathon Frankel 1 Iton, Joshua Stroud, Mohammed Keita, Terry Van Ristell, Riley Bubner					
West Croydon Goal Kickers: Joshua H	Harris 1, Tristan Harding 1					
	sh, John Clavell, Corey Kelly, Todd Packard, Jordan Anspach					
	SA Family-owned business operating for 20 years now. We cater to the					
	services below, where we tailor your					
	needs to suit your requirements and budget. Call us today to discuss how we can help you,					
COMMUNICATIONS	for your home or business					
COMMUNICATIONS						
Network cabling and cert	tification on all data products					
Optical fibre cabling syst	tems 10/100/1000					
Security & Access control	ethl ethl					
CCTV systems - for the f						
MATV systems – for the h	nome and business					
indian and alaranta						
0.45						

South Australian ADELAIDE Footballer Magazine - Your weekly BIBLE of South Australian Football

0428818592



DRIVING WITH CONFIDENCE

Servicing Adelaide's North, Eastern and Western Suburbs, Barossa Valley & Adelaide Plains

> Licensing Program Auto Driving Lessons Flexible Lesson Times Experienced instructor

BOOK NOW



THE SOUTH AUSTRALIAN

DIVISION 6

THE SOUTH AUSTRALIAN



ADELAIDE LUTHERAN BLACKFRIARS OS

PLAYED AT - SOUTH PARKLANDS

QUARTER BY QUARTER SCORES

First Quarter Second Quarter Third Quarter Fourth Quarter

Blackfriars OS 3.4 (22) v Adelaide Lutheran 2.1 (13) leading by 9 points Blackfriars OS 7.6 (48) v Adelaide Lutheran 4.2 (26) leading by 22 points Blackfriars OS 11.11 (77) v Adelaide Lutheran 5.3 (33) leading by 44 points Blackfriars OS 16.16 (112) v Adelaide Lutheran 7.5 (47) leading by 65 points

In a match between 9 and 4, Adelaide Lutheran and Blackfriars OS met at Adelaide Lutheran Oval. Blackfriars OS were able to emerge victorious after a dominant second half.

The first quarter was a close contest, with Blackfriars OS leading by just 9 points. They kicked 3.4 (22) to Adelaide Lutheran's 2.1 (13), with both teams looking evenly matched early on.

In the second quarter, Blackfriars OS extended their lead, adding another 4.2 (26) to their tally while Adelaide Lutheran managed only 2.1 (13). This gave Blackfriars OS a comfortable 22-point lead at halftime, with the score at 7.6 (48) to Adelaide Lutheran's 4.2 (26).

The third quarter saw Blackfriars OS further assert their dominance. They added 4.5 (29) to Adelaide Lutheran's 1.1 (7), increasing their lead to 44 points. At the three-quarter time siren, Blackfriars OS were ahead 11.11 (77) to Adelaide Lutheran's 5.3 (33).

In the final quarter, Blackfriars OS sealed their win with a commanding performance. They added 5.5 (35) to Adelaide Lutheran's 2.2 (14), with the final scores reading Blackfriars OS 16.16 (112) to Adelaide Lutheran's 7.5 (47), giving Blackfriars OS a 65-point victory.

BEST PLAYERS

The best players of the match were outstanding for Blackfriars OS, with players such asAndrew De Duonni, James Delloso, Vincenzo Pennino, Ben Sanders, Blake Sanders playing key roles in their team's triumph. Best players for Adelaide Lutheran were Joseph Seekamp, Tim Kidney, Rowan Miegel, Tom Packer, and David Miller.

GOAL SCORERS

For Blackfriars OS, goal scorers were Vincenzo Pennino, Matthew Brincat, Liam Dunne, Ryan Williams, James Delloso, Ben Sanders, Jason Beveridge, Brendan Dunn, Joseph Haskey, Jesse Colley, and Joshua Russo. Adelaide Lutheran's were Rowan Miegel, Max Temme, Tom Packer, Cameron Izzo and Joel Harrison.

THENAILSHOP Professional Affordable Nail Products

www.thenailshop.com.au 08 8263 3636 or 0416 157 087

Click & Collect in Holden Hill

Nail supplies for hobbiests and professionals













THE SOUTH AUSTRALIAN

DIVISION 6

THE SOUTH AUSTRALIAN



HOUGHTON DISTRICTS INGLE FARM



PLAYED AT - CAMPBELLTOWN MEMORIAL

QUARTER BY QUARTER SCORES

First Quarter Second Quarter Third Quarter Fourth Quarter

Ingle Farm 9.2 (56) v Houghton Districts 4.0 (24) leading by 32 points Ingle Farm 11.3 (69) v Houghton Districts 7.5 (47) leading by 22 points Ingle Farm 13.6 (84) v Houghton Districts 11.8 (74) leading by 10 points Houghton Districts 17.10 (112) v Ingle Farm 16.8 (104) leading by 8 points









In an exciting clash between underdogs Houghton Districts and second ranked Ingle Farm at Houghton Oval, both teams put on an impressive display, but it was Houghton Districts who came out on top with a solid victory.

The first quarter was a high-scoring affair, with Ingle Farm leading by 32 points. They kicked 9.2 (56) to Houghton Districts' 4.0 (24), taking a commanding advantage early on.

In the second quarter, Houghton Districts managed to reduce the gap slightly, but Ingle Farm still had the upper hand. Houghton Districts added 3.5 (23) to their score, but Ingle Farm kicked 2.1 (13). At halftime, Ingle Farm were still well in front, leading by 22 points with the score at 11.3 (69) to Houghton Districts' 7.5 (47). In the third quarter, Houghton Districts continued to fight back, adding 4.3 (27) to their total, but Ingle Farm maintained their advantage with 2.3 (15). Ingle Farm's lead grew to 16 points with the scores at 13.6 (84) to Houghton Districts' 11.8 (74).

As the final quarter began, Houghton Districts fought hard, but Ingle Farm's strong performance throughout the match kept them in control. Ingle Farm scored 3.2 (20) in the last quarter, while Houghton Districts could only manage 3.2 (20) themselves. Ingle Farm sealed the victory with a final score of 16.8 (104) to Houghton Districts' 17.10 (112). Despite a valiant effort from Houghton Districts, Ingle Farm proved to be too strong in the end.

BEST PLAYERS

Best players for Houghton Districts were Jayden Woodcock, Kyle Alchin, James Sprason, Ethan Cornish, and Jake Martin. For Ingle Farm, standout players included Terrel Rigney, Wade Matthews, Reece Johnston, Jack Delchau, and Mason Pitt.



Goal scorers for Houghton Districts were Benjamin Murison, Jake Martin, James Sprason, Daniel Bryant, Connor Harlin, Ethan Cornish, and Jackson Morton. Ingle Farm goal scorers included Terrel Rigney, a private player, Mason Pitt, Joseph Abdulla, and Wade Matthews.

Ready to help you celebrate winners in 2025





SINCE 1985 TROPHIES, AWARDS AND MEDALS

56 Prospect Road Prospect SA 5082 Ph: 7070 1111

Proudly Australian Owned & Operated

alphatrophies.com.au









THE SOUTH AUSTRALIAN



ST PAUL'S OS ROSEWATER

PLAYED AT - ST PAUL'S COLLEGE

QUARTER BY QUARTER SCORES



St Paul's OS 1.4 (10) v Rosewater 1.2 (8) leading by 2 points Rosewater 7.8 (50) v St Paul's OS 1.5 (11) leading by 39 points Rosewater 7.10 (52) v St Paul's OS 6.9 (45) leading by 7 points Rosewater 16.15 (111) v St Paul's OS 9.12 (66) leading by 45 points

In an exciting match between 6th placed St Paul's OS and top of the table Rosewater at St Paul's Oval, Rosewater came out on top with a commanding victory.

The first quarter was a tight contest, with both teams struggling to convert their opportunities. St Paul's OS managed just 1.4 (10), while Rosewater kicked 1.2 (8), with St Paul's OS holding a narrow lead by just 2 points.

The second quarter saw a dramatic shift as Rosewater found their rhythm. They added 6.6 (42) to their score, taking control of the match. St Paul's OS struggled, only managing 0.1 (1) in the second quarter. At halftime, Rosewater had built a solid lead, with the scores at Rosewater 7.8 (50) to St Paul's OS 1.5 (11). The third quarter saw St Paul's OS begin to show some fight, managing 5.4 (34) to Rosewater's 0.2 (2), reducing the margin significantly. However, despite St Paul's OS's efforts, Rosewater still led by a considerable 7 points, with the scores at Rosewater 7.10 (52) to St Paul's OS 6.9 (45).

In the final quarter, Rosewater took complete control of the match, with a dominant 9.5 (59) to St Paul's OS's 2.3 (15). Rosewater finished with a commanding final score of 16.15 (111), while St Paul's OS could only manage 9.12 (66). Despite a strong third-quarter rally by St Paul's OS, Rosewater's early dominance and powerful finish ensured their victory.

BEST PLAYERS

The best players for St Paul's OS were Harley Turner, Jack Lord, Aidan Wills-Dwiar, Glenn Gibbs, and Riley Henriks. Meanwhile, the standout players for Rosewater were David Murray, Angus Matthews, Raymond Stapleton, Michael McInerney, and Beau Furst.



Goal scorers for St Paul's OS were Glenn Gibbs, Aidan Wills-Dwiar, Riley Henriks, Ryan Kamenic, Anthony Alesiani, and Thomas Ahern. On the other hand, Rosewater's goal kickers were Ethan Longayroux, Blake Pawluk, Bradyn Wild, Samuel Kennedy, Callan Mckenzie, Darnell Clifton, Blake Yeing, and Raymond Stapleton.

















THE SOUTH AUSTRALIAN F

DIVISION 6

THE SOUTH AUSTRALIAN F®®TBALLER



OSB LONSDALE FITZROY



PLAYED AT - CAMPBELLTOWN MEMORIAL

QUARTER BY QUARTER SCORES

Second Quarter **Third Quarter Fourth Quarter**

O'Sullivan Beach Lonsdale 4.4 (28) v Fitzroy 2.6 (18) leading by 10 points First Quarter O'Sullivan Beach Lonsdale 6.4 (40) v Fitzroy 4.11 (35) leading by 5 points Fitzroy 7.13 (55) v O'Sullivan Beach Lonsdale 7.4 (46) leading by 9 points O'Sullivan Beach Lonsdale 12.5 (77) v Fitzroy 10.14 (74) leading by 3 points









In an exciting clash, the number 8 side, O'Sullivan Beach Lonsdale, met with 3rd placed, Fitzroy, at O'Sullivan Beach. Both teams put up a strong fight, but O'Sullivan Beach Lonsdale managed to secure a hard-fought victory.

The first quarter saw O'Sullivan Beach Lonsdale make a strong start, with the scores at 4.4 (28) to Fitzroy's 2.6 (18), leading by 10 points. Despite some early missed opportunities, O'Sullivan Beach Lonsdale's accuracy helped them maintain the lead.

The second quarter saw Fitzroy mount a comeback, improving their accuracy and taking control. Fitzroy kicked 2.5 (17) while O'Sullivan Beach Lonsdale added 2.0 (8), allowing Fitzroy to close the gap. By halftime, the scores were 6.4 (40) for O'Sullivan Beach Lonsdale, with Fitzroy trailing at 4.11 (35), just 5 points behind. In the third quarter, Fitzroy's pressure continued to build, with both teams struggling with accuracy. Fitzroy kicked 3.2 (20) while 0'Sullivan Beach Lonsdale managed 1.0 (6). Fitzroy now led by 9 points, with the scores at O'Sullivan Beach Lonsdale 7.4 (46) and Fitzroy 7.13 (55).

The final quarter saw Fitzroy finish strong, capitalizing on their opportunities. Fitzroy added 3.1 (19) to their tally, while O'Sullivan Beach Lonsdale could only manage 1.1 (7), bringing the final score to 12.5 (77) for O'Sullivan Beach Lonsdale and 10.14 (74) for Fitzroy. Fitzroy won the game by 3 points, showcasing their resilience in the second half. Despite the narrow loss, O'Sullivan Beach Lonsdale had a solid performance.

BEST PLAYERS

The best players for O'Sullivan Beach Lonsdale were Luke Teasdale. Matt Hodge, Harrison Kaesler, Trevor Rigney, and Bravden Fielder, For Fitzrov, Daniel Rusby, Nathan Ravner, Dylan Richardson, Trasen Pickett-Carbine, and Ronald CarbineJnr stood out.



GOAL SCORERS

Goal scorers for O'Sullivan Beach Lonsdale included Trevor Rigney, Kyle Parkin, Rylee Broadstock, Dan Loveridge, Matt Hodge, and Kobe Sunstrom. For Fitzroy, Dylan Richardson, Lucas Diorio, Dion Doolan, Trasen Pickett-Carbine, Hippy Wanganeen, and Darcy Devenport managed to get on the scoreboard.







THE SOUTH AUSTRALIAN

DIVISION 6

THE SOUTH AUSTRALIAN



PARA HILLS WEST CROYDON

PLAYED AT - PADDOCKS OVAL

QUARTER BY QUARTER SCORES



Para Hills 7.7 (49) v West Croydon 2.2 (14) leading by 35 points Para Hills 11.9 (75) v West Croydon 4.4 (28) leading by 47 points Para Hills 19.12 (126) v West Croydon 4.5 (29) leading by 97 points Para Hills 23.16 (154) v West Croydon 6.7 (43) leading by 111 points

Para Hills and West Croydon faced off in an action-packed match that proved the difference between just 3 places on the ladder as Para Hills dominated from start to finish at the Paddocks Oval.

In the first quarter, Para Hills came out strong, taking control early with 7.7 (49) to West Croydon's 2.2 (14), opening up a solid 35-point lead. West Croydon struggled to find their rhythm, while Para Hills capitalised on their chances.

The second quarter saw Para Hills continue their offensive onslaught, adding another 4.2 to their tally for the term, taking their score to 11.9 (75). West Croydon showed signs of improvement but couldn't match the pace, only adding 2.2 to make the scoreline 4.4 (28) at the half, leaving them 47 points behind. In the third quarter, Para Hills really began to run away with the game, further extending their lead with a dominant 8.3 for the term. Their 19.12 (126) put them 97 points ahead of West Croydon, who only managed 1 behind (4.5, 29).

The final quarter saw Para Hills maintain their grip on the match, adding another 4.4 to finish with a commanding 23.16 (154), while West Croydon could only add 2.2, finishing the game at 6.7 (43), leaving Para Hills to secure a comfortable 111-point victory.

Para Hills' attacking depth and relentless pressure throughout the match were key to their dominance, and they will be looking to carry this form forward. West Croydon, on the other hand, will need to regroup after a tough loss.

BEST PLAYERS

Best players for Para Hills were Veasna Leak, Aron Asfaha, Bailey Muller, Daniel Weetra, and Cooper Underwood. For West Croydon, standouts were Ethan Scarpellini, Lachlan Couch, Harry Bakewell, Mark Mueller, and Nicholas Symons.

GOAL SCORERS

Goal kickers for Para Hills included Daniel Weetra, Aron Asfaha, Shannon Schroeter, Brodie Rowlands, Jason Hay, Connor Reid, Brandon James, Ashley Wieland, and Win Thach. West Croydon's goal scorers were Jalen Pryor, Ryan Foley, and Aaron Beaty-Verhaaf.



















ENTREPRENEUR

Transform Your Vision into Reality!

Join us today to start a successful online business and get ready to earn extra 6-figures income!

No selling required. No experience needed.

WE PROVIDE THE FOLLOWING FREE;

- WEBINARS
- TRAINING
- PERSONALISED WEBSITE
- RESOURCES
- COACHING AND MENTORSHIP.
- WE ARE HERE TO SUPPORT YOU !

REGISTER NOW

www.mydigitalconsultant.co



We are so grateful that this business allows us to stay home and focus on raising our family!

Agape & Akin



I never thought I could find an online business that would allow me to be a present mom and generate a better income than my engineering profession. I feel blessed how this platform taught me to be successful in the digital world.



This business has delivered more family time and set me up financially for a worry-free retirement.

Matt

Lorena

PREMIERSHIP LADDER

	Team	Р	PTS	%	W	L	D	BYE	FOR	AGST
1	Elizabeth	3	6	87.40	3	0	0	0	583	84
2	Brahma Lodge	3	6	65.67	3	0	0	0	266	139
3	Hackham	3	4	65.12	2	1	0	0	379	203
4	Central United	3	4	60.90	2	1	0	0	296	190
5	Smithfield	3	2	31.53	1	2	0	0	187	406
6	Flinders University	3	2	25.60	1	2	0	0	158	459
7	Mitchell Park	3	0	37.45	0	3	0	0	218	364
8	Mawson Lakes	3	0	21.59	0	3	0	0	92	334

LEADING GOALKICKERS

	Player	Team	Games	Goals
1	Glenn Draper	Hackham	3	19
2	Stephen James	Elizabeth	3	16
3	Jordan Campbell	Elizabeth	3	11
4	Aaron Stephenson	Elizabeth	3	11
5	Trent Payne	Brahma Lodge	2	11
6	Jayden England	Central United	3	10
7	Matthew Spencely	Hackham	3	9
8	Braden Owen	Elizabeth	3	9
9	Lachlan Sullivan	Elizabeth	3	9
10	Mitchell Nivison	Brahma Lodge	3	7

THIS WEEKENDS MATCHES

A-GRADE MATCHES BEGIN AT 2:15 PM AND B-GRADE MATCHES BEGIN AT 12:15 PM UNLESS OTHERWISE NOTIFIED

Mitchell Park vs Elizabeth Brahma Lodge vs Smithfield Mawson Lakes vs Flinders University Central United vs Hackham

FOLLOW US ON

SOCIAL MEDIA

Mitchell Park Oval Brahma Lodge Oval Mawson Lakes Oval Mofflin Reserve THE SOUTH AUSTRALIAN FOOTBALLER SOUTH AUSTRALIA'S PREMIER FOOTBALL FOOTBALLA'S PREMIER FOOTBALLA'S PREMIER FOOTBALLA'S SUPERSING SUPERSING

0404 846 412 AND MENTION 'SAF SPECIAL'

South Australian ADELAIDE Footballer Magazine - Your weekly BIBLE of South Australian Football

in

O

f



51.59

47.04

43.97

40.18

39.84

1

1

1

1

0

2

2

2

2

3

0

0

0

0

0

0

0

0

0

0

194

175

157

129

151

182

197

200

192

228

LEADING GOALKICKERS

3

3

3

3

3

2

2

2

2

0

	Player	Team	Games	Goals
1	Shane Stevens	Hackham	3	8
2	Toby Douglass	Mawson Lakes	3	8
3	Todd Andrews	Flinders University	2	8
4	Patrick Grant	Elizabeth	3	7
5	Andrew Davies	Hackham	3	6
6	Harry Nelson	Hackham	3	6
7	Riley Grandison	Mawson Lakes	3	6
8	Brayden Miles	Brahma Lodge	3	5
9	Malakai Evans	Elizabeth	3	4
10	Tom Stewart	Central United	3	4

THE SOUTH AUSTRALIAN BALLER

<u>^'S</u> 1 ONS PI **COVERING ALL FOOTBALL ACROSS SOUTH AUSTRALIA**

SEE YOUR TEAM HYPNOTISED!

HILARIOUS COMEDY HYPNOSIS SHOWS FOR FOOTBALL CLUBS THIS SEASON

2025 FNC PACKAGE INCLUDES:

75 MINUTE SHOW (FUN, ALL AGES & MIND BLOWING ENTERTAINMENT FOR THE ENTIRE COMMUNITY)

MARKETING BUNDLE (POSTER DESIGN + FB EVENT BANNER + TICKET/FLYER DESIGN)

AV REQUIREMENTS

1

2

3

4

5

6

7

8

Flinders University

Brahma Lodge


Central United

Mitchell Park

Smithfield

(MICROPHONE + STAGE SPEAKERS + CROWD SPEAKERS + MIXER) ENQUIRE NOW TO SECURE YOUR DATE

0482 090 808





South Australian ADELAIDE Footballer Magazine - Your weekly BIBLE of South Australian Football

 \mathbb{D}

SCAN ME

ø **DIVISION C7**

		PRE	MIE	RSHI	P L#		R			
	Team	Р	PTS	%	W	L	D	BYE	FOR	AGST
1	Sacred Heart OC	3	6	80.85	3	0	0	0	266	63
2	Tea Tree Gully	3	6	63.38	3	0	0	0	187	108
3	Adelaide Uni Black	3	4	58.09	2	1	0	0	226	163
4	Walkerville	3	4	53.84	2	1	0	0	189	162
5	Port District	2	2	56.07	1	1	0	1	120	94
6	Prince Alfred OC	2	2	44.60	1	1	0	1	91	113
7	Rostrevor OC	2	0	46.66	0	2	0	1	70	80
8	Adelaide Uni Grey	3	0	31.21	0	3	0	0	118	260
9	Golden Grove	3	0	18.71	0	3	0	0	67	291

LEADING GOALKICKERS

	Player	Team	Games	Goals
1	Ethan Hales	Adelaide Uni Black	3	8
2	Tom McInerney	Sacred Heart OC	3	6
3	Bill Thompson	Sacred Heart OC	1	5
4	Christopher Garner	Tea Tree Gully	3	4
5	Stephen Daniels	Tea Tree Gully	3	4
6	Joshua Sims	Adelaide Uni Black	3	4

THIS WEEKENDS MATCHES

C-GRADE MATCHES BEGIN AT 10:15 AM, UNLESS OTHERWISE NOTIFIED

Adelaide Uni Grey vs Port District Prince Alfred OC vs Walkerville Rostrevor OC vs Adelaide Uni Black Tea Tree Gully vs Sacred Heart OC Park 12 Park 9 Campbelltown Memorial Oval Pertaringa Oval

THE SOUTH AUSTRALIAN

SOUTH AUSTRALIA'S PREMIER FOOTBALL PUBLICATIONS

ADVERTISING SUPER SPECIAL ADVERTISE FOR ONLY \$6 PER WEEK IN OUR MAGAZINES

PHONE LUKE ON 0404 846 412 AND MENTION 'SAF SPECIAL'

PEARL OF CANGGU

BALI VILLA for a relaxing getaway booking.listingsbali.com Opearl_of_canggu









> Thinking of a new scoreboard for your Club?

Would you love to lift the appearance & functionality of your existing scoreboard?

How about simplifying game-day and linking your scoreboard to Playeo?

>

>

>

Do you need professional Game-Day scoreboard support for your volunteers?

If so, click YES for more detail ...we do cricket too!

www.solid.com.au

DIVISION 7 THE EUNAL SCOREBOARD

Hackham Brahma Lodge 10.11-71 11.7-73

Hackham

Goal Kickers: Glenn Draper 3, Matthew Spencely 2, Jacob Doherty 1, Adam Keen 1, Luke Allan 1, Dylan Dales 1, Michael Paddick 1 Best Players: Matthew Spencely, Luke Allan, Jacob Hodge, Sam Jones, Jacob Doherty Brahma Lodge

Goal Kickers: Trent Payne 6, Mitchell Nivison 2, Nicholas Hall 2, Brodie Norman 1 Best Players: Trent Payne, Phillip Hall, Deacon Teefy, Brodie Norman, Zacquari Graham

Flinders University	3.3-21
Flizabeth	33.15-213

Flinders University

Goal Kickers: Riley Hains 1, Raistlen Taroza 1, Max Castleman 1 Best Players: Brady Fox, Max Castleman, Raistlen Taroza, Codey McCarl, Jake Millburn Elizabeth Goal Kickers: Stenben, James 8, Aaron Stenbenson 5, Lachlan Sullivan 3, Brayden Abbott 3, Brade

Goal Kickers: Stephen James 8, Aaron Stephenson 5, Lachlan Sullivan 3, Brayden Abbott 3, Braden Owen 3, Jordan Campbell 3, Kurtis Shaw 2, Adam Hann 2, Brandon Ewing 1, James Richards 1, Jhye McConnell 1, Julian Pontifex 1 Best Players: Daniel Richards, Lachlan McFarlane, Adam Hann, Jhye McConnell, Kurtis Shaw

Smithfield	13.10-88
Mitchell Park	10.13-73

Smithfield

Goal Kickers: Micheal Lane 3, Josh Haylock 2, Private player 2, Angus Benchik-Taylor 1, Kieran Clayton 1, Malaki Richard 1, James Miller 1, Jaidyn O'Neill 1, Jayden Presley 1, Dean Steele 1 Best Players: Micheal Lane, Nashawn Ferguson, Malaki Richard James Miller, Jayden Presley, Phillip Starri Mitchell Park

Goal Kickers: Macklin Fisher 3, Todd Paull 2, Jack Foy 1, Lachlan Pike 1, Travis Doyle 1, Jordan Christall 1, Kristian Bagshaw 1 Best Players: Liam Staude, Jack Foy, Macklin Fisher, Machar Machar, Maxwell Hanson

Central United	12.19-91			
Mawson Lakes	6.15-51			

Central United

Goal Kickers: -

Best Players: Todd Baron, Steven Burns, Joshua Symons, Hudson Cluse, Tyson Hugo-Davies Mawson Lakes

Goal Kickers: Rory Lee-Hammat 2, Lachlan Williams 1, Darren King 1, Jaidyn West 1, Cooper Binks 1 Best Players: Henry Fairfield, Nathan Delbridge, Joshua Senior, Cooper McGrath, Lachlan Williams

Design | Manufacture | Installation | Foundations | Electrical | Windows | Skylights



admin@gardenmaster.net.au (08) 8297 3666

171

BRA

Garden Sheds Chemical Sheds Wood Garden Sheds Aviaries and Animal Enclosures

DIVISION 7 Reserves THE EUNAL SCOREBOARD

Hackham Brahma Lodge 11.10-76 4.8-32

Hackham

Goal Kickers: Shane Stevens 2, Stuart Griffin 2, Rhett Smith 2, Harry Nelson 2, Nicholas Catanzariti 1, Blake Foody 1, Harley Richards 1

Best Players: Andrew Davies, Christopher Mitton, Stuart Griffin, Ethanual Payne-Palmer, Dale Johns Brahma Lodge

Goal Kickers: Kieren Tonks 2, Matthew Broadbent 1, Brayden Miles 1

96

g

Best Players: Joshua Mackowiak, Adam Burckett, Daniel Bowell, Joseph Clemente, Kane Ford

Flinders University	9.12-6
Elizabeth	14.12-9

Flinders University

Goal Kickers: Craig Williams 3, Todd Andrews 3, Bradley White 1, Andrew Wong 1, Jared Hancock 1 Best Players: Jess Nilsen, Oliver Miles, Nicholas Howie, Craig Williams, Jack Read Elizabeth

Goal Kickers: Patrick Grant 6, Jordan Stewart 3, Malakai Evans 1, Koby Booth 1, Chavez Green 1, Nathaniel Foster 1, Andrew Tully 1

Best Players: Jordan Stewart, Patrick Grant, Lyndon Martin, Andrew Tully, Chavez Green

Smithfield	10.9-6
Mitchell Park	9.5-59

Smithfield

Goal Kickers: Jymain O'Neill 3, Damien Boxer 2, Jayden Catford 1, Peter Crispe 1, Ronald Kite 1, Ethan Mackereth 1, Mitchell Taylor 1

Best Players: Ethan Mackereth, Jayden Catford, Jake Leecroft, Kyle Williams, Kelvin Wood Mitchell Park

Goal Kickers: Donavon Yarran 4, James Pretty 2, Stephen Dixon 1, Bailey French 1, Jed Kenny 1 Best Players: James Pretty, Andrew Twynstra, Bailey French, Jed Kenny, Donavon Yarran

Central United				
Ма	aws	on	Lak	es
_				

4.10-34 9.8-62

Central United

Goal Kickers: -

Best Players: Ricky Keen, Caleb Modra, Michael Ikin, Mathew Siwes, Andrew Clavell Mawson Lakes Goal Kickers: Toby Douglass 4, Riley Grandison 2, Steven Elmendorp 1, Marcane Milera 1, Christopher Haydon 1

Best Players: Ethan McDonald, Tyler Rowe, Toby Douglass, Jack Smith, Xavier Curwood





ClubDucks

The Membership & Sponsorship management solution for clubs

Get your clubs sponsorship & membership ducks in a row!

Club Ducks, designed in Australia, is an affordable & powerful platform designed to take on the heavy lifting and navigate the complexities of sponsorship and membership management.

Club Ducks is equipped with features that enable clubs to streamline sponsorship and member acquisition, management, delivery, and renewal processes seamlessly.

Some Exciting features include

- Dedicated club dashboard
- · Sponsor delivery checklist with task reminders
- Generate professional sponsorship proposals
- Generate sponsorship agreements & invoices (including value in kind)
- Create sponsor target list
- Sponsorship asset matrix
- Sponsor tier level creator
- Auto share sponsor offers via your club social media
- Digital membership cards for members

Book your club demo visit www.clubducks.au

Testimonials

Andy Hood - SANFL Eagles	It's brilliant. It will make us more effective and most importantly give us the ability to service our partners well. We have been looking for a platform that is affordable and suits our needs and we have found it. You won't be disappointed"
Adam Keen - Hackham Hawks FC	I have been amazed at the quality of service and attention to detail provided. They went above and beyond, and the final product exceeded my expectations. I highly recommend their services to anyone looking for exceptional results."
Craig Blake - Sponsorship Coordinator Southern Football League	After looking into other sponsorship platforms, Club Ducks definitely leads the way in providing a professional and simple to use platform with exceptional after sales service."
Clubs SA - CEO, Peter Apostolopolous	What a great tool to help our member Clubs engage Sponsors, deliver on their commitments and retain their Sponsors long term. We encourage our Clubs SA members to reach out and learn more about Club Ducks
Mike Donkersley - Plympton FC	The way I see it, Clubs can't afford not to be using Club Ducks!

THE SOUTH AUSTRALIAN FOOTBALLER



HACKHAM **BRAHMA LODGE**

PLAYED AT - HACKHAM OVAL

QUARTER BY QUARTER SCORES

First Quarter Second Quarter **Third Quarter Fourth Quarter**

Hackham 3.5 (23) v Brahma Lodge 2.1 (13) leading by 10 points Brahma Lodge 6.4 (40) v Hackham 4.6 (30) leading by 10 points Brahma Lodge 8.6 (54) v Hackham 7.8 (50) leading by 4 points Brahma Lodge 11.7 (73) v Hackham 10.11 (71) leading by 2 points





In an exciting contest between the 3rd and 2nd placed teams on the ladder, Hackham and Brahma Lodge, both teams displayed strong competitive spirit at Hackham Oval. Here's how the match unfolded across each quarter:

In the first quarter, Hackham started well, leading Brahma Lodge with 3.5 (23) to Brahma Lodge's 2.1 (13), holding a 10-point advantage. Despite a strong opening from Hackham, Brahma Lodge was still within reach and showed signs of improvement.

The second quarter saw Brahma Lodge take charge, outscoring Hackham 4.3 to 1.1, moving ahead with 6.4 (40) to Hackham's 4.6 (30). This shift in momentum gave Brahma Lodge a 10point lead at halftime, showing their resilience and ability to adapt. In the third guarter, Brahma Lodge extended their lead even further, scoring 2.2 to Hackham's 3.2. Brahma Lodge was now 4 points clear, leading 8.6 (54) to Hackham's 7.8 (50). The match was still up for grabs, with both teams battling hard to gain the upper hand.

The final quarter saw Brahma Lodge seal the win, adding 3.1 to their tally, while Hackham could only manage 3.3. Brahma Lodge finished with a solid 11.7 (73), while Hackham ended with 10.11 (71), securing a two-point victory. Brahma Lodge's strong second half allowed them to hold on and win by 2 points, with Hackham putting up a great fight but ultimately falling short.

BEST PLAYERS

Best players for Hackham were Matthew Spencely, Luke Allan, Jacob Hodge, Sam Jones, and Jacob Doherty, while Trent Pavne, Phillip Hall, Deacon Teefy, Brodie Norman, and Zacquari Graham stood out for Brahma Lodge.



GOAL SCORERS

Goal scorers for Hackham included Glenn Draper, Matthew Spencely, Jacob Doherty, Adam Keen, Luke Allan, Dylan Dales, and Michael Paddick. Brahma Lodge's goal scorers were Trent Payne, Mitchell Nivison, Nicholas Hall, and Brodie Norman.









THE SOUTH AUSTRALIAN



FLINDERS UNIVERSITY ELIZABETH



PLAYED AT - FLINDERS UNIVERSITY

QUARTER BY QUARTER SCORES







6th placed, Flinders University, and top side, Elizabeth, faced off in a lopsided encounter that saw Elizabeth dominate from the start.

Here's how the match unfolded across each quarter: In the first quarter, Elizabeth came out firing, with a commanding 7.3 (45) to Flinders University's 0.2 (2). Elizabeth took an early lead of 43 points, leaving Flinders University with a tough task ahead.

The second quarter continued in a similar vein, as Elizabeth extended their dominance. They piled on another 8.7, while Flinders University managed just 1.2, leaving the scores at Elizabeth 15.10 (100) to Flinders University 1.2 (8). Elizabeth now held a commanding 92-point lead at halftime. In the third quarter, Elizabeth continued to surge forward, scoring 10.3 to Flinders University's 0.0. Elizabeth's accuracy and pressure were evident, with the scoreboard showing 25.13 (163) to Flinders University's 1.2 (8), a massive 155-point gap between the teams.

The final quarter saw no let-up from Elizabeth, as they put on another 8.2, finishing with an overwhelming 33.15 (213). Flinders University added 2.1 to their total, bringing them up to 3.3 (21), but the result was never in doubt. Elizabeth ran out comfortable winners, with a final margin of 192 points. Despite Flinders University's best efforts, Elizabeth's skill and power proved too much, with the visitors securing a dominant win.

BEST PLAYERS

Best players for Flinders University were Brady Fox, Max Castleman, Raistlen Taroza, Codey McCarl, and Jake Millburn, while Daniel Richards, Lachlan McFarlane, Adam Hann, Jhye McConnell, and Kurtis Shaw stood out for Elizabeth.

GOAL SCORERS

Goal scorers for Flinders University included Riley Hains, Raistlen Taroza, and Max Castleman. Elizabeth's goal scorers were Stephen James, Aaron Stephenson, Lachlan Sullivan, Brayden Abbott, Braden Owen, Jordan Campbell, Kurtis Shaw, Adam Hann, Brandon Ewing, James Richards, Jhye McConnell, and Julian Pontifex.



Spisso Pools

Construction & Restoration

- Swimming Pool Construction
- Custom Pool Design
- Swimming Pool Restorations
- Glass Fencing
- Filtration and Cleaning Systems
- Landscaping and Surrounding Area

Contact: 0414 620 635 spissopools@gmail.com spissopools.wixsite.com/website





THE SOUTH AUSTRALIAN



SMITHFIELD MITCHELL PARK

PLAYED AT - SMITHFIELD OVAL

QUARTER BY QUARTER SCORES





First QuarterMitchell Park 6.4 (40) v Smithfield 4.2 (26) leading by 14 pointsSecond QuarterMitchell Park 6.9 (45) v Smithfield 5.5 (35) leading by 10 pointsThird QuarterMitchell Park 10.10 (70) v Smithfield 7.6 (48) leading by 22 pointsFourth QuarterSmithfield 13.10 (88) v Mitchell Park 10.13 (73) leading by 15 points

In an exciting match between the 5 and 7 sides on the ladder, Smithfield and Mitchell Park, both teams fought hard across all four quarters at Smithfield Oval.

In the first quarter, Mitchell Park came out strong, leading Smithfield with 6.4 (40) to Smithfield's 4.2 (26), a solid 14-point advantage. Mitchell Park was efficient in front of goal, while Smithfield was left playing catch-up.

The second quarter saw Smithfield put up a strong effort, narrowing the gap by scoring 1.3 to Mitchell Park's 0.5. The scores at halftime were Smithfield 5.5 (35) to Mitchell Park's 6.9 (45), with Mitchell Park still holding onto a 10-point lead. In the third quarter, Smithfield continued to press, adding 2.1 to Mitchell Park's 3.1, but Smithfield managed to close in on the lead. The scores stood at Smithfield 7.6 (48) to Mitchell Park's 10.10 (70), with Mitchell Park maintaining a 22-point buffer.

The final quarter saw both teams fighting for the win. Smithfield made a strong push, scoring 6.4 in the last term, while Mitchell Park could only manage 0.3. The final scores were Smithfield 13.10 (88) to Mitchell Park's 10.13 (73), as Smithfield pulled off a stunning comeback to win by 15 points. Smithfield's late surge in the final quarter proved to be the difference, overcoming Mitchell Park's earlier dominance and securing the victory.

BEST PLAYERS

Best players for Smithfield were Micheal Lane, Nashawn Ferguson, Malaki Richard James Miller, Jayden Presley, and Phillip Starri, while Liam Staude, Jack Foy, Macklin Fisher, Machar Machar, and Maxwell Hanson stood out for Mitchell Park.

GOAL SCORERS

Goal scorers for Smithfield included Micheal Lane, Josh Haylock, Private player, Angus Benchik-Taylor, Kieran Clayton, Malaki Richard James Miller, Jaidyn O'Neill, Jayden Presley, and Dean Steele. Mitchell Park's goal scorers were Macklin Fisher, Todd Paull, Jack Foy, Lachlan Pike, Travis Doyle, Jordan Christall, and Kristian Bagshaw.





South Australian ADELAIDE Footballer Magazine - Your weekly BIBLE of South Australian Football





THE SOUTH AUSTRALIAN F®®TBALLER



CENTRAL UNITED MAWSON LAKES

PLAYED AT - MOFFLINRESERVE

QUARTER BY QUARTER SCORES



Mawson Lakes 2.4 (16) v Central United 1.5 (11) leading by 5 points First Quarter Central United 7.10 (52) v Mawson Lakes 3.6 (24) leading by 28 points Second Quarter Central United 10.13 (73) v Mawson Lakes 4.11 (35) leading by 38 points **Third Quarter** Central United 12.19 (91) v Mawson Lakes 6.15 (51) leading by 40 points **Fourth Quarter**

In an intriguing match between 4th placed Central United and bottom of the ladder Mawson Lakes, both teams battled it out at Central United's home ground.

In the first quarter, both teams struggled to find accuracy in front of goal. Central United registered 1.5 (11), while Mawson Lakes managed to score 2.4 (16), giving Mawson Lakes an early 5-point lead. The low-scoring start set the tone for a defensive contest early on.

The second quarter saw Central United make a strong comeback, outscoring Mawson Lakes 6.5 to 1.2, ending the first half with a commanding lead of 7.10 (52) to Mawson Lakes' 3.6 (24). Central United's attack found some rhythm, while Mawson Lakes continued to struggle with accuracy, especially in front of goal. Central United's strong second quarter and consistent play across the match ultimately proved too much for Mawson Lakes, who struggled with accuracy and could not close the gap.

In the third quarter, Mawson Lakes tried to make up ground but was unable to overcome Central United's dominance. Central United extended their lead, scoring 3.3 to Mawson Lakes' 1.5, moving the score to 10.13 (73) to Mawson Lakes' 4.11 (35). The 38-point gap made it clear that Central United had the upper hand.

The final quarter saw Central United continue to control the game, despite Mawson Lakes' efforts to narrow the margin. Central United scored 2.6 in the final term, while Mawson Lakes only managed to add 2.9. The final score stood at Central United 12.19 (91) to Mawson Lakes 6.15 (51), with Central United securing a comfortable 40-point victory.



BEST PLAYERS

Best players for Central United were Todd Baron, Steven Burns, Joshua Symons, Hudson Cluse, and Tyson Hugo-Davies, while Henry Fairfield, Nathan Delbridge, Joshua Senior, Cooper McGrath, and Lachlan Williams stood out for Mawson Lakes.

GOAL SCORERS

Goal scorers for Mawson Lakes included Rory Lee-Hammat, Lachlan Williams, Darren King, Jaidyn West, and Cooper Binks. No goal scorers submitted from Central United.













Tap into our trusted network for a steady stream of business growth opportunities. Register your company for future work today!

Visit yourtradiefinder.com.au or call Brenton 0452 485 943





Hotels | Schools | Shopping Centres | Child Care Centres | Offices | Work Shops | & More



CINDERELLA'S COMMERCIAL CLEANING

Supporting Local Footy for decades South Australian Juniors, Women's & Men's Leagues!



CALL NOW (08) 8271 6677



Office Cleaning



Antiviral Disinfection



High Pressure Cleaning



Stripping and Sealing

Our commercial cleaning services are always designed around your company's particular janitorial needs.

www.cinderellas.com.au

We offer a free no obligation quote. Register your enquiry today.

HF HOME AND POOL IN ADELAIDE BUILD YOUR ULTIMATE DREAM HOME & POOL

H F HUME&POOL

Licensed and Insured · Reliable Services ·
 Flexible Hours · Free Quotes ·
 Quality Workmanship ·
 Use of Qualitative Materials ·
 Twenty Years of Experience ·
 Australian Standard Pool Construction License ·

Get in Touch With Us 0432 699 769 info@hfhomepool.com.au 82 Harriet Circuit, Regency Park, SA 5010

Our priority. Happy clients.

HFHOMEPOOL.COM.AU

LEGAL DISCLAIMERS COVERING ALL MATTERS

Stralia Sports.Com Pty Ltd it's directors and staff respect the work of photographers and will never knowingly publish photos that are Copyright © We request and demand that any photos sent in, are not subject to Copyright ©. None of the above mentioned employees, directors or staff, will be held legally accountable for any photos sent to us for Copyright © breaches, as it is impossible to know to exact origins of any photo unless marked accordingly or with a watermark. If any photos are Copyright © then advise our office, and we will remove them immediately from our publications.

This entire publication is totally independent of each football league featured. All writers have their photos with the stories they write and they alone take full legal responsibility for any slanderous or defaming content. Stralia Sports.Com Pty Ltd its owners and editor will not be held legally responsible for any such legal claims. The responsibility lies with the writer concerned.

Copyright © No part of this publication may be reproduced, copied, printed or stored in a retrieval system, without the "written permission" of the publisher. Opinions expressed in "The South Australian Footballer" "The South Australian Adelaide Footballer" and "The South Australian Country Footballer" "The South Australian Women's Footballer" are not necessarily those of Stralia Sports.Com Pty Ltd the staff, owners, director or publisher. We believe all information and material produced in these publications is accurate, but gives no warranty in relation thereto and disclaims all liability for claims against the staff, owner, editor, media manager, directors, of "Stralia Sports.Com Pty Ltd or it's employees, agents, or any other person, which may rise from any person acting on the material contained herein.

DO NOT OPEN OR READ THIS MAGAZINE OR USE THE WEBSITE AT www.safootballer.com.au UNLESS YOU HAVE THE CORRECT SOFTWARE AND APPROPRIATE PRECAUTIONS IN PLACE TO PREVENT ANY SOFTWARE OR HARDWARE DAMAGE TO ANY COMPUTER, TABLET, MOBILE PHONE OR ANY DEVICE, FROM ANY SOFTWARE DAMAGE DUE TO DESTRUCTIVE VIRUSES, DESTRUCTIVE WORMS OR SIMILAR.

Stralia Sports.Com Pty Ltd or its directors, owners, managers and writers, disclaim all responsibility and all liability without limitation for all expenses, losses, damages and costs that any person, or any company or business may incur, as a result of the material published in this publication, or on the website, or from any direct linking which occurs in the publication or on the website.